# The Small-World Phenomenon Complex Networks, Course 295A, Spring, 2008

Prof. Peter Dodds

Department of Mathematics & Statistics University of Vermont



History

An online

an online experiment

Previous theoretical work

modeĺ

References

Frame 1/47



An online experiment

Previous theoretical work

An improved model

References

Frame 2/47





#### How are social networks structured?

- How do we define connections?
- How do we measure connections?
- (remote sensing, self-reporting)

### What about the dynamics of social networks?

- How do social networks evolve?
- How do social movements begin?
- How does collective problem solving work?
- How is information transmitted through social networks?

History

An online experiment

Previous theoretical work

An improved model

References

Frame 3/47



### A small slice of the pie:

- Q. Can people pass messages between distant individuals using only their existing social connections?
- A. Apparently yes...

#### Handles:

- The Small World Phenomenon
- or "Six Degrees of Separation."

History

An online experiment

Previous theoretical work

An improved model

References





An improved model

References

### Stanley Milgram et al., late 1960's:

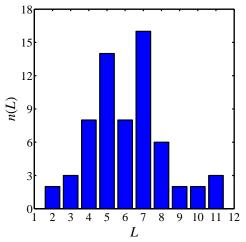
- Target person worked in Boston as a stockbroker.
- 296 senders from Boston and Omaha.
- 20% of senders reached target.
- ▶ average chain length  $\simeq$  6.5.

Frame 5/47



### The problem

### Lengths of successful chains:



From Travers and Milgram (1969) in Sociometry: [4] "An Experimental Study of the Small World Problem." History

An online experiment

Previous theoretical work

An improved model

References

Frame 6/47



Previous theoretical work

model

References

#### Two features characterize a social 'Small World':

- Short paths exist and
- 2. People are good at finding them.

Frame 7/47



### Milgram's small world experiment with e-mail [2]



History

An online experiment

Previous theoretical work

An improved model

References

Frame 8/47





Previous theoretical work

An improved model

References

- 60,000+ participants in 166 countries
- 18 targets in 13 countries including
  - a professor at an Ivy League university,
  - an archival inspector in Estonia,
  - a technology consultant in India,
  - a policeman in Australia, and
  - a veterinarian in the Norwegian army.
- ▶ 24,000+ chains

Frame 9/47



An online experiment

Previous theoretical work

An improved model

References

- Milgram's participation rate was roughly 75%
- ► Email version: Approximately 37% participation rate.
- Probability of a chain of length 10 getting through:

$$.37^{10} \simeq 5 \times 10^{-5}$$

ightharpoonup  $\Rightarrow$  384 completed chains (1.6% of all chains).

Frame 10/47



Previous theoretical work

An improved model

References

- Motivation/Incentives/Perception matter.
- If target seems reachable
   participation more likely.
- ► Small changes in attrition rates⇒ large changes in completion rates
- e.g., \ 15% in attrition rate⇒ / 800% in completion rate

Frame 11/47



### Successful chains disproportionately used

- weak ties (Granovetter)
- professional ties (34% vs. 13%)
- ties originating at work/college
- target's work (65% vs. 40%)

### ... and disproportionately avoided

- hubs (8% vs. 1%) (+ no evidence of funnels)
- family/friendship ties (60% vs. 83%)

### Geography → Work

History

An online experiment

Previous theoretical work

An improved model

References

Frame 12/47



An online experiment

Previous theoretical work

model

References

Senders of successful messages showed little absolute dependency on

- age, gender
- country of residence
- income
- religion
- relationship to recipient

Range of completion rates for subpopulations:

30% to 40%

Frame 13/47



An online experiment

Previous theoretical work

An improved model

References

Nevertheless, some weak discrepencies do exist...

### An above average connector:

Norwegian, secular male, aged 30-39, earning over \$100K, with graduate level education working in mass media or science, who uses relatively weak ties to people they met in college or at work.

### A below average connector:

Italian, Islamic or Christian female earning less than \$2K, with elementary school education and retired, who uses strong ties to family members.

Frame 14/47



An online experiment

Previous theoretical work

An improved model

References

### Mildly bad for continuing chain:

choosing recipients because "they have lots of friends" or because they will "likely continue the chain."

### Why:

- Specificity important
- Successful links used relevant information.
   (e.g. connecting to someone who shares same profession as target.)

Frame 15/47



An online experiment

Previous theoretical work

An improved model

References

#### Basic results:

- $ightharpoonup \langle L \rangle = 4.05$  for all completed chains
- ▶ L<sub>\*</sub> = Estimated 'true' median chain length (zero attrition)
- ▶ Intra-country chains:  $L_* = 5$
- ▶ Inter-country chains: L<sub>\*</sub> = 7
- ▶ All chains:  $L_* = 7$
- ▶ Milgram:  $L_* \simeq 9$

Frame 16/47



An online experiment

Previous theoretical work

model

References

Connected random networks have short average path lengths:

$$\langle \textit{d}_{\textit{AB}} \rangle \sim \log(\textit{N})$$

N =population size,

 $d_{AB}$  = distance between nodes A and B.

But: social networks aren't random...

Frame 17/47



### Previous work—short paths

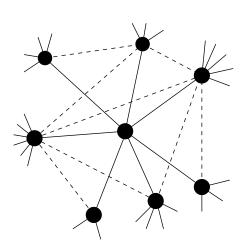


An online experiment

Previous theoretical work

model

References



Need "clustering" (your friends are likely to know each other):

Frame 18/47



## Non-randomness gives clustering

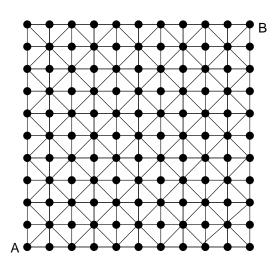




Previous theoretical work

An improved model

Reference



 $d_{AB} = 10 \rightarrow$  too many long paths.

Frame 19/47



## Randomness + regularity



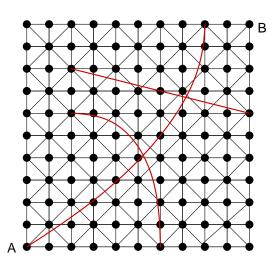


An online experiment

Previous theoretical work

model

Reference



Now have  $d_{AB} = 3$ 

 $\langle d \rangle$  decreases overall

Frame 20/47



Introduced by Watts and Strogatz (Nature, 1998) [5] "Collective dynamics of 'small-world' networks."

### Small-world networks were found everywhere:

- neural network of C. elegans,
- semantic networks of languages,
- actor collaboration graph,
- food webs,
- social networks of comic book characters,...

### Very weak requirements:

local regularity + random short cuts

History

An online experiment

Previous theoretical work

An improved

References

Frame 21/47



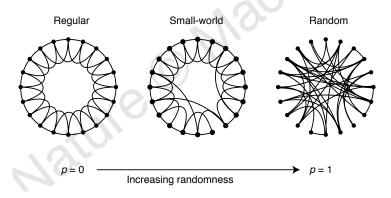


An online experiment

Previous theoretical work

An improved

Reference



Frame 22/47



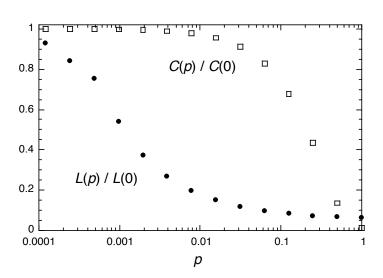


An online experiment

Previous theoretical work

An improved model

Reference:



Frame 23/47



An online experiment

Previous theoretical work

model

References

But are these short cuts findable?

No.

Nodes cannot find each other quickly with any local search method.

Frame 24/47



An online experiment

Previous theoretical work

An improve

References

- What can a local search method reasonably use?
- How to find things without a map?
- Need some measure of distance between friends and the target.

### Some possible knowledge:

- Target's identity
- Friends' popularity
- ► Friends' identities
- Where message has been

Frame 25/47



An online experiment

Previous theoretical work

An improved model

References

# Allowed to vary:

local search algorithm and

Jon Kleinberg (Nature, 2000) [3]

"Navigation in a small world."

2. network structure.

Frame 26/47



### Kleinberg's Network:

- Start with regular d-dimensional cubic lattice.
- 2. Add local links so nodes know all nodes within a distance *q*.
- 3. Add *m* short cuts per node.
- 4. Connect *i* to *j* with probability

$$p_{ij} \propto d_{ij}^{-\alpha}$$
.

- $\sim \alpha = 0$ : random connections.
- $ightharpoonup \alpha$  large: reinforce local connections.
- $\sim \alpha = d$ : same number of connections at all scales.

History

An online experiment

Previous theoretical work

An improved

References

Frame 27/47



An online experiment

Previous theoretical work

An improved model

References

### Theoretical optimal search:

- "Greedy" algorithm.
- ▶ Same number of connections at all scales:  $\alpha = d$ .

Search time grows slowly with system size (like  $\log^2 N$ ).

But: social networks aren't lattices plus links.

Frame 28/47



An online experiment

Previous theoretical work

model

References

► If networks have hubs can also search well: Adamic et al. (2001)<sup>[1]</sup>

$$P(k_i) \propto k_i^{-\gamma}$$

where k = degree of node i (number of friends).

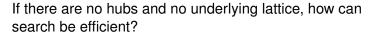
- Basic idea: get to hubs first (airline networks).
- But: hubs in social networks are limited.

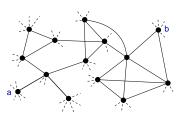
Frame 29/47



An improved model

References





Which friend of a is closest to the target b?

What does 'closest' mean?

What is 'social distance'?

Frame 30/47



#### Identity is formed from attributes such as:

- Geographic location
- ▶ Type of employment
- Religious beliefs
- Recreational activities.

Groups are formed by people with at least one similar attribute.

Attributes ⇔ Contexts ⇔ Interactions ⇔ Networks.

History

An online experiment

Previous theoretical work

An improved model

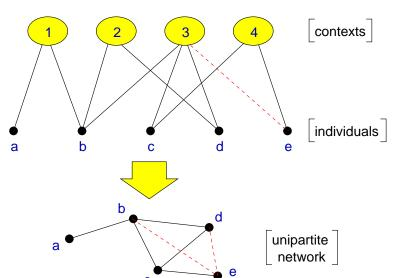
References

Frame 31/47



### Social distance—Bipartite affiliation networks

The Small-World Phenomenon



History

An online experiment

Previous theoretical work

An improved model

Reference

Frame 32/47



### Social distance—Context distance

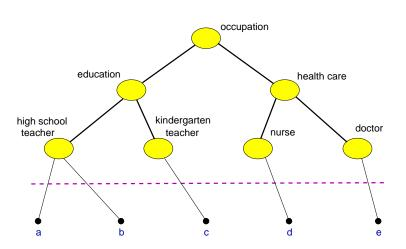


An online experiment

Previous theoretical work

An improved model

References



Frame 33/47

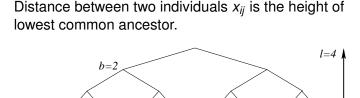


An online experiment

Previous theoretical work

An improved model

References



$$x_{ij} = 3$$
,  $x_{ik} = 1$ ,  $x_{iv} = 4$ .

Frame 34/47



Individuals are more likely to know each other the

Construct z connections for each node using

 $\alpha = 0$ : random connections.

closer they are within a hierarchy.

 $\triangleright \alpha$  large: local connections.

Frame 35/47

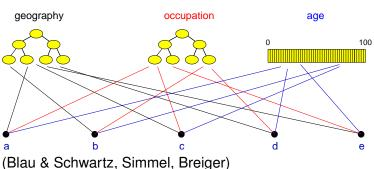


An online experiment

theoretical work

An improved model

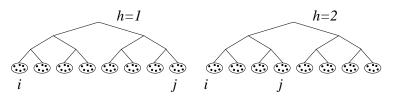
Reference

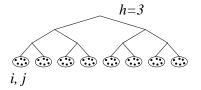


iei, breigei*)* 

Frame 36/47







$$\vec{v}_i = [1 \ 1 \ 1]^T, \ \vec{v}_j = [8 \ 4 \ 1]^T$$
  
 $x_{ij}^1 = 4, \ x_{ij}^2 = 3, \ x_{ij}^3 = 1.$ 

Social distance:

$$y_{ij} = \min_h x_{ij}^h$$
.

History

An online experiment

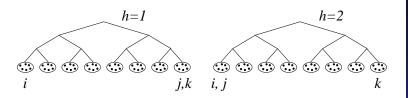
Previous theoretical work

An improved model

References

Frame 37/47





$$y_{ik} = 4 > y_{ij} + y_{jk} = 1 + 1 = 2.$$

An online experiment

Previous theoretical work

An improved model

References

Frame 38/47



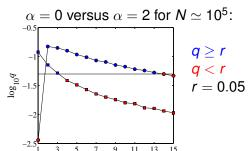
An improved model

References

- Individuals know the identity vectors of
  - themselves,
  - their friends, and
  - 3. the target.
- Individuals can estimate the social distance between their friends and the target.
- Use a greedy algorithm + allow searches to fail randomly.

Frame 39/47





q = probability an arbitrary message chain reaches a target.

Н

- A few dimensions help.
- Searchability decreases as population increases.
- Precise form of hierarchy largely doesn't matter.

History

An online experiment

Previous theoretical work

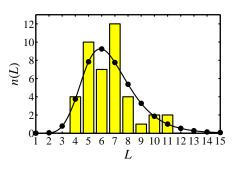
An improved model

References

Frame 40/47



### Milgram's Nebraska-Boston data:



### Model parameters:

- $N = 10^8$
- ightharpoonup z = 300, g = 100,
- ▶ b = 10,
- ▶  $\alpha = 1, H = 2;$
- $ightharpoonup \langle L_{
  m model} \rangle \simeq 6.7$
- $ightharpoonup L_{\rm data} \simeq 6.5$

History

An online experiment

Previous theoretical work

An improved model

References





An improved model

References

### Adamic and Adar (2003)

- For HP Labs, found probability of connection as function of organization distance well fit by exponential distribution.
- ▶ Probability of connection as function of real distance  $\propto 1/r$ .

Frame 42/47



Previous theoretical work

An improved model

References

- Tags create identities for objects
- Website tagging: http://www.del.icio.us
- ► (e.g., Wikipedia)
- Photo tagging: http://www.flickr.com
- Dynamic creation of metadata plus links between information objects.
- Folksonomy: collaborative creation of metadata

Frame 43/47



An online experiment

Previous theoretical work

An improved model

References

### Recommender systems:

- Amazon uses people's actions to build effective connections between books.
- Conflict between 'expert judgments' and tagging of the hoi polloi.

Frame 44/47



An improved model

References

- Bare networks are typically unsearchable.
- Paths are findable if nodes understand how network is formed.
- Importance of identity (interaction contexts).
- Improved social network models.
- Construction of peer-to-peer networks.
- Construction of searchable information databases.

Frame 45/47



### References I



L. Adamic, R. Lukose, A. Puniyani, and B. Huberman.

Search in power-law networks.

Phys. Rev. E, 64:046135, 2001. pdf (⊞)

F A

P. S. Dodds, R. Muhamad, and D. J. Watts. An experimental study of search in global social networks.

Science, 301:827–829, 2003. pdf (⊞)

J. Kleinberg.

Navigation in a small world.

*Nature*, 406:845, 2000. <u>pdf</u> (⊞)



J. Travers and S. Milgram.

An experimental study of the small world problem.

Sociometry, 32:425–443, 1969. pdf (⊞)

History

An online experiment

Previous theoretical work

An improved model

References

Frame 46/47



An online

Previous

model

References



D. J. Watts and S. J. Strogatz. Collective dynamics of 'small-world' networks. Nature, 393:440–442, 1998. pdf (⊞)

Frame 47/47

