### Linguistic Pollyanna Principle: The positivity bias of language

Last updated: 2023/08/22, 11:48:21 EDT

Principles of Complex Systems, Vols. 1, 2, & 3D CSYS/MATH 6701, 6713, & a pretend number, 2023-2024 | @pocsvox

### Prof. Peter Sheridan Dodds | @peterdodds

Computational Story Lab | Vermont Complex Systems Center Santa Fe Institute University of Vermont

00 Licensed under the Creative Commons Attribution-NonCommercial-ShareAlike 3.0 License

# Outline Pollyanna Principle English is happy 10 languages

#### Extras

Corpora Text parsing Corpus generation

### References

"Human language reveals a universal positivity bias" Dodds et al., Proc. Natl. Acad. Sci., 112, 2389-2394, 2015.[2]

#### Who are we?

The PoCSverse

English is happy

10 languages

Pollyanna

Principle 1 of 54

Pollvanna

Principle

Extras

Corpora Text parsing Corpus generatio

References

The PoCSverse

English is happy

10 language

References

The PoCSverse

Pollyanna

Principle

Pollyanna Principle

10 languages

Extras

Corpora Text parsing

References

3 of 54

Pollyanna

Principle 2 of 54

Pollyanna

Principle

Extras

Stories we tell about how we should/could/must behave vary enormously. Jainism to Rand's Objectivism.

### **Basic observations:**

Language is our great social technology. And we convey stories through language.


### Basic question:

What's the distribution of emotional content of the atoms of language?

### Data we've generated:

- lish plus nine other languages.
- Key: incorporate word usage frequency (= size).

### English's scale-invariant, positive bias: <sup>[8]</sup>



- Social organism story manifested in language. 🚳 Pollyanna Hypothesis:
  - English is happy 10 language Extras Interactions are predominantly References

Pollyanna

Principle

Pollyanna

The PoCSverse

English is happy

10 languages

Extras

Corpora Text parsing

Corpus generati

References

Pollyanna

Principle

Pollyanna Principle

6 of 54

Principle

The PoCSverse

English is happy

10 languages

Corpus generat

References

Pollyanna

Principle

Pollvanna

Principle

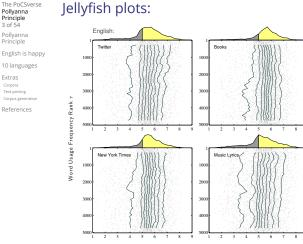
Extras

4 of 54

Positive anchor of concepts: Unhappy but not unsad.

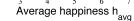
positive

- Many ways for things to go wrong: "All happy families are alike; each unhappy family is unhappy in its own way."
- 🗞 Guns, Germs, and Steel [1] invokes the Anna Karenina Principle 🕑
- But: must account for frequency of word usage ...





#### English: New York Times 50 Bank 1000 Suender 2000 Usage 3000 3500 Word 4000 4500 5000 2 c 8 4 5





The PoCSverse


Pollyanna

Principle

Pollvanna

Principle

7 of 54



### Good buzz according to Altmetric ... (report is no longer findable):

### As of May 7, 2015:


- 🙈 Altmetric Score: 772.
- Ranked 3rd out of 933 articles published in PNAS surrounding 12 weeks.
- 🗞 Ranked 24nd out of 34,050 articles in PNAS all time. (Mean score 13.5.)
- Ranked 60th out of all 109,841 tracked articles published in surrounding 12 weeks.
- Ranked 459th out of 3,724,005 tracked articles all time.

This doesn't mean it's a good article ... but it is.

The PoCSverse Pollyanna Principle 9 of 54 Pollyanna Principle English is happy 10 languages

Extras Corpora Text parsing

References



6

Åverage happiness havg

The PoCSverse

English is happy

10 languages

Pollyanna Principle

16 of 54

Pollvanna

Principle

Extras

Corpus ge

0

References

The PoCSverse

English is happy

10 languages

Extras

Corpora Text parsing

References

The PoCSverse

English is happy

10 languages

Extras

expert-constructed word lists such as LIWC <sup>[11]</sup>. We provide a complete

response in our paper's online appendices  $\ensuremath{^{[3]}}$  .

Corpora Text parsing

References

Pollyanna

Principle

18 of 54

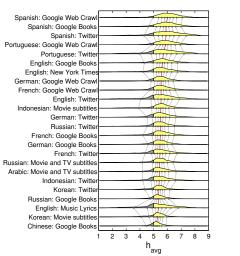
Pollyanna Principle

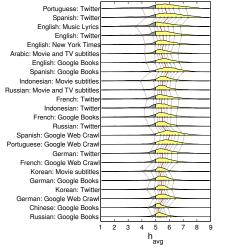
Corpus ge

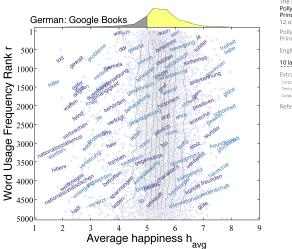
Pollyanna

Principle 17 of 54

Pollyanna Principle







1

#### LIWC function words are not neutral:

- $\ll$  "greatest" ( $h_{avg}$ =7.26),
- 🍪 "best" (h<sub>avg</sub>=7.26),
- 🍪 "unique" (h<sub>avg</sub>=6.98),
- 4 "negative" (h<sub>avg</sub>=2.42),
- 3 "worst" (h<sub>avg</sub>=2.10).

## Common scientific sense for text analysis:

Always look at the words.

#### The PoCSverse Pollyanna

Principle 19 of 54

Pollvanna

English is happy

10 languages

Corpus generatio

References

The PoCSverse

English is happy

10 languages

Pollyanna

Principle 20 of 54

Pollvanna

Principle

Extras

Corpus ge

Principle

Extras

### Nutshell:

- linguistic positivity bias holds for 10 major languages.
- Spread across 24 corpora: books, news, social media, movie titles, ...
- languages and evaluating groups spread around the world.
- Diverse in language origins.
- language appears to reflect social, cooperative tendency of people.
- Negative emotion is more variable—must be specific, Tolstoyfully.

We used the services of Appen Butler Hill (http://www.appen.com) for all word evaluations excluding English, for which we had earlier employed Mechanical Turk (https://www.mturk.com/<sup>[9]</sup>).

The PoCSverse

English is happy

10 languages

Pollyanna

Principle

Pollvanna

Principle

Extras

Corpora

Text parsing

References

Corpus generatio

22 of 54

Pollvanna Principle English is happ 10 languages Extras Corpora Text parsing Corpus ger Reference

The PoCSverse

English is happy

10 languages

Pollyanna

Pollyanna

Principle

Extras

Corpora Text parsing

References

Principle 27 of 54

The PoCSverse

Pollyanna

Principle

26 of 54

English instructions were translated to all other languages and given to participants along with survey questions, and an example of the English instruction page is below. Non-english language experiments were conducted through a custom interactive website built by Appen Butler Hill, and all participants were required to pass a stringent aural proficiency test in their own language.

More LIWC function words:									
High	$h_{\text{avg}}$	Neutral	$h_{\text{avg}}$	Low	$h_{\mathrm{avg}}$				
billion	7.56	been	5.04	wouldnt	3.86				
million	7.38	other	5.04	not	3.86				
couple	7.30	into	5.04	shouldn't	3.84				
millions	7.26	theyre	5.04	none	3.84				
greatest	7.26	it	5.02	haven't	3.82				
rest	7.18	some	5.02	wouldn't	3.78				
best	7.18	where	5.02	fewer	3.72				
equality	7.08	themselves	5.02	lacking	3.71				
unique	6.98	im	5.02	won't	3.70				
plenty	6.98	quarterly	5.02	wasnt	3.70				
truly	6.86	ive	5.02	dont	3.70				
hopefully	6.84	because	5.00	don't	3.70				
first	6.82	whereas	5.00	down	3.66				
plus	6.76	id	5.00	nobody	3.64				
well	6.68	til	5.00	doesn't	3.62				
greater	6.68	the	4.98	couldnt	3.58				
highly	6.60	to	4.98	without	3.54				
me	6.58	by	4.98	no	3.48				
done	6.54	or	4.98	cant	3.48				
extra	6.52	part	4.98	zero	3.44				
infinite	6.44	rather	4.98	against	3.40				
simply	6.42	its	4.96	never	3.34				
equally	6.40	when	4.96	cannot	3.32				
sixteen	6.39	perhaps	4.96	lack	3.16				

4.96

yall


of 4 94

Corpus:	# Words	Reference(s)
English: Twitter	5000	[?, 6]
English: Google Books Project	5000	[10]
English: The New York Times	5000	[12]
English: Music lyrics	5000	[5]
Portuguese: Google Web Crawl	7133	[?]
Portuguese: Twitter	7119	[?]
Spanish: Google Web Crawl	7189	[?]
Spanish: Twitter	6415	[?]
Spanish: Google Books Project	6379	[10]
French: Google Web Crawl	7056	[?]
French: Twitter	6569	[?]
French: Google Books Project Arabic: Movie and TV subtitles	6192 9999	[10] MITRE
Indonesian: Twitter Indonesian: Movie subtitles	7044 6726	[?] MITRE
Russian: Twitter	6575	[?]
Russian: Google Books Project	5980	[10]
Russian: Movie and TV subtitles	6186	[?]
German: Google Web Crawl	6902	[?]
German: Twitter	6459	[?]
German: Google Books Project	6097	[10]
Korean: Twitter Korean: Movie subtitles	6728 5389	[?] MITRE
Chinese: Google Books Project	10000	[10]

### The jellyfish knows:

we 6.38

soon 6 34



2.42

negative

worst 2 10

Scatterplot of have as a function of word usage frequency for the English Google Books word list generated by Garcia et al.. Uncontrolled subsampling of lower frequency words yields a lexicon that is not statistically representative of any natural language corpus. The lower curve provides a coarse estimate of cumulative lexicon coverage as a function of usage frequency f using Zipf's law  $f_r \sim f_1 r^{-1}$  inverted as  $r \sim f_1/f_r$ . The rapid drop off begins at around rank 5000, the involved lexicon size for Google Books in labMT <sup>[3, 6]</sup>. B. and Scatterplot of  $h_{\text{avg}}$  as a function of rank r for the 5000 words for Google Books contributing

to labMT, the basis of our jellyfish plots <sup>[3]</sup>. **C.** Same data as **B** plotted against f. Linear regression fits for the first two scatterplots are  $h_{\rm avg} \simeq 0.089 {\log_{10}} f + 4.85$  and

 $h_{\rm avg} \simeq -3.04 \times 10^{-5} r + 5.62$  (as reported in <sup>[3]</sup>). Note difference in signs, and the far weaker trend for the statistically appropriate regression against rank in B. Pearson correlation coefficients: +0.105, -0.042, and -0.043 with p-values 6.15×10<sup>-26</sup>, 3.03×10<sup>-3</sup> and 2.57×10<sup>-3</sup>. Spearman correlation coefficients: +0.201, -0.013, and -0.013 with p-values 6.37×10<sup>-92</sup>, 0.350, and 0.350.

Language	Participants' location(s)	# of participants	Average words scored
English	US, India	384	1302
German	Germany	196	2551
Indonesian	Indonesia	146	3425
Russian	Russia	125	4000
Arabic	Egypt	185	2703
French	France	179	2793
Spanish	Mexico	236	2119
Portuguese	Brazil	208	2404
Simplified Chinese	China	128	3906
Korean	Korea, US	109	4587

Number and main country/countries of location for participants evaluating the 10,000 common words for each of the 10 languages we studied. Also recorded is the average number of words evaluated by each participant (rounded to the nearest integer). We note that each word received 50 evaluations from distinct individuals. The English word list was evaluated via Mechanical Turk for our initial study <sup>[9]</sup>. The nine languages evaluated through Appen-Butler Hill yielded a higher participation rate likely due to better pay and the organization's quality of service.

#### Measuring the Happiness of Words Our overall aim is to assess how people feel about individual words. With this particula

Survey, we are focusing on the dual emotions of sadness and happiness. You are to rate 100 individual words on a 9 point unhappy-happy scale.

Please consider each word carefully. If we determine that your ratings are randomly or otherwise inappropriately selected, or that any questions are left unanswered, we may not approve your work. These words were chosen based on their common usage. As a result, a small portion of words may be offensive to some people, written in a different language, or nonsensical.

Before completing the word ratings, we ask that you answer a few short demographic questions. We expect the entire survey to require 10 minutes of your time. Thank you for participating!



#### Demographic Question

1. What is your gender? (Male/Female) 2. What is your age? (Free text)

Which of the following best describes your highest achieved education level? Some High School, High School Graduate, Some college, no degree, Associates

degree, Bachelors degree, Graduate degree (Masters, Doctorate, etc.)

4. What is the total income of your household?

5. Where are you from originally?

6. Where do you live currently?

7. Is \_\_\_\_\_\_your first language? (Yes/No) If it is not, please specify what your first language is.

8. Do you have any comments or suggestions? (Free text)

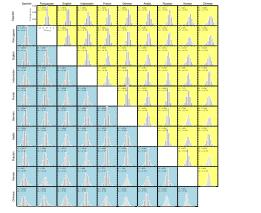
Of our 24 corpora, we received 17 already parsed by the source: the Google Books Project (6 corpora), the Google Web Crawl (8 corpora), and Movie and TV subtitles (3 corpora). For the other 7 corpora (Twitter, New York Times, and Music Lyrics), we extracted words by standard white space separation (more on Twitter below). We acknowledge the many complications with inflections and variable orthography. We have found merit in not collapsing related words, which would require a more sophisticated treatment going beyond the present paper's bounds. Moreover, we have observed that allowing, say, different conjugation of verbs to stand in our corpora is valuable as human evaluations of such have proved to be distinguishable (e.g., present versus past tense <sup>[6]</sup>).

References

Twitter was easily the most variable and unruly of our text sources and required additional treatment. We first checked if a string contains at least one valid utf8 letter, discarding if not. Next we filtered out strings containing invisible control characters, as these symbols can be problematic. We ignored all strings that start with < and end with > (generally html code). We ignored strings with a leading @ or &, or either preceded with standard punctuation (e.g., Twitter ID's), but kept hashtags. We also removed all strings starting with www. or http: or end in .com (all websites). We stripped the remaining strings of standard punctuation, and we replaced all double quotes (") by single quotes ('). Finally, we converted all Latin alphabet letters to lowercase.

i		Spanish	Portuguese	English	Indonesian	French	German	Arabic
	Spanish	1.00. 0.00	1.01. 0.03	1.06, -0.07	1.220.88	1.110.24	1.220.84	1.13, -0.22
	Portuguese	0.99, -0.03	1.00, 0.00	1.04, -0.03	1.22, -0.97	1.11, -0.33	1.21, -0.86	1.09, -0.08
	English	0.94, 0.06	0.96, 0.03	1.00, 0.00	1.13, -0.66	1.06, -0.23	1.16, -0.75	1.05, -0.10
	Indonesian	0.82, 0.72	0.82, 0.80	0.88, 0.58	1.00, 0.00	0.92, 0.48	0.99, 0.06	0.89, 0.71
	French	0.90, 0.22	0.90, 0.30	0.94, 0.22	1.09, -0.52	1.00, 0.00	1.08, -0.44	0.99, 0.12
	German	0.82, 0.69	0.83, 0.71	0.86, 0.65	1.01, -0.06	0.92, 0.41	1.00, 0.00	0.91, 0.61
	Arabic	0.88, 0.19	0.92, 0.08	0.95, 0.10	1.12, -0.80	1.01, -0.12	1.10, -0.68	1.00, 0.00
	Russian	0.76, 0.88	0.80, 0.75	0.83, 0.75	0.98, -0.04	0.89, 0.45	0.93, 0.24	0.89, 0.56
	Korean	0.62, 1.70	0.62, 1.81	0.66, 1.67	0.77, 1.17	0.73, 1.37	0.78, 1.12	0.71, 1.53
	Chinese	0.63, 1.46	0.63, 1.51	0.68, 1.43	0.75, 1.07	0.71, 1.26	0.76, 1.03	0.70, 1.41

Reduced Major Axis (RMA) regression fits for row language as a linear function of the column language:  $h_{avg}^{(row)}(w) = m h_{avg}^{(column)}(w) + c$  where w indicates a translation-stable word. Each entry in the table contains the coefficient pair m and c. We use RMA regression, also known as Standardized Major Axis linear regression, because of its accommodation of errors in both variables



The PoCSverse

Pollyanna

Principle

37 of 54

Pollvanna

Principle

Extras

English is happy

10 languages

Corpus generation

Reference

Histograms of the change in average happiness for translation-stable words between each language pair. The largest deviations correspond to strong changes in a word's perceived primary meaning (e.g., 'lying' and 'acostado'). The inset quantities are N, the number of translation-stable words, and  $\Delta$  is the average difference in translation-stable word happiness between the row language and column language.

Language: Corpus	$\rho_{\rm p}$	p-value	$\rho_s$	p-value	α	β
Spanish: Google Web Crawl	-0.114	3.38×10 <sup>-22</sup>	-0.090	$1.85 \times 10^{-14}$	-5.55×10 <sup>-5</sup>	6.10
Spanish: Google Books	-0.040	$1.51 \times 10^{-3}$	-0.016	$1.90 \times 10^{-1}$	-2.28×10 <sup>-5</sup>	5.90
Spanish: Twitter	-0.048	$1.14 \times 10^{-4}$	-0.032	1.10×10 <sup>-2</sup>	-3.10×10 <sup>-5</sup>	5.94
Portuguese: Google Web Crawl	-0.085	6.33×10 <sup>-13</sup>	-0.060	3.23×10 <sup>-7</sup>	-3.98×10 <sup>-5</sup>	5.96
Portuguese: Twitter	-0.041	$5.98 \times 10^{-4}$	-0.030	1.15×10 <sup>-2</sup>	-2.40×10 <sup>-5</sup>	5.73
English: Google Books	-0.042	3.03×10 <sup>-3</sup>	-0.013	$3.50 \times 10^{-1}$	-3.04×10 <sup>-5</sup>	5.62
English: New York Times	-0.056	6.93×10 <sup>-5</sup>	-0.044	1.99×10 <sup>-3</sup>	-4.17×10 <sup>-5</sup>	5.61
German: Google Web Crawl	-0.096	$1.11 \times 10^{-15}$	-0.082	6.75×10 <sup>-12</sup>	-3.67×10 <sup>-5</sup>	5.65
French: Google Web Crawl	-0.105	9.20×10 <sup>-19</sup>	-0.080	1.99×10 <sup>-11</sup>	-4.50×10 <sup>-5</sup>	5.68
English: Twitter	-0.097	$6.56 \times 10^{-12}$	-0.103	$2.37 \times 10^{-13}$	-7.78×10 <sup>-5</sup>	5.67
Indonesian: Movie subtitles	-0.039	1.48×10 <sup>-3</sup>	-0.063	2.45×10 <sup>-7</sup>	-2.04×10 <sup>-5</sup>	5.45
German: Twitter	-0.054	$1.47 \times 10^{-5}$	-0.036	4.02×10 <sup>-3</sup>	-2.51×10 <sup>-5</sup>	5.58
Russian: Twitter	-0.052	2.38×10 <sup>-5</sup>	-0.028	2.42×10 <sup>-2</sup>	-2.55×10 <sup>-5</sup>	5.52
French: Google Books	-0.043	6.80×10 <sup>-4</sup>	-0.030	$1.71 \times 10^{-2}$	-2.31×10 <sup>-5</sup>	5.49
German: Google Books	-0.003	8.12×10 <sup>-1</sup>	+0.014	2.74×10 <sup>-1</sup>	-1.38×10 <sup>-6</sup>	5.45
French: Twitter	-0.049	6.08×10 <sup>-5</sup>	-0.023	6.31×10 <sup>-2</sup>	-2.54×10 <sup>-5</sup>	5.54
Russian: Movie and TV subtitles	-0.029	2.36×10 <sup>-2</sup>	-0.033	9.17×10 <sup>-3</sup>	-1.57×10 <sup>-5</sup>	5.43
Arabic: Movie and TV subtitles	-0.045	7.10×10 <sup>-6</sup>	-0.029	4.19×10 <sup>-3</sup>	-1.66×10 <sup>-5</sup>	5.44
Indonesian: Twitter	-0.051	2.14×10 <sup>-5</sup>	-0.018	1.24×10 <sup>-1</sup>	-2.50×10 <sup>-5</sup>	5.46
Korean: Twitter	-0.032	8.29×10 <sup>-3</sup>	-0.016	$1.91 \times 10^{-1}$	-1.24×10 <sup>-5</sup>	5.38
Russian: Google Books	+0.030	$2.09 \times 10^{-2}$	+0.070	$5.08 \times 10^{-8}$	+1.20×10 <sup>-5</sup>	5.35
English: Music Lyrics	-0.073	2.53×10 <sup>-7</sup>	-0.081	1.05×10 <sup>-8</sup>	-6.12×10 <sup>-5</sup>	5.45
Korean: Movie subtitles	-0.187	$8.22 \times 10^{-44}$	-0.180	$2.01 \times 10^{-40}$	-9.66×10 <sup>-5</sup>	5.41
Chinese: Google Books	-0.067	$1.48 \times 10^{-11}$	-0.050	$5.01 \times 10^{-7}$	-1.72×10 <sup>-5</sup>	5.21

Pearson correlation coefficients and p-values, Spearman correlation coefficients and p-values, and linear fit coefficients, for average word happiness  $h_{\mathrm{avg}}$  as a function of word usage frequency rank r. We use the fit is  $h_{avg} = \alpha r + \beta$  for the most common 5000 words in each corpora, determining  $\alpha$  and  $\beta$  via ordinary least squares, and order languages by the median of their average word happiness scores (descending). We note that stemming of words may affect these estimates.

Language: Corpus	$\rho_{p}$	p-value	$\rho_s$	p-value	α	β
Portuguese: Twitter	+0.090	$2.55 \times 10^{-14}$	+0.095	$1.28 \times 10^{-15}$	1.19×10 <sup>-5</sup>	1.29
Spanish: Twitter	+0.097	$8.45 \times 10^{-15}$	+0.104	5.92×10 <sup>-17</sup>	$1.47 \times 10^{-5}$	1.26
English: Music Lyrics	+0.129	$4.87 \times 10^{-20}$	+0.134	1.63×10 <sup>-21</sup>	2.76×10 <sup>-5</sup>	1.33
English: Twitter	+0.007	6.26×10 <sup>-1</sup>	+0.012	$4.11 \times 10^{-1}$	$1.47 \times 10^{-6}$	1.35
English: New York Times	+0.050	$4.56 \times 10^{-4}$	+0.044	$1.91 \times 10^{-3}$	9.34×10 <sup>-6</sup>	1.32
Arabic: Movie and TV subtitles	+0.101	7.13×10 <sup>-24</sup>	+0.101	$3.41 \times 10^{-24}$	$9.41 \times 10^{-6}$	1.01
English: Google Books	+0.180	$1.68 \times 10^{-37}$	+0.176	4.96×10 <sup>-36</sup>	$3.36 \times 10^{-5}$	1.27
Spanish: Google Books	+0.066	1.23×10 <sup>-7</sup>	+0.062	6.53×10 <sup>-7</sup>	$9.17 \times 10^{-6}$	1.26
Indonesian: Movie subtitles	+0.026	$3.43 \times 10^{-2}$	+0.027	$2.81 \times 10^{-2}$	$2.87 \times 10^{-6}$	1.12
Russian: Movie and TV subtitles	+0.083	7.60×10 <sup>-11</sup>	+0.075	3.28×10 <sup>-9</sup>	$1.06 \times 10^{-5}$	0.89
French: Twitter	+0.072	4.77×10 <sup>-9</sup>	+0.076	8.94×10 <sup>-10</sup>	$1.07 \times 10^{-5}$	1.05
Indonesian: Twitter	+0.072	1.17×10 <sup>-9</sup>	+0.072	1.73×10 <sup>-9</sup>	8.16×10 <sup>-6</sup>	1.12
French: Google Books	+0.090	1.02×10 <sup>-12</sup>	+0.085	$1.67 \times 10^{-11}$	$1.25 \times 10^{-5}$	1.02
Russian: Twitter	+0.055	6.83×10 <sup>-6</sup>	+0.053	1.67×10 <sup>-5</sup>	7.39×10 <sup>-6</sup>	0.91
Spanish: Google Web Crawl	+0.119	$4.45 \times 10^{-24}$	+0.106	2.60×10 <sup>-19</sup>	$1.45 \times 10^{-5}$	1.23
Portuguese: Google Web Crawl	+0.093	4.06×10 <sup>-15</sup>	+0.083	2.91×10 <sup>-12</sup>	$1.07 \times 10^{-5}$	1.26
German: Twitter	+0.051	$4.45 \times 10^{-5}$	+0.050	5.15×10 <sup>-5</sup>	7.39×10 <sup>-6</sup>	1.15
French: Google Web Crawl	+0.104	2.12×10 <sup>-18</sup>	+0.088	9.64×10 <sup>-14</sup>	$1.27 \times 10^{-5}$	1.01
Korean: Movie subtitles	+0.171	$1.39 \times 10^{-36}$	+0.185	8.85×10 <sup>-43</sup>	$2.58 \times 10^{-5}$	0.88
German: Google Books	+0.157	6.06×10 <sup>-35</sup>	+0.162	4.96×10 <sup>-37</sup>	$2.17 \times 10^{-5}$	1.03
Korean: Twitter	+0.056	$4.07 \times 10^{-6}$	+0.062	4.25×10 <sup>-7</sup>	6.98×10 <sup>-6</sup>	0.93
German: Google Web Crawl	+0.099	$2.05 \times 10^{-16}$	+0.085	$1.18 \times 10^{-12}$	$1.20 \times 10^{-5}$	1.07
Chinese: Google Books	+0.099	$3.07 \times 10^{-23}$	+0.097	3.81×10 <sup>-22</sup>	8.70×10 <sup>-6</sup>	1.16
Russian: Google Books	+0.187	$5.15 \times 10^{-48}$	+0.177	$2.24 \times 10^{-43}$	$2.28 \times 10^{-5}$	0.81

Pearson correlation coefficients and p-values, Spearman correlation coefficients and p-values, and linear fit coefficients for standard deviation of word happiness h<sub>std</sub> as a function of word usage frequency rank r. We consider the fit is  $h_{
m std} = lpha r + eta$  for the most common 5000 words in each corporal determining  $\alpha$  and  $\beta$  via ordinary least squares, and order corpora according to their emotional variance (descending).

#### Tokenization example:

Term	count			
love	10			
LoVE	5		Term	count
love!	2	,	love	19
#love	3	$\rightarrow$	#love	3
.love	2		love87	1
@love	1			
love87	1			

The term '@love' is discarded, and all other terms map to either 'love' or 'love87'.

There is no single, principled way to merge corpora to create an ordered list of words for a given language. For example, it is impossible to weight the most commonly used words in the New York Times against those of Twitter. Nevertheless, we are obliged to choose some method for doing so to facilitate comparisons across languages and for the purposes of building adaptable linguistic instruments. For each language where we had more than one corpus, we created a single quasi-ranked word list by finding the smallest integer r such that the union of all words with rank  $\leq r$  in at least one corpus formed a set of at least 10,000 words.

	Spanish	Portuguese	English	Indonesian	French	German	Arabic	Russian
Spanish	1.00	0.85	0.83	0.77	0.81	0.77	0.75	0.74
Portuguese	0.85	1.00	0.83	0.77	0.78	0.77	0.77	0.81
English	0.83	0.83	1.00	0.82	0.80	0.78	0.78	0.81
Indonesian	0.77	0.77	0.82	1.00	0.72	0.72	0.76	0.77
French	0.81	0.78	0.80	0.72	1.00	0.80	0.67	0.79
German	0.77	0.77	0.78	0.72	0.80	1.00	0.69	0.76
Arabic	0.75	0.77	0.78	0.76	0.67	0.69	1.00	0.74
Russian	0.74	0.81	0.81	0.77	0.79	0.76	0.74	1.00
Korean	0.74	0.75	0.75	0.71	0.71	0.64	0.69	0.70
Chinese	0.68	0.66	0.70	0.71	0.64	0.62	0.68	0.66

Spearman correlation coefficients for translation-stable words. All p-values are  $< 10^{-82}$ .

The PoCSverse Pollyanna Principle 31 of 54

Pollvanna

The PoCSverse Pollyanna Principle 33 of 54 Pollyanna Principle

Principle English is happy 10 languages Extras Text parsing

The PoCSverse

Pollyanna

Principle

30 of 54

Principle

Extras

Text parsing

References

Pollvanna

English is happy

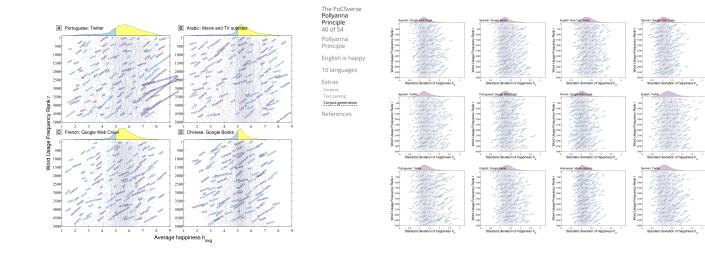
10 languages

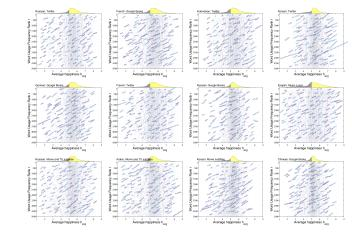
	Spanish	Portuguese	English	Indonesian	French	German	Arabic	Russian
Spanish	1.00	0.89	0.87	0.82	0.86	0.82	0.83	0.73
Portuguese	0.89	1.00	0.87	0.82	0.84	0.81	0.84	0.84
English	0.87	0.87	1.00	0.88	0.86	0.82	0.86	0.87
Indonesian	0.82	0.82	0.88	1.00	0.79	0.77	0.83	0.85
French	0.86	0.84	0.86	0.79	1.00	0.84	0.77	0.84
German	0.82	0.81	0.82	0.77	0.84	1.00	0.76	0.80
Arabic	0.83	0.84	0.86	0.83	0.77	0.76	1.00	0.83
Russian	0.73	0.84	0.87	0.85	0.84	0.80	0.83	1.00
Korean	0.79	0.79	0.82	0.79	0.79	0.73	0.79	0.80
Chinese	0.79	0.76	0.81	0.77	0.76	0.74	0.80	0.82

Pearson correlation coefficients for translation-stable words for all language pairs. All p-values are  $< 10^{-118}$ 

	Spanish	Portuguese	English	Indonesian	French	German	Ara
panish	1.00	0.89	0.87	0.82	0.86	0.82	0.8
panish Jguese					0.86 0.84	0.82 0.81	0. 0.
	1.00	0.89	0.87	0.82			

Pollyanna Principle										
English is happy										-
		Spanish	Portuguese	English	Indonesian	French	German	Arabic	Russian	Ĺ
10 languages	Spanish	1.00	0.85	0.83	0.77	0.81	0.77	0.75	0.74	ĩ
Extras	Portuguese	0.85	1.00	0.83	0.77	0.78	0.77	0.77	0.81	Ĺ
Corpora	English	0.83	0.83	1.00	0.82	0.80	0.78	0.78	0.81	Ĺ
Text parsing	Indonesian	0.77	0.77	0.82	1.00	0.72	0.72	0.76	0.77	Ĺ
Corpus generation	French	0.81	0.78	0.80	0.72	1.00	0.80	0.67	0.79	Ĺ
References	German	0.77	0.77	0.78	0.72	0.80	1.00	0.69	0.76	Ĺ
References	Arabic	0.75	0.77	0.78	0.76	0.67	0.69	1.00	0.74	Ĺ
	Russian	0.74	0.81	0.81	0.77	0.79	0.76	0.74	1.00	Ĺ
	Korean	0.74	0.75	0.75	0.71	0.71	0.64	0.69	0.70	Ĺ





where do not not out in the second se		Prove Table	Part Original Part O	Worl Usage Fragmany Bark	errori Ocos Michael
· · · 글베그는 것입시지? ( 그것) · 글쎄 · · · · · · · · · · · · · · · · ·		Page Mar Land The Control of Con	3000 03 1 15 2 25 3	Worldunge Freeworld Rule / Worldunge Freeworld Rule / Bar State State State State State State State State State State State State Stat	Bandard diskution of Physician B p.
		Property Target	000 000 000 000 000 000 000 000 000 00	Mod Utage Frequency Taux -	Branch Page 1

Provide the second seco	We could use of the second sec	Post Jardin de la constant el regerente la con
Provide lines of the second se	A series tage of the series of	Processor defenses of the second seco
Propried where ref 12 and 10 a	Propried test (sec) (sec	Prove tuber PD (units) Prove

Re	fer	en	ces	
		· · · ·		

- J. M. Diamond. <u>Guns, Germs, and Steel.</u> W. W. Norton & Company, 1997.
- [2] P. S. Dodds, E. M. Clark, S. Desu, M. R. Frank, A. J. Reagan, J. R. Williams, L. Mitchell, K. D. Harris, I. M. Kloumann, J. P. Bagrow, K. Megerdoomian, M. T. McMahon, B. F. Tivnan, and C. M. Danforth. Human language reveals a universal positivity bias.

Proc. Natl. Acad. Sci., 112(8):2389–2394, 2015. Available online at http://www.pnas.org/content/112/8/2389. pdf

### References II

[3] P. S. Dodds, E. M. Clark, S. Desu, M. R. Frank, A. J. Reagan, J. R. Williams, L. Mitchell, K. D. Harris, I. M. Kloumann, J. P. Bagrow, K. Megerdoomian, M. T. McMahon, B. F. Tivnan, and C. M. Danforth. Human language reveals a universal positivity bias.

Proc. Natl. Acad. Sci., 112(8):2389–2394, 2015. Available online at

http://www.pnas.org/content/112/8/2389; online appendices:

http://compstorylab.org/share/papers/dodds2014a/.

### References III

The PoCSverse

English is happy

10 languages

Pollyanna

Principle

49 of 54

Pollvanna

Principle

Extras

Corpora Text parsing

Corpus generati

References

The PoCSverse

English is happy

10 languages

Pollyanna

Principle 50 of 54

Pollyanna Principle

Extras

Corpora Text parsing

Corpus genera

References

[4] P. S. Dodds, E. M. Clark, S. Desu, M. R. Frank, A. J. Reagan, J. R. Williams, L. Mitchell, K. D. Harris, I. M. Kloumann, J. P. Bagrow, K. Megerdoomian, M. T. McMahon, B. F. Tivnan, and C. M. Danforth. Reply to garcia et al.: Common mistakes in measuring frequency dependent word characteristics.

Proc. Natl. Acad. Sci., 2015. Available online at http://www.pnas.org/content/ early/2015/05/20/1505647112. pdf

[5] P. S. Dodds and C. M. Danforth. Measuring the happiness of large-scale written expression: songs, blogs, and presidents. Journal of Happiness Studies, 2009. doi:10.1007/s10902-009-9150-9. pdf<sup>C</sup>

### References IV

- P. S. Dodds, K. D. Harris, I. M. Kloumann, C. A. Bliss, and C. M. Danforth.
   Temporal patterns of happiness and information in a global social network: Hedonometrics and Twitter.
   PLOS ONE, 6:e26752, 2011. pdf C<sup>\*</sup>
- [7] D. Garcia, A. Garas, and F. Schweitzer. Language-dependent relationship between word happiness and frequency.
   Proc. Natl. Acad. Sci., 2015. doi: 10.1073/pnas.1502909112. pdf
- I. M. Kloumann, C. M. Danforth, K. D. Harris, C. A. Bliss, and P. S. Dodds.
   Positivity of the English language.
   PLoS ONE, 7:e29484, 2012. pdf C

### References V

The PoCSverse

English is happy

10 languages

Text parsing

References

The PoCSverse

English is happy

10 languages

Pollyanna

Principle 52 of 54

Pollyanna

Principle

Extras

Corpora Text parsing

References

Corpus gen

Corpus generati

Extras

Pollyanna Principle

Pollyanna Principle

- [9] I. M. Kloumann, C. M. Danforth, K. D. Harris, C. A. Bliss, and P. S. Dodds.
   Positivity of the English language.
   PLoS ONE, 7:e29484, 2012. pdf C
- [10] J.-B. Michel, Y. K. Shen, A. P. Aiden, A. Veres, M. K. Gray, The Google Books Team, J. P. Pickett, D. Hoiberg, D. Clancy, P. Norvig, J. Orwant, S. Pinker, M. A. Nowak, and E. A. Lieberman. Quantitative analysis of culture using millions of digitized books.
  Science Magazine, 331:176–182, 2011. pdf
- [11] J. W. Pennebaker, R. J. Booth, and M. E. Francis. Linguistic Inquiry and Word Count: LIWC 2007. at http://bit.ly/S1Dk2L, accessed May 15, 2014., 2007.

### References VI

# [12] E. Sandhaus. The New York Times Annotated Corpus. Linguistic Data Consortium, Philadelphia, 2008. Available online at: https://doi.org/10.35111/77ba-9x74.

The PoCSverse Pollyanna Principle 54 of 54 Pollyanna Principle English is happy 10 languages Extras Corpora Text parsing Corpus generation References

53 of 54 Pollyanna Principle English is happy 10 languages Extras Corpora Text parsing Corpus generation References

The PoCSverse

Pollyanna

Principle