# **Fundamentals**

Last updated: 2023/08/28, 21:44:29 EDT

Principles of Complex Systems, Vols. 1, 2, & 3D CSYS/MATH 6701, 6713, & a pretend number, 2023-2024 | @pocsvox

### Prof. Peter Sheridan Dodds | @peterdodds

Computational Story Lab | Vermont Complex Systems Center Santa Fe Institute | University of Vermont

@09

Licensed under the Creative Commons Attribution-NonCommercial-ShareAlike 3.0 License

### The PoCSverse No really, that's a lot of data Fundamentals 1 of 82

Data

Measurement

Self-Organization

Emergence

Modeling

Statistical

Mechanics

The PoCSverse

Fundamentals

Measurement

Self-Organization

Emergence

Modeling

Statistical

Mechanics Nutshell

References

The PoCSverse

Fundamentals

Measurement

Self-Organization

Emergence

Modeling

Statistical

Mechanics

Nutshell

6 of 82

Data


2 of 82 Data

Nutshell

Unit	Size	What it means
Bit (b)	1 or 0	Short for "binary digit", after the binary code (1 or 0) computers use to store and process data
Byte (B)	8 bits	Enough information to create an English letter or number in computer code. It is the basic unit of computing
Kilobyte (KB)	1,000, or 2 <sup>10</sup> , bytes	From "thousand" in Greek. One page of typed text is 2KB
Megabyte (MB)	1,000KB; 2 <sup>20</sup> bytes	From "large" in Greek. The complete works of Shakespeare total 5M A typical pop song is about 4MB
Gigabyte (GB)	1,000MB; 2 <sup>30</sup> bytes	From "giant" in Greek. A two-hour film can be compressed into 1-20
Terabyte (TB)	1,000GB; 2 <sup>40</sup> bytes	From "monster" in Greek. All the catalogued books in America's Library of Congress total 15TB
Petabyte (PB)	1,000TB; 2 <sup>50</sup> bytes	All letters delivered by America's postal service this year will amoun to around 5PB. Google processes around 1PB every hour
Exabyte (EB)	1,000PB; 2 <sup>60</sup> bytes	Equivalent to 10 billion copies of The Economist
Zettabyte (ZB)	1,000EB; 2 <sup>70</sup> bytes	The total amount of information in existence this year is forecast to be around 1.2ZB
Yottabyte (YB)	1,000ZB; 2 <sup>80</sup> bytes	Currently too big to imagine

# **Big Data—Culturomics:**

"Quantitative analysis of culture using millions of digitized books" by Michel et al., Science, 2011<sup>[10]</sup>



like the second ngram viewer

### Barney Rubble:



"Characterizing the Google Books corpus: Strong limits to inferences of socio-cultural and linguistic evolution" Pechenick, Danforth, and Dodds, PLoS ONE, 10, e0137041, 2015. [11]

# Overboard

### lnternet-scale data sets can be overly exciting.

### Witness:

- The End of Theory: The Data Deluge Makes the Scientific Theory Obsolete (Anderson, Wired)
- 🗞 "The Unreasonable Effectiveness of Data," Halevy et al.<sup>[7]</sup>.
- line c.f. Wigner's "The Unreasonable Effectiveness of Mathematics in the Natural Sciences" [20]

### But:

- For scientists, description is only part of the battle.
- 🙈 We still need to understand.

# Basic Science $\simeq$ Describe + Explain:

### Lord Kelvin (possibly):


# 🚓 "To measure is to know."

🚳 "lf you cannot measure it, you cannot improve it."

### Bonus:

- 🚓 "X-rays will prove to be a hoax."
- 🚳 "There is nothing new to be discovered in physics now, All that remains is more and more precise measurement."
- 🚳 "Beards will always be cool."

The PoCSverse Fundamentals 8 of 82		The PoCSverse Fundamentals 11 of 82	
Data	A brief history of measuring time:		
Measurement		Measurement	
Emergence	🗞 Megaliths for Big Time	Emergence	
Self-Organization	🗞 Sundials, 1500 BC, Egypt (solid for over 2000 years)	Self-Organization	
Modeling	🗞 Escapements (200s), Hourglasses (1300s?),	Modeling	
Statistical Mechanics	Pendulum clocks (Galileo, 1500s)	Statistical Mechanics	
Nutshell	🚳 Chronometers, 1700s:		
References	100 100 100 100 100 100 100 100 100 100	References	
	Longitude: The True Story of a Lone Genius Who Solved the Greatest Scientific Problem of His Time" <b>3</b> C by Dava Sobel (2007). <sup>[17]</sup>		
	Billionths of a second accuracy: Atomic clocks (Lord Kelvin, 1879)		



The PoCSverse Fundamentals 12 of 82 Data Measuremen Emergence Self-Organization Modeling Statistical Mechanics Nutshell

Reference

The PoCSverse

Fundamentals 10 of 82

Measurement

Self-Organizatior

Emergence

Modeling

Statistical

Mechanic

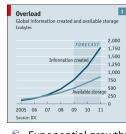
Nutshell

References

Data

Data, Data, Everywhere-the Economist, Feb 25,

# **Big Data Science:**



Outline

Measurement

Self-Organization

Statistical Mechanics

Emergence

Modeling

Nutshell

2010

References

Data

Exponential growth:  $\sim$  60% per year.

- 🚳 2013: year traffic on Internet estimate to reach 2/3 Zettabytes  $(1ZB = 10^{3}EB = 10^{6}PB =$ 10<sup>9</sup>TB)
- References 🗞 Large Hadron Collider: 40 TB/second.
- 2016—Large Synoptic Survey Telescope: 140 TB every 5 days.
- 🗞 Facebook: ~ 250 billion photos (mid 2013)
- 🗞 Twitter: ~ 500 billion tweets (mid 2013)

### The PoCSverse Fundamentals 9 of 82 Data Measuremen Emergence Self-Organizatio Modeling Statistical



# Measuring temperature was thought impossible:

The PoCSverse

Fundamentals 13 of 82

Measurement

Self-Organization

Emergence

Modeling

Statistical

Mechanics

The PoCSverse

Fundamentals

Measurement

Self-Organization

Emergence

Modeling

Statistical

Mechanics

References

The PoCSverse

Fundamentals

Measurement

Self-Organization

Emergence

Modeling

Statistical Mechanics

Nutshell

References

15 of 82

Data

Nutshell

14 of 82

Data

Nutshell

Data

The properties measured by our instruments usually begin as subjective judgments. Temperature is a good example. People were aware of variations in temperature long before there were any objective measurements of temperature. Judgments of temperature are imperfectly correlated among different persons, or even the same person at different times, depending on the humidity, the person's activity level and age, surrounding air currents, and so on. The idea that anything as subtle and complex as all the manifestations of changes in temperature could be measured and quantified on a single numerical scale was scoffed at as impossible, even by the leading philosophers of the sixteenth century. The first thermometer invented by Galileo in 1592 did not go far in dispelling the

notion that temperature was inherently unmeasurable, because the earliest thermometers, for about their first hundred years, were so imperfect as to make it possible for those who wished to do so to argue that no one could ever succeed in measuring temperature. Temperature was then confounded with all the subtleties of subjective judgment, which easily seem incompatible with a single numerical scale of measurement. How could the height of a column of mercury in a glass tube possibly reflect the rich varieties of temperature-damp cold, dank cold, frosty cold, crisp cold, humid heat, searing heat, scalding heat, dry heat, feverish heat, prickly heat, and so on?

From "Bias in Mental Testing", Arthur Jensen, 1980<sup>[9]</sup> per @SilverVVulpes C: Also: Inventing Temperature, Hasok Chang, 2004<sup>[3]</sup>

### Measuring temperature was thought impossible:

The early thermometers were inconsistent, both with themselves and with each other. Because they consisted of open-ended glass tubes, they were sensitive to changes in barometric pressure as well as to temperature. And there were problems of calibration, such as where to locate the zero point and how to divide the column of mercury into units. It was believed, incorrectly, that all caves had the same temperature, so thermometers were calibrated in caves. The freezing and boiling points of water were also used in calibration, but, as these vary with impurities in the water and the barometric pressure, the calibration of different thermometers at different times and places resulted in thermometers that failed to correlate perfectly with one another in any given instance. They lacked reliability, as we now would say.

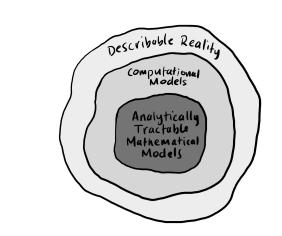
All the while, no one knew what temperature is in a theoretical or scientific sense. There was no theory of thermodynamics that could explain temperature phenomena and provide a complete scientific rationale for the construction and calibration of thermometers. Yet quite adequate and accurate thermometers, hardly differing from those we use today, were eventually developed by the middle of the eighteenth century. Thus the objective measurement of temperature considerably preceded the development of an adequate theory of temperature and heat, and necessarily so, as the science of thermodynamics could not possibly have developed without first having been able to quantify or measure the temperatures of liquids, gasses, and other substances independently of

From "Bias in Mental Testing", Arthur Jensen, 1980<sup>[9]</sup> per @SilverVVulpes C: Also: Inventing Temperature, Hasok Chang, 2004<sup>[3]</sup>

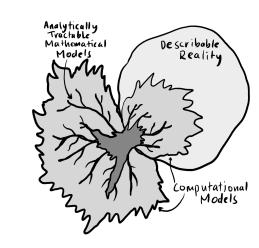


THIS COMIC MADE POSSIBLE THANKS TO ADAM LINGELBACH

MRLOVENSTEIN.COM



The PoCSverse Fundamentals 17 of 82 Data Measurement Emergence Self-Organization Modeling Statistical Mechanics Nutshell Reference



The PoCSverse Fundamentals 20 of 82 Data Measurement Emergence Self-Organization Modeling Statistical Mechanics Nutshell References

The PoCSverse Fundamentals 18 of 82 Data Measurement Emergence Self-Organization Modeling Statistical Mechanics Nutshell References

The PoCSverse

Fundamentals

19 of 82

Emergence

Modeling

Statistical

Mechanics

References

Nutshell

Data

### Limits of testability and happiness in Science:

From A Fight for the soul of Science I in Quanta Magazine (2016/02):

The Ends of Evidence Humans can probe the universe over a vast range of scales (white area), but many modern physics theories involve scales outside of this range (grey). Size of Size of Size of Othe Strinas? 82 10-20 1013 1010 104 100 þ ۲ LHC Telescope


The PoCSverse Fundamentals 24 of 82 Data Measurement Emergence Self-Organization Modeling Statistical Mechanics Nutshell

References



### The Newness of being a Scientist (1833 on): Fundamentals Google books Ngram Viewer





Modeling Statistical Mechanics Nutshell References

The PoCSverse

25 of 82

### 🗞 Etymology here 🖉.

\delta "Scientists are the people who ask a question about a phenomenon and proceed to systematically go about answering the question themselves. They are by nature curious, creative and well organized."

1010 1020 1030 1940 1950

Describuble Realing computational Models Analytically Tractuble Mathematical Model(

Describuble Reali

Analytically Tractuble

Mathematical

Models

computational

Models

Please do not measure complex systems with one number:



Emergence Self-Organization Modeling Statistical Mechanics Nutshell

The PoCSverse

Fundamentals

Measurement

Self-Organization

Emergence

Modeling

Statistical

Mechanics

References

The PoCSverse

Fundamentals

Measurement

Self-Organization

Emergence

Modeling

Statistical

Mechanics

References

Nutshell

28 of 82

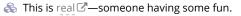
Data

Nutshell

27 of 82

Data

The PoCSverse



- 🚯 Obtained from this tweet. 🗹
- Sadness for Buckingham (if Buckingham has no sense of humor).

# The conceptual trapping pit $\square$ of a single scale:

- & Lure of simplicity: Comparisons and rankings are easy.
- A single scale measure is very appealing, very hard to resist ... ... and hard to push back against when widely adopted.
- Examples:
  - Grade point average (GPA)
  - College rankings, City rankings, Country rankings, Wine scores, Michelin Guide C, Yelp scores, Amazon ratings 2, ...
  - Body Mass Index (BMI)
  - Intelligence Ouotient (IO)<sup>1</sup>
  - Effective temperature
  - Price for all things: One dimension of belief
  - Salary!
  - stock market valuation for corporations
  - Complexity of civilizations <sup>[18]</sup>
  - A 1-d axis for political ideologies (a spatial metaphor trap, thanks France! (2)

# Personality distributions:



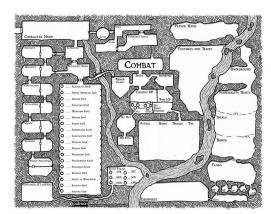
"A Theory of the Emergence, Persistence, and Expression of Geographic Variation in Psychological Characteristics" Rentfrow, Gosling, and Potter, Perspectives on Psychological Science, 3, 339-369, 2008. [12

Five Factor Model (FFM):

- Extraversion [E]
- 🚳 Agreeableness [A]
- Conscientiousness [C]
- 🚳 Neuroticism [N]
- Openness [O]

"...a robust and widely accepted framework for conceptualizing the structure of personality... Although the FFM is not universally accepted in the field..." [12] A concern: self-reported data. Bigger concern: mass manipulation.

# Dungeons & Dragons' full embrace of complexity:



From here 2.

### Dungeons & Dragons—Two alignment C axes for character:



<sup>2</sup>From this Reddit thread **C**, where, naturally, the choices are enthusiastically debated.

# **Emergence:**

The PoCSverse

Fundamentals 29 of 82

Measurement

Self-Organization

Emergence

Modeling

Statistical Mechanics

Nutshell

References

The PoCSverse

Fundamentals

Measurement

Self-Organization

Emergence

Modeling

Statistical

Mechanics

References

Nutshell

30 of 82

Data

Data

### The Wikipedia on Emergence (2006):

"In philosophy, systems theory and the sciences, emergence refers to the way complex systems and patterns arise out of a multiplicity of relatively simple interactions. ... emergence is central to the physics of complex systems and yet very controversial."

### Wikipedia, 2016:

In philosophy, systems theory, science, and art, emergence is a process whereby larger entities arise through interactions among smaller or simpler entities such that the larger entities exhibit properties the smaller/simpler entities do not exhibit.

The philosopher G. H. Lewes first used the word explicity in 1875.

### **Emergence:**

There's no tornado in a water molecule, no financial collapse in a dollar bill, no love in a carbon atom.

### Examples:

- $\clubsuit$  Fundamental particles  $\Rightarrow$  Life, the Universe, and Everything
- & Genes  $\Rightarrow$  Organisms
- $\clubsuit$  Neurons etc.  $\Rightarrow$  Brain  $\Rightarrow$  Thoughts
- $\clubsuit$  People  $\Rightarrow$  Religion, Collective behaviour
- $\bigotimes$  People  $\Rightarrow$  The Web
- $\clubsuit$  People  $\Rightarrow$  Language, and rules of language

### "The whole is more than the sum of its parts" -Aristotle

The PoCSverse Fundamentals 31 of 82	Emergence:		
Data			
Measurement	Friedrich Hayek 🗷		
Emergence	(Economist/Philospher/Nobelist):		
Self-Organization	(Economist/Fillospher/Nobelist).		
Modeling	🚳 Markets, legal systems, political systems are		
Statistical Mechanics	emergent and not designed.		
Nutshell	🗞 'Taxis' = made order (by God, Sovereign,		
References	Government,)		

- 🗞 'Cosmos' = grown order
- Archetypal limits of hierarchical and decentralized structures.
- Hierarchies arise once problems are solved.<sup>[5]</sup>
- Decentralized structures help solve problems.
- Dewey Decimal System versus tagging.

The PoCSverse Fundamentals 38 of 82 Data Measurement Emergence Self-Organization Modeling Statistical Mechanic Nutshell

References

The PoCSverse Fundamentals 40 of 82 Data Measurement

Emergence

Self-Organization Modeling Statistical Mechanics Nutshell

Reference

- $\mathfrak{F}$  ?  $\Rightarrow$  time; ?  $\Rightarrow$  gravity; ?  $\Rightarrow$  reality.

41 of 82 Data Measurement Emergence Self-Organization Modeling Statistical Mechanics Nutshell References

The PoCSverse

Fundamentals

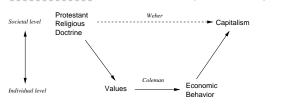


d Magaar	Lawful neutral No oper ne to asteby you doing ther without rolling on you?	Eawful Evil Gall we Gray, and call blackmail a day at the wall with Calg.	

# Fundamentals 26 of 82 Measurement

## **Emergence:**

### James Coleman C in Foundations of Social Theory:



- A Understand macrophenomena arises from microbehavior which in turn depends on macrophenomena.<sup>[4]</sup>
- 🚳 More on Coleman here 🗹.

# Emergence:

Thomas Schelling C (Economist/Nobelist):



- "Micromotives and Macrobehavior"<sup>[15]</sup> Segregation<sup>[13, 16]</sup> Wearing hockey helmets [14]
  - Seating choices

# The emergence of taste:

- $\clubsuit$  Molecules  $\Rightarrow$  Ingredients  $\Rightarrow$  Taste
- See Michael Pollan's article on nutritionism 🗹 in the New York Times, January 28, 2007.



nytimes.com

# Reductionism

The PoCSverse

Fundamentals 42 of 82

Measurement

Self-Organization

Emergence

Modeling

Statistical

Mechanics

The PoCSverse

Fundamentals

Measurement

Self-Organization

Emergence

Modeling

Statistical Mechanics

References

The PoCSverse

Fundamentals

Measurement

Self-Organizatio

Emergence

Modeling

Statistical

Mechanics

Nutshell

References

44 of 82

Data

Nutshell

Vi Hart and

Polygon-

themed

Nicky Case's

visualization **C**:

43 of 82

Data

Nutshell

Data

### Reductionism and food:

- Pollan: "even the simplest food is a hopelessly complex thing to study, a virtual wilderness of chemical compounds, many of which exist in complex and dynamic relation to one another ... "
- So ... break the thing down into its component parts and study those one by one, even if that means ignoring complex interactions and contexts, as well as the fact that the whole may be more than, or just different from, the sum of its parts. This is what we mean by reductionist science."

### The PoCSverse Reductionism Fundamentals 45 of 82

### Data Measurement Emergence Self-Organization Modeling

### Statistical Mechanics Nutshell References

46 of 82

Emergence

Modeling

Statistical

Nutshell

References

Data

"It would be great to know how this all works, but in the meantime we can enjoy thyme in the knowledge that it probably doesn't do any harm (since people have been eating it forever) and that it may actually do some good (since people have been eating it forever) and that even if it does nothing, we like the way it tastes."

Gulf between theory and practice (see baseball and bumblebees).

# Reductionism

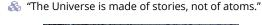
Reductionism

- line with the set of t foods can behave very differently than the nutrients they contain."
  - Studies suggest diets high in fruits and vegetables help prevent cancer.
  - So... find the nutrients responsible and eat more of them
  - 🗞 But "in the case of beta carotene ingested as a supplement, scientists have discovered that it actually increases the risk of certain cancers. Oops."

# The PoCSverse Fundamentals Measurement Self-Organization

The PoCSverse Fundamentals 49 of 82 Data

Measurement Emergence Self-Organization Modeling Statistical Mechanics Nutshell Reference



The PoCSverse Fundamentals 50 of 82 Data Measurement

Emergence

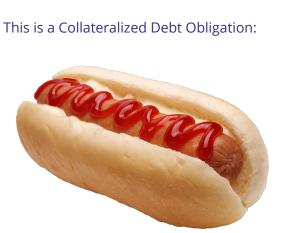
Self-Organization Modeling Statistical Mechanics Nutshell Reference

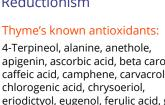
- A From "The Speed of Darkness" (1968) by Muriel Rukeyser 🗹
- lacktrian Supernatural, Meta Fiction, S9E18.

The PoCSverse Fundamentals 48 of 82 Data Measurement

### Emergence Self-Organization

Modeling Statistical Mechanic Nutshell References





apigenin, ascorbic acid, beta carotene, caffeic acid, camphene, carvacrol, chlorogenic acid, chrysoeriol, eriodictyol, eugenol, ferulic acid, gallic acid, gamma-terpinene isochlorogenic acid, isoeugenol, isothymonin, kaempferol, labiatic acid, lauric acid, linalyl acetate, luteolin, methionine, myrcene, myristic acid, naringenin, oleanolic acid, p-coumoric acid, p-hydroxy-benzoic acid, palmitic acid, rosmarinic acid, selenium, tannin, thymol, tryptophan, ursolic acid, vanillic acid.

Measurement Emergence Modeling Statistical Mechanics Nutshell References

[cnn.com]

Self-Organization

The PoCSverse

Fundamentals

47 of 82

Data



# (Sir Terry) Pratchett's ☑ Narrativium ☑:



- 🏤 "The most common element on Emergence the disc, although not included in Self-Organization the list of the standard five: earth, Modeling Statistical Mechanics fire, air, water and surprise. It ensures that everything runs Nutshell properly as a story."
- A little narrativium goes a long way: the simpler the story, the better you understand it. Storvtelling is the opposite of reductionism: 26 letters and some rules of grammar are no story at all."

### Emergence:

The PoCSverse

Fundamentals 51 of 82

Measurement

The PoCSverse

Fundamentals

Emergence

Modeling

Statistical Mechanics

Nutshell

eferences

The PoCSverse

Fundamentals

Measurement

Self-Organization

Emergence

Modeling

Statistical

Nutshell

Mechanics

References

53 of 82

Data

Self-Organizati

Data

Data

- Reductionist techniques can explain weak emergence.
- Magic explains strong emergence.<sup>[2]</sup>
- 🗞 But: maybe magic should be interpreted as an inscrutable yet real mechanism that cannot ever be simply described.
- 🚳 Gulp.

# Higher complexity:

Many system scales (or levels) that interact with each other.

Potentially much harder to explain/understand.

### Even mathematics: <sup>[6]</sup>



Gödel's Theorem 🕑 we can't prove every theorem that's true



"Gödel, Escher, Bach" <sup>[8]</sup>

Suggests a strong form of emergence: Some phenomena cannot be analytically deduced from elementary aspects of a system.

### **Emergence:**

Roughly speaking, there are two types of emergence:

### I. Weak emergence:

System-level phenomena is different from that of its constituent parts yet can be connected theoretically.

### II. Strong emergence:

System-level phenomena fundamentally cannot be deduced from how parts interact.

# Limits of Science | Radiolab



Listen to Steve Strogatz, Hod Lipson, and Michael Schmidt (Cornell) in the last piece C (11:16) on Radiolab's show 'Limits' 🕝 (April 5, 2010).



Dr. Steve Strogatz wonders if we've reached the limits of human scientific understanding, and should soon turn the reins of research over to robots. Cold, calculating robots. Then, Dr Hod Lipson and Michael Schmidt walk us through the workings of a revolutionary computer program that they developed --- a program that can deduce mathematical relationships in nature, through simple observation. The catch? As Dr. Gurol Suel explains, the program gives answers to complex biological questions that we humans have yet to ask or even to understand

### TAGS: mind bending

Pair with some slow tv Bonus: Mike Schmidt's talk on Eureqa 🗹 at UVM's 2011 TEDx event "Big Data, Big Stories."

# Definitions

"Self-organization 🗹 is a process in which the internal organization of a system, normally an open system, increases in complexity without being guided or managed by an outside source." (also: Self-assembly)

### Examples:

- rightarrow Molecules/Atoms liking each other ightarrowGases, liquids, and solids.
- Spin alignment  $\rightarrow$  Magnetization.
- 🚳 Protein folding.
- $\ll$  Imitation  $\rightarrow$  Herding, flocking, mobs, ...

Fundamental question: how likely is 'complexification'?

### Tools and techniques:

- linear Differential equations, difference equations, linear algebra, stochastic models.
- 🚳 Statistical techniques for comparisons and descriptions.
- Methods from statistical mechanics and computer science.
- Machine learning (but beware the black box).
- Computer modeling, everything from Artisanal toy models
  - to kitchen sink models.

### Key advance (more soon):

- Representation of complex interaction patterns as complex networks.
- The driver: Massive amounts of Data

# Rather silly but great example of real science:

"How Cats Lap: Water Uptake by Felis catus" Reis et al., Science, 2010.

Self-Organization Modeling Statistical

The PoCSverse

Fundamentals

Measuremen

Self-Organization

Emergence

Modeling

Statistical

Mechanics

References

Nutshell

57 of 82

Data

The PoCSverse

Fundamentals

Measurement

Emergence

56 of 82

Data

The PoCSverse

Fundamentals 54 of 82

Measurement

Self-Organization

Emergence

Modeling

Statistical

Mechanics

Nutshell

Reference

Data

Nutshell Reference

dog will scoop up liquid with the back of its tongue, but a cat wil only touch the surface with the smooth tip of its tongue and pu

The PoCSverse Fundamentals 59 of 82 Data Measurement Emergence Self-Organization

Modeling

Statistica

Nutshell

Mechanics

Reference

The PoCSverse

Fundamentals

Measurement

Self-Organization

Emergence

Modeling

Statistical

Mechanics

Nutshell

References

60 of 82

Data


A Study of Cat Lapping Adult cats and dogs are unable create suction in their mouths an must use their tongues to drink.


Amusing interview here

### 🚳 Another great, great moment in scaling:



The balance of inertia and gravity yields a prediction for the lapping frequency of other felines. Assuming isometry within the Felidae family (i.e., that lapping height H scales linearly with tongue width R and animal mass M scales as  $R^3$ ), the finding that Fr\* is of order one translates to the prediction  $f \sim R^{-1/2} \sim M^{-1/6}$ . Isometry or marginally positive allomety among the Felidae has been demonstrated for skull (20, 21) and limb bones (22). Although variability by function can lead to departures from isometry in interspecifi scalings (23), reported variations within the Felidae (23, 24) only minimally affect the predicted scaling  $f \sim M^{-1/6}$ . We tested this -1/6 power-law dependence by measuring the lapping frequency for eight species of felines, from videos acquired at the Zoo New England or available on YouTube (16). The lapping frequency was observed to decrease with animal mass as  $f = 4.6 M^{-0.181 \pm 0.024}$  (f in s<sup>-1</sup>, M in kg) (Fig. 4C), close to the predicted  $M^{1/6}$ . This close agreement suggests that the domestic cat's inertia- and gravity-controlled lapping mechanism is conserved among felines





The PoCSverse Fundamentals 58 of 82

> Data Measurement Emergence Self-Organization

Modeling Statistical Mechanic

Nutshell References Statistical Mechanics is "a science of collective behavior."

The PoCSverse

Fundamentals 63 of 82

Measurement

Self-Organization

Emergence

Modeling

Statistical Mechanics

Nutshell

References

The PoCSverse

Fundamentals 64 of 82

Measurement

Self-Organization

Emergence

Modeling

Statistical Mechanics

References

The PoCSverse

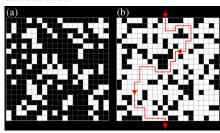
Nutshell

Data

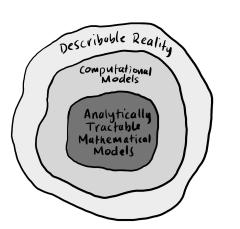
Data

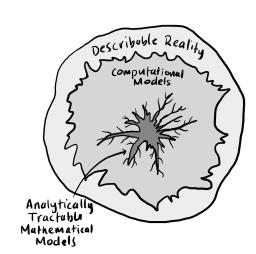
Simple rules give rise to collective phenomena.

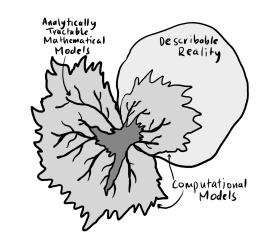
### Percolation:

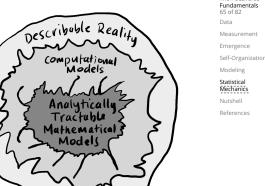


Snared from Michael Gastner's page on percolation [no longer online]









The Ising Model C of a ferromagnet:

🚳 Each atom is assumed to have a Spins are assumed to be arranged ln isolation, spins like to align with initial close

### each other. Increasing temperature breaks these alignments. 🚳 The drosophila 🗹 of statistical mechanics.

 $S_i = \pm 1.$ 

on a lattice.

Criticality: Power-law distributions at critical points.

local spin that can be up or down:

Example 2-d Ising model simulation:

https://mattbierbaum.github.io/ising.js/

### The PoCSverse Phase diagrams Fundamentals 66 of 82

Data

Modeling

Statistical

Nutshell

The PoCSverse

Fundamentals 67 of 82

Measurement

Self-Organization

Emergence

Modeling

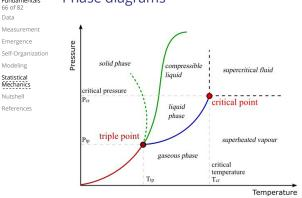
Statistical Mechanics

Nutshell

Data

References

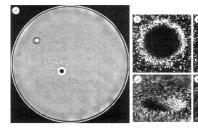
Data



Qualitatively distinct macro states.

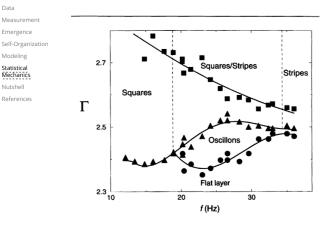
# Phase diagrams

Oscillons, bacteria, traffic, snowflakes, ...



Umbanhowar et al., Nature, 1996<sup>[19]</sup>

### The PoCSverse Phase diagrams Fundamentals 68 of 82



The PoCSverse Fundamentals 71 of 82 Data Measurement Emergence Self-Organization Modeling Statistical Mechanics Nutshell

References

Emergence Self-Organization Modeling Statistical Mechanics Nutshell References

The PoCSverse

Fundamentals

Measurement

70 of 82

Data


Fundamentals 69 of 82 Data Measurement Emergence Self-Organizatior

The PoCSverse

Modeling Statistical Mechanics

Nutshell References

# Phase diagrams



 $W_0$  = initial wetness,  $S_0$  = initial nutrient supply http://math.arizona.edu/~lega/HydroBact.html

# Ising model

### Analytic issues:

- 1-d: simple (Ising & Lenz, 1925)
- 2-d: hard (Onsager, 1944)
- 🚳 3-d: extremely hard...
- 🚳 4-d and up: simple.
- lower and upper critical dimension 🗹 in statistical physics.
- Also: Curse and Blessing of Dimensionality

# Statistics

### Historical surprise:

- local content of Statistical Mechanics are in the studies of people... (Maxwell and co.)
- Now physicists are using their techniques to study everything else including people...
- See Philip Ball's "Critical Mass" [1]

# **Beyond Statistical Mechanics:**

- Analytic approaches have their limits, especially in evolutionary, algorithm-rich systems.
- Algorithmic methods and simulation techniques will continue to rise in importance.

# Nutshell

The PoCSverse

Fundamentals 72 of 82

Measurement

Self-Organization

Emergence

Modeling

Statistical Mechanics

References

Nutshell

73 of 82

Measurement

Self-Organization

Emergence

Modeling

Statistical Mechanics

References

The PoCSverse

Fundamentals

Measuremen

Self-Organization

Emergence

Modeling

Statistical

Mechanics

References

Nutshell

74 of 82

Data

Nutshell

Data

Data

- The central concepts Complexity and Emergence are reasonably well defined.
  - There is no general theory of Complex Systems.
  - 🙈 But the problems exist... Complex (Adaptive) Systems abound...
- And the observation of Universality C of dynamical systems, statistical mechanics, and other quantitative areas means not everything is special and different.
- A Framing from the Manifesto: Science's focus is moving to Complex Systems because it finally can.
- 🚳 We use whatever tools we need.
- Science  $\simeq$  Describe + Explain.

### The PoCSverse **References** I Fundamentals

- [1] P. Ball Critical Mass: How One Thing Leads to Another. Farra, Straus, and Giroux, New York, 2004
- M. A. Bedau. [2] Weak emergence. In J. Tomberlin, editor, Philosophical Perspectives: Mind, Causation, and World, volume 11, pages 375–399. Blackwell, Malden, MA, 1997. pdf 🗹
- [3] H. Chang. Inventing temperature: Measurement and scientific progress. Oxford University Press, 2004.
- [4] J. S. Coleman. Foundations of Social Theory. Belknap Press, Cambridge, MA, 1994.

# References II

- [5] P. S. Dodds, D. J. Watts, and C. F. Sabel. Information exchange and the robustness of organizational networks. Proc. Natl. Acad. Sci., 100(21):12516-12521, 2003. pdf 🖸
- R. Foote. [6] Mathematics and complex systems. Science, 318:410–412, 2007. pdf 🗹
- A. Halevy, P. Norvig, and F. Pereira. [7] The unreasonable effectiveness of data. IEEE Intelligent Systems, 24:8–12, 2009. pdf
- [8] D. R. Hofstadter. Gödel, Escher, Bach. Vintage Books, New York, 1980.

### The PoCSverse References III Fundamentals 75 of 82

Data

Measurement

Self-Organization

Emergence

Modeling

Statistical Mechanics

Nutshell

References

The PoCSverse

Fundamentals

Measurement

Self-Organization

Emergence

Modeling

Statistical Mechanics

Nutshell

77 of 82

Measuremen

Self-Organization

Emergence

Modeling

Statistical

Mechanics

References

Nutshell

Data

References

76 of 82

Data

- [9] A. R. lensen. Bias in mental testing. ERIC. 1980.
- [10] J.-B. Michel, Y. K. Shen, A. P. Aiden, A. Veres, M. K. Gray, The Google Books Team, J. P. Pickett, D. Hoiberg, D. Clancy, P. Norvig, J. Orwant, S. Pinker, M. A. Nowak, and E. A. Lieberman. Quantitative analysis of culture using millions of digitized books.

Science Magazine, 331:176–182, 2011. pdf 🖸

[11] E. A. Pechenick, C. M. Danforth, and P. S. Dodds. Characterizing the Google Books corpus: Strong limits to inferences of socio-cultural and linguistic evolution.

PLoS ONE, 10:e0137041, 2015. pdf

# References IV

### [12] P. J. Rentfrow, S. D. Gosling, and J. Potter. A theory of the emergence, persistence, and

- expression of geographic variation in psychological characteristics. Perspectives on Psychological Science, 3:339–369, 2008. pdf 🗹
- [13] T. C. Schelling. Dynamic models of segregation. J. Math. Sociol., 1:143–186, 1971. pdf 🗹
- [14] T. C. Schelling. Hockey helmets, concealed weapons, and daylight saving: A study of binary choices with externalities. J. Conflict Resolut., 17:381–428, 1973. pdf 🗹

The PoCSverse References V Fundamentals

- [15] T. C. Schelling. Micromotives and Macrobehavior. Norton, New York, 1978.
- [16] T. C. Schelling. Some fun, thirty-five years ago. In L. Tesfatsion and K. L. Judd, editors, Handbook of Computational Economics, volume 2, pages 1639–1644. Elsevier, 2006. pdf

# [17] D. Sobel

Longitude: The True Story of a Lone Genius Who Solved the Greatest Scientific Problem of His Time. Bloomsbury Publishing, US, 2007.

The PoCSverse Fundamentals 78 of 82 Data Measurement Emergence Self-Organizatior Modeling Statistical Mechanic Nutshell

References

The PoCSverse Fundamentals 79 of 82 Data Measurement Emergence Self-Organization Modeling Statistical Mechanics

Nutshell References

The PoCSverse

Fundamentals

Measurement

Self-Organization

Emergence

Modeling

Statistical

Mechanics

Nutshell

References

80 of 82

Data

# References VI

- P. Turchin, T. E. Currie, H. Whitehouse,
  P. François, K. Feeney, D. Mullins, D. Hoyer,
  C. Collins, S. Grohmann, P. Savage, et al.
  Quantitative historical analysis uncovers a single dimension of complexity that structures global variation in human social organization.
  Proceedings of the National Academy of Sciences, 115:E144–E151, 2018. pdf 2\*
- [19] P. B. Umbanhowar, F. Melo, and H. L. Swinney. Localized excitations in a vertically vibrated granular layer. Nature, 382:793–6, 1996. pdf 7

References	VI	
------------	----	--

The PoCSverse Fundamentals 81 of 82

Measurement

Self-Organization

Emergence

Modeling

Statistical Mechanics

Nutshell

References

Data

# [20] E. Wigner.

The unreasonable effectivenss of mathematics in the natural sciences. Communications on Pure and Applied Mathematics, 13:1–14, 1960. pdf The PocSverse Fundamentals 20 of 82 Data Measurement Emergence Self-Organization Modeling Statistical Mechanics Nutshell References