#### Allotaxonometry

Last updated: 2023/08/22, 11:48:21 EDT

Principles of Complex Systems, Vols. 1, 2, & 3D CSYS/MATH 6701, 6713, & a pretend number, 2023-2024 | @pocsvox

#### Prof. Peter Sheridan Dodds | @peterdodds

Computational Story Lab | Vermont Complex Systems Center Santa Fe Institute | University of Vermont



Licensed under the Creative Commons Attribution-NonCommercial-ShareAlike 3.0 License

#### Outline

A plenitude of distances

Rank-turbulence divergence

Probability-turbulence divergence

**Explorations** 

References

# Goal-Understand this:

The PoCSverse Allotaxonometry 1 of 69

A plenitude of

Rank-turbulence

Probabilityturbulence

Explorations References

Allotaxonometry 2 of 69

A plenitude of

Rank-turbulence

Probability-

turbulence

Explorations

#### Site (papers, examples, code):

http://compstorylab.org/allotaxonometry/

#### Foundational papers:



"Allotaxonometry and rank-turbulence divergence: A universal instrument for comparing complex systems" Dodds et al., . 2020. [5]



"Probability-turbulence divergence: A tunable allotaxonometric instrument for comparing heavy-tailed categorical distributions"


Dodds et al., , 2020. [6]

#### Basic science = Describe + Explain:

- Dashboards of single scale instruments helps us understand, monitor, and control systems.
- Archetype: Cockpit dashboard for flying a plane
- Okay if comprehendible.
- Complex systems present two problems for dashboards:
  - 1. Scale with internal diversity of components: We need meters for every species, every company, every word.
  - 2. Tracking change: We need to re-arrange meters on the fly.
- Goal—Create comprehendible, dynamically-adjusting, differential dashboards showing two pieces:1
  - 1. 'Big picture' map-like overview,
  - 2. A tunable ranking of components.

<sup>1</sup>See the lexicocalorimeter ☑

Baby names, much studied: [12]



How to build a dynamical dashboard that helps sort through a massive number of interconnected time series?



Allotaxonometry 5 of 69

A plenitude of

Rank-turbulence

divergence

Probability

turbulence

divergence

Explorations

References

The PoCSverse Allotaxonometry

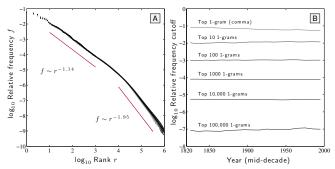
A plenitude of Rank-turbulence

divergence Probabilityturbulence divergence Explorations References

"Is language evolution grinding to a halt? The scaling of lexical turbulence in English fiction suggests it is not"

Pechenick, Danforth, Dodds, Alshaabi, Adams, Dewhurst, Reagan, Danforth, Reagan, and Danforth.

Journal of Computational Science, 21, 24-37, 2017. [14]



#### For language, Zipf's law has two scaling regimes: [19]

$$f \sim \left\{ egin{array}{l} r^{-lpha} \ for \ r \ll r_{
m b}, \ r^{-lpha'} \ for \ r \gg r_{
m b}, \end{array} 
ight.$$

When comparing two texts, define Lexical turbulence as flux of words across a frequency threshold:

$$\phi \sim \left\{ egin{array}{l} f_{
m thr}^{-\mu} \ {
m for} \ f_{
m thr} \ll f_{
m b}, \ f_{
m thr}^{-\mu'} \ {
m for} \ f_{
m thr} \gg f_{
m b}, \end{array} 
ight.$$

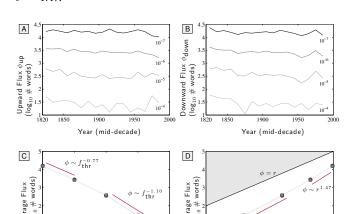
Estimates:  $\mu \simeq 0.77$  and  $\mu' \simeq 1.10$ , and  $f_{\rm b}$  is the scaling break point.

$$\phi \sim \left\{ \begin{array}{l} r^{\nu} = r^{\alpha \mu'} \text{ for } r \ll r_{\rm b}, \\ r^{\nu'} = r^{\alpha' \mu} \text{ for } r \gg r_{\rm b}. \end{array} \right.$$

Estimates: Lower and upper exponents  $\nu \simeq 1.23$  and  $\nu' \simeq 1.47$ .

■ φdown

 $\log_{10}$  Relative freq. threshold  $f_{
m thr}$ 



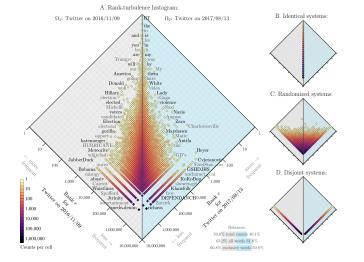
 $\mathsf{log}_{10}\;\mathsf{Rank}\;r$ 

The PoCSverse Allotaxonometry 8 of 69 A plenitude of

Rank-turbulence divergence

Probabilityturbulence divergence

Exploration



 $\Omega_2$ : Twitter on 2017/08/13

Rank-turbulence histogram:

Ω<sub>1</sub>: Twitter on 2016/11/09

#### Exclusive types:

Probability-turbulence histogram:

100.000

Ω<sub>1</sub>: Twitter on 2016/11/09

- We call types that are present in one system only 'exclusive types'.
- When warranted, we will use expressions of the form  $\Omega^{(1)}$ -exclusive and  $\Omega^{(2)}$ -exclusive to indicate to which system an exclusive type belongs.

 $\Omega_2$ : Twitter on 2017/08/13

#### The PoCSverse Allotaxonometry 12 of 69

A plenitude of

Rank-turbulence divergence Probability

turbulence divergence Explorations

References

The PoCSverse

Allotaxonometry

A plenitude of Rank-turbulence

13 of 69

divergence

Probability

divergence

Explorations References

# Quite the festival:



7	(16)		
	(37)		
-	(28)		
	(29)		
		Table 8. Combinations	
	1905	Table E. Combinations	_
2	(41)	43. Taneja $d_{\alpha} = \sum_{i} \left( \frac{P_i + Q_i}{2} \right) \ln \left( \frac{P_i + Q_i}{2 \sqrt{4Q_i}} \right)$	(54)
£	(C)	$d_{cc} = \sum_{i=1}^{n} \left( \frac{(p^{n} - Q_{i}^{n})^{n}}{2p^{n}_{i}Q_{i}^{n}} \right)$	(55)
	(6)	45. Aug(L: ,L.) $\sum_{d_{q(r)} = \frac{1}{2^{r}}}  P_r - Q_r  + \max  P_r - Q_r $	(56)
_	660		_
		Table H. Vicinstade	
_	(6)	Vicio-Wave $d_{max} = \sum_{i=1}^{k} \frac{(P_i - Q_i)}{\min(P_i, Q_i)}$	(60)
	(66)	Value $d_{max} = \sum_{i=1}^{n} \frac{(P_i - Q_i)^i}{\min(P_i, Q_i)^i}$	(61)
6+00	(67)	Value $A_{max} = \sum_{i=1}^{n} \frac{(P_i - Q_i)^n}{\min(P_i, Q_i)}$	(62)
46400		Value $d_{const} = \sum_{i} \frac{(P_i - Q_i)^i}{\max(P_i Q_i)}$	(63)
	(48)	$\begin{array}{ll} \max_{\substack{P \\ P'}} & d_{ij} = \max \left( \sum_{i \in P} \frac{(P_i - Q_i)^i}{P_i} \sum_{i \in P} \frac{(P_i - Q_i)^i}{Q_i} \right) \end{array}$	(64)
	(49)	(A47-07-A47-07)	-i
	(50)	symmetric $d_{in} = \min \left( \sum_{i=1}^{n} \frac{(P_i - Q_i)^i}{P_i} \cdot \sum_{i=1}^{n} \frac{(P_i - Q_i)^i}{Q_i} \right)$	(65)
20.	(51)		

Allotaxonometry 15 of 69

Rank-turbulence

divergence Probability-

turbulence divergence Explorations References

Allotaxonometry

#### Shannon tried to slow things down in 1956:

"The bandwagon" 🗗 Claude E Shannon, IRE Transactions on Information Theory, 2, 3, 1956. <sup>[16]</sup>

- & "Information theory has ... become something of a scientific bandwagon."
- While ... information theory is indeed a valuable tool ... [it] is certainly no panacea for the communication engineer or ... for anyone else.
- A few first rate research papers are preferable to a large number that are poorly conceived or half-finished."

## 16 of 69

Rank-turbulenc divergence

Probability divergence

Allotaxonometry

A plenitude of

Rank-turbulenc

distances

divergence

divergence

Explorations

References

#### G. Balances:

59.9% total counts 40.1%

63.2% all words 61.6%

60.8% exclusive words 59.8%

# The PoCSverse

H. Identical systems:

I. Randomized systems:

J. Disjoint s

63.2% all words 61.6%

Rank-turbulence

divergence Explorations

References

So, so many ways to compare probability distributions: "Families of Alpha- Beta- and Gamma-Divergences: Flexible and Robust Measures of Similarities"

> Cichocki and Amari, Entropy, **12**, 1532-1568, 2010. [2]

"Comprehensive survey on distance/similarity measures between probability density functions"

Sung-Hyuk Cha, International Journal of Mathematical Models and Methods in Applied Sciences, **1**, 300–307, 2007. <sup>[1]</sup>

- Comparisons are distances, divergences, similarities, inner products, fidelities ...
- 60ish kinds of comparisons grouped into 10
- A worry: Subsampled distributions with very heavy tails

#### The PoCSverse Allotaxonometry A plenitude of

Rank-turbulence divergence

things:

- same ordering.
  - $P_iQ_i$

	$= \frac{1}{d} \sum_{i=1}^{n}  P_i - Q_i $	(7)
7. Soergel	$d_{ig} = \frac{\sum_{i=1}^{d} P_i - Q_i \mid}{\sum_{i=1}^{d} \max(P_i, Q_i)}$	(8)
8. Kulczynski d	$d_{tad} = \frac{\sum_{i=1}^{d}  P_i - Q_i }{\sum_{i=1}^{d} \min(P_i, Q_i)}$	(9)
9. Canberra	$d_{Con} = \sum_{i=1}^{d} \frac{\mid P_i - Q_i \mid}{P_i + Q_i}$	(10)
10. Lorentzian	$d_{Lor} = \sum_{i=1}^{d} \ln(1 +  P_i - Q_i )$	(11)
	Intersectoin (13), Wave Hed Ruzicka (21) Tanimoto (23) (	

# We want two main

1. A measure of difference between systems

- - $|P_i Q_i|$  (dominant)
  - (Hellinger)

Table 1, L. Minkowski family Euclidean L  $d_{CB} = \sum_{i=1}^{d} |P_i - Q_i|$ City block L<sub>1</sub>  $d_{Mk} = \sqrt[d]{\sum_{i}^{d} |P_i - Q_i|^2}$ . Minkowski L.  $d_{Clab} = \max |P_i - Q_i|$ 

Table 2.  $L_1$  family  $\sum_{i=1}^{d} (P_i + Q_i)$ 

 $d_{gow} = \frac{1}{d} \sum_{i=1}^{d} \frac{|P_i - Q_i|}{R_i}$ 

4. Chebyshev  $L_{\infty}$ Probability 2. A way of sorting which types/species/words divergence contribute to that Explorations difference References For sorting, many comparisons give the

A few basic building blocks:

> $\mod \operatorname{max}(P_i,Q_i)$  $min(P_i, Q_i)$

1. Euclidean L <sub>2</sub>	$d_{Euc} = \sqrt{\sum_{i=1}^{d}  P_i - Q_i ^2}$	(1)
2. City block L <sub>1</sub>	$d_{CB} = \sum_{i=1}^{d}  P_i - Q_i $	(2)
3. Minkowski L <sub>p</sub>	$d_{Mk} = P \sum_{i=1}^{d}  P_i - Q_i ^p$	(3)
4. Chebyshev $L_{\infty}$	$d_{Cheb} = \max  P_i - Q_i $	(4)

4. Chebyshev $L_{\infty}$	$a_{Cheb} = \max_{i}  P_i - Q_i $	(4)
Table 2. L <sub>1</sub> family		
5. Sørensen	$\sum_{i=1}^{d}  P_i - Q_i $	
	$d_{tor} = \frac{m}{\sum_{i=1}^{d} (P_i + Q_i)}$	(5)

shev $L_{\infty}$	a Cheb = max   2   Q	(4)	Probability-
L <sub>1</sub> family			turbulence divergence
en	$d_{sor} = \frac{\sum_{i=1}^{d}  P_i - Q_i }{\sum_{i=1}^{d} (P_i + Q_i)}$	(5)	Explorations References

Allotaxonometry 18 of 69

Rank-turbulenc

Probability-

Allotaxonometry

19 of 69

turbulence

Explorations

References

The PoCSverse

Rank-turbulenc

Explorations

References

Allotaxonometry

	Jel .	
6. Gower	$d_{gow} = \frac{1}{d} \sum_{i=1}^{d} \frac{ P_i - Q_i }{R_i}$	(6)
	$= \frac{1}{d} \sum_{i=1}^{d}  P_i - Q_i $	(7)
7. Soergel	$d_{eg} = \frac{\sum_{i=1}^{d}  P_i - Q_i }{\sum_{i=1}^{d} \max(P_i, Q_i)}$	(8)
8. Kulczynski d	$d_{kat} = \frac{\sum_{i=1}^{d}  P_i - Q_i }{\sum_{i=1}^{d} \min(P_i, Q_i)}$	(9)
9. Canberra	$d_{C-} = \sum_{i=1}^{d} \frac{ P_i - Q_i }{ P_i - Q_i }$	(10)

Information theoretic sortings are more opaque

No tunability

10 Lorentzian \* L₁ family ⊃ {Intersectoin (13), Wave Hedges (15),

Czekanowski (16) Ruzicka (21) Tanimoto (23) etc.

Shannon's Entropy:

$$H(P) = \langle \log_2 \frac{1}{p_\tau} \rangle = \sum_{\tau \in R_{1,2;\alpha}} p_\tau \log_2 \frac{1}{p_\tau} \tag{1} \label{eq:1}$$

& Kullback-Liebler (KL) divergence:

$$\begin{split} &D^{\text{KL}}(P_2 \mid\mid P_1) = \left\langle \log_2 \frac{1}{p_{2,\tau}} - \log_2 \frac{1}{p_{1,\tau}} \right\rangle_{P_2} \\ &= \sum_{\tau \in R_{1,2;\alpha}} p_{2,\tau} \left[ \log_2 \frac{1}{p_{2,\tau}} - \log_2 \frac{1}{p_{1,\tau}} \right] \\ &= \sum_{\tau \in R_{1,2;\alpha}} p_{2,\tau} \log_2 \frac{p_{1,\tau}}{p_{2,\tau}}. \end{split} \tag{2}$$

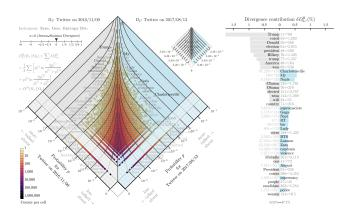
- Problem: If just one component type in system 2 is not present in system 1, KL divergence =  $\infty$ .
- Solution: If we can't compare a spork and a platypus directly, we create a fictional spork-platypus hybrid.
- New problem: Re-read solution.
- lensen-Shannon divergence (ISD): [9, 7, 13, 1]

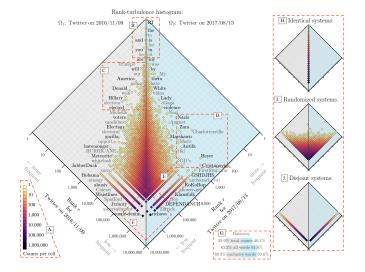
$$\begin{split} &D^{\text{IS}}\left(P_{1} \parallel P_{2}\right) \\ &= \frac{1}{2}D^{\text{KL}}\left(P_{1} \parallel \frac{1}{2}\left[P_{1} + P_{2}\right]\right) + \frac{1}{2}D^{\text{KL}}\left(P_{2} \parallel \frac{1}{2}\left[P_{1} + P_{2}\right]\right) \\ &= \frac{1}{2}\sum_{\tau \in R_{1,2;\alpha}}\left(p_{1,\tau}\log_{2}\frac{p_{1,\tau}}{\frac{1}{2}\left[p_{1,\tau} + p_{2,\tau}\right]} + p_{2,\tau}\log_{2}\frac{p_{2,\tau}}{\frac{1}{2}\left[p_{1,\tau} + p_{2,\tau}\right]}\right). \end{split} \tag{3}$$


- Involving a third intermediate averaged system means JSD is now finite:  $0 \le D^{JS}(P_1 || P_2) \le 1$ .
- Generalized entropy divergence: [2]

$$\begin{split} D_{\alpha}^{\text{AS2}}\left(P_{1} \mid\mid\mid P_{2}\right) &= \\ \frac{1}{\alpha(\alpha-1)} \sum_{\tau \in R_{1,2;\alpha}} \left[ \left(p_{\tau,1}^{1-\alpha} + p_{\tau,2}^{1-\alpha}\right) \left(\frac{p_{\tau,1} + p_{\tau,2}}{2}\right)^{\alpha} - \left(p_{\tau,1} + p_{\tau,2}\right) \right]. \end{split} \tag{4}$$

Produces JSD when  $\alpha \to 0$ .







#### Desirable rank-turbulence divergence features:

- 1. Rank-based.
- 2. Symmetric.
- 3. Semi-positive:  $D_{\alpha}^{\mathsf{R}}(\Omega_1 || \Omega_2) \geq 0$ .
- 4. Linearly separable, for interpretability.
- 5. Subsystem applicable: Ranked lists of any principled subset may be equally well compared (e.g., hashtags on Twitter, stock prices of a certain sector, etc.).
- 6. Turbulence-handling: Suited for systems with rank-ordered component size distribution that are heavy-tailed.
- 7. Scalable: Allow for sensible comparisons across system sizes.
- 8. Tunable.
- 9. Story-finding: Features 1–8 combine to show which component types are most 'important'

#### Some good things about ranks:

- Working with ranks is intuitive
- Affords some powerful statistics (e.g., Spearman's rank correlation coefficient)
- Can be used to generalize beyond systems with probabilities

#### Allotaxonometry A plenitude of

Rank-turbulence divergence

Allotaxonometry 24 of 69

Rank-turbulence

Probability-

Explorations

References

turbulence divergence

turbulence divergence

Exploration References

#### A start:

$$\left| \frac{1}{r_{\tau,1}} - \frac{1}{r_{\tau,2}} \right|$$
 (5)

- Inverse of rank gives an increasing measure of 'importance'
- High rank means closer to rank 1
- We assign tied ranks for components of equal 'size'
- & Issue: Biases toward high rank components

#### We introduce a tuning parameter:



- $As \alpha \rightarrow 0$ , high ranked components are increasingly dampened
- For words in texts, for example, the weight of common words and rare words move increasingly closer together.
- $As \alpha \to \infty$ , high rank components will dominate.
- For texts, the contributions of rare words will vanish.

The PoCSverse Allotaxonometry

Rank-turbulence divergence

Probability divergence

Exploration

#### Trouble:

$$\left|\frac{1}{\left[r_{\tau,1}\right]^{\alpha}} - \frac{1}{\left[r_{\tau,2}\right]^{\alpha}}\right|^{1/\alpha}.$$

The leading order term is:

$$\left( 1 - \delta_{r_{\tau,1} r_{\tau,2}} \right) \alpha^{1/\alpha} \left| \ln \frac{r_{\tau,1}}{r_{\tau,2}} \right|^{1/\alpha}, \tag{7}$$

which heads toward  $\infty$  as  $\alpha \to 0$ .

- A Oops.
- But the insides look nutritious:

$$\left|\ln\!\frac{r_{\tau,1}}{r_{\tau,2}}\right|$$

is a nicely interpretable log-ratio of ranks.

#### Some reworking:

$$\delta D_{\alpha,\tau}^{\rm R}(R_1 \mid\mid R_2) \propto \frac{\alpha+1}{\alpha} \left| \frac{1}{\left[r_{\tau,1}\right]^{\alpha}} - \frac{1}{\left[r_{\tau,2}\right]^{\alpha}} \right|^{1/(\alpha+1)}. \tag{8}$$

- Keeps the core structure.
- & Large  $\alpha$  limit remains the same.
- $\alpha \to 0$  limit now returns log-ratio of ranks.
- $\aleph$  Next: Sum over  $\tau$  to get divergence.
- Still have an option for normalization.

#### Rank-turbulence divergence:

$$D_{\alpha}^{\mathrm{R}}(R_1 \parallel R_2) = \frac{1}{\mathcal{N}_{1,2;\alpha}} \sum_{\tau \in R_{1,2;\alpha}} \delta D_{\alpha,\tau}^{\mathrm{R}}(R_1 \parallel R_2) \quad \text{ (9)}$$

#### Normalization:

- 🚵 Take a data-driven rather than analytic approach to determining  $\mathcal{N}_{1,2:\alpha}$ .
- & Compute  $\mathcal{N}_{1,2;\alpha}$  by taking the two systems to be disjoint while maintaining their underlying Zipf distributions.
- $\Leftrightarrow$  Ensures:  $0 \le D_{\alpha}^{\mathsf{R}}(R_1 \parallel R_2) \le 1$
- Limits of 0 and 1 correspond to the two systems having identical and disjoint Zipf distributions.

Allotaxonometry 27 of 69

References

Allotaxonometry

Explorations

References

Allotaxonometry

Rank-turbulence

divergence

Explorations

References

#### Rank-turbulence divergence:

Summing over all types, dividing by a normalization prefactor  $\mathcal{N}_{1,2:\alpha}$  we have our prototype:

$$D_{\alpha}^{\mathrm{R}}(R_1 \parallel R_2) = \frac{1}{\mathcal{N}_{1,2;\alpha}} \frac{\alpha + 1}{\alpha} \sum_{\tau \in R_{1,2;\alpha}} \left| \frac{1}{\left[r_{\tau,1}\right]^{\alpha}} - \frac{1}{\left[r_{\tau,2}\right]^{\alpha}} \right|^{1/(\alpha + 1)} \tag{10}$$

#### General normalization:

- $\mathbb{A}$  lif the Zipf distributions are disjoint, then in  $\Omega^{(1)}$ 's merged ranking, the rank of all  $\Omega^{(2)}$  types will be  $r = N_1 + \frac{1}{2}N_2$ , where  $N_1$  and  $N_2$  are the number of distinct types in each system.
- & Similarly,  $\Omega^{(2)}$ 's merged ranking will have all of  $\Omega^{(1)}$ 's types in last place with rank  $r = N_2 + \frac{1}{2}N_1$ .
- The normalization is then:

$$\begin{split} \mathcal{N}_{1,2;\alpha} &= \frac{\alpha+1}{\alpha} \sum_{\tau \in R_1} \left| \frac{1}{\left[r_{\tau,1}\right]^{\alpha}} - \frac{1}{\left[N_1 + \frac{1}{2}N_2\right]^{\alpha}} \right|^{1/(\alpha+1)} \\ &+ \frac{\alpha+1}{\alpha} \sum_{\tau \in R_1} \left| \frac{1}{\left[N_2 + \frac{1}{2}N_1\right]^{\alpha}} - \frac{1}{\left[r_{\tau,2}\right]^{\alpha}} \right|^{1/(\alpha+1)} \end{split} \tag{11)}$$

#### Limit of $\alpha \to 0$ :

$$D_0^{\mathsf{R}}(R_1 \parallel R_2) = \sum_{\tau \in R_{1,2;\alpha}} \delta D_{0,\tau}^{\mathsf{R}} = \frac{1}{\mathcal{N}_{1,2;0}} \sum_{\tau \in R_{1,2;\alpha}} \left| \ln \frac{r_{\tau,1}}{r_{\tau,2}} \right|, \tag{12}$$

$$\mathcal{N}_{1,2;0} = \sum_{\tau \in R_1} \left| \ln \frac{r_{\tau,1}}{N_1 + \frac{1}{2}N_2} \right| + \sum_{\tau \in R_2} \left| \ln \frac{r_{\tau,2}}{\frac{1}{2}N_1 + N_2} \right|. \tag{13}$$

Largest rank ratios dominate.

## Limit of $\alpha \to \infty$ :

Allotaxonometro

Allotaxonometry 31 of 69 A plenitude of

Rank-turbulence

Explorations

References

 $D_{\infty}^{\mathsf{R}}(R_1 \, \| \, R_2) = \sum_{\tau \in R_{-\tau}} \ \delta D_{\infty,\,\tau}^{\mathsf{R}}$ 

 $= \frac{1}{\mathcal{N}_{1,2:\infty}} \sum_{\tau \in R} \quad \left(1 - \delta_{r_{\tau,1} r_{\tau,2}}\right) \max_{\tau} \left\{\frac{1}{r_{\tau,1}}, \frac{1}{r_{\tau,2}}\right\}.$ 

where

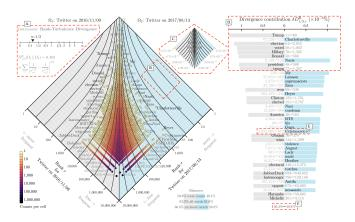
$$\mathcal{N}_{1,2;\infty} = \sum_{\tau \in R_1} \frac{1}{r_{\tau,1}} + \sum_{\tau \in R_2} \frac{1}{r_{\tau,2}}.$$
 (15)

Allotaxonometry 33 of 69

divergence

References

Highest ranks dominate.



#### Probability-turbulence divergence:

$$D_{\alpha}^{\mathrm{P}}(P_1 \parallel P_2) = \frac{1}{\mathcal{N}_{1,2;\alpha}^{\mathrm{P}}} \frac{\alpha+1}{\alpha} \sum_{\tau \in R_{1,2;\alpha}} \Big| \left[ p_{\tau,1} \right]^{\alpha} - \left[ p_{\tau,2} \right]^{\alpha} \Big|^{1/(\alpha+1)} \; . \tag{16}$$

- $\Re$  For the unnormalized version ( $\mathcal{N}_{1,2:\alpha}^{\mathsf{P}}$ =1), some troubles return with 0 probabilities and  $\alpha \to 0$ .
- $\aleph$  Weep not:  $\mathcal{N}_{1,2,\alpha}^{\mathsf{P}}$  will save the day.

#### Normalization:

With no matching types, the probability of a type present in one system is zero in the other, and the sum can be split between the two systems' types:

$$\mathcal{N}_{1,2;\alpha}^{\mathrm{p}} = \frac{\alpha+1}{\alpha} \sum_{\tau \in R_1} \left[ p_{\tau,1} \right]^{\alpha/(\alpha+1)} + \frac{\alpha+1}{\alpha} \sum_{\tau \in R_2} \left[ p_{\tau,2} \right]^{\alpha/(\alpha+1)} \tag{17} \label{eq:17}$$

#### Combine these cases into a single expression: Rank-turbulence

$$D_0^{\rm p}(P_1 \, \| \, P_2) = \frac{1}{(N_1 + N_2)} \sum_{\tau \in R_{1,2;0}} \left( \delta_{p_{\tau,1},\, 0} + \delta_{0\,,p_{\tau,2}} \right). \tag{20}$$

- $\ \, \& \ \, \text{The term} \left( \delta_{p_{\tau,1},0} + \delta_{0,p_{\tau,2}} \right) \, \text{returns 1 if either}$  $p_{\tau,1} = 0$  or  $p_{\tau,2} = 0$ , and 0 otherwise when both  $p_{\tau,1} > 0$  and  $p_{\tau,2} > 0$ .
- Ratio of types that are exclusive to one system relative to the total possible such types,

# Allotaxonometry 39 of 69

A plenitude of

Rank-turbulence divergence Probability-turbuler

divergence Explorations References

#### Connections for PTD:

- $\alpha = 0$ : Similarity measure Sørensen-Dice coefficient [4, 17, 10],  $F_1$  score of a test's accuracy [18, 15].
- $\alpha = 1/2$ : Hellinger distance [8] and Mautusita distance [11].
- $\alpha = 1$ : Many including all  $L^{(p)}$ -norm type constructions.
- $\alpha = \infty$ : Motyka distance [3].

## Limit of $\alpha$ =0 for probability-turbulence divergence

 $\Re$  if both  $p_{\tau,1} > 0$  and  $p_{\tau,2} > 0$  then

$$\lim\nolimits_{\alpha\to0}\!\frac{\alpha+1}{\alpha}\;\Big|\;\big[\,p_{\tau,1}\big]^{\alpha}-\big[\,p_{\tau,2}\big]^{\alpha}\;\Big|^{1/(\alpha+1)}=\left|\ln\!\frac{p_{\tau,2}}{p_{\tau,1}}\right|. \tag{18}$$

 $\Re$  But if  $p_{\tau,1} = 0$  or  $p_{\tau,2} = 0$ , limit diverges as  $1/\alpha$ .

## Allotaxonometry

A plenitude of Rank-turbulence

Allotaxonometry 36 of 69

Probability-turbule

divergence

Exploration

Probability-turbuler divergence

Explorations

## Type contribution ordering for the limit of $\alpha$ =0

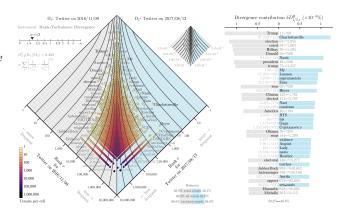
- In terms of contribution to the divergence score, all exclusive types supply a weight of  $1/(N_1 + N_2)$ . We can order them by preserving their ordering as  $\alpha \to 0$ , which amounts to ordering by descending probability in the system in which they appear.
- And while types that appear in both systems make no contribution to  $D_0^{\mathsf{P}}(P_1 \parallel P_2)$ , we can still order them according to the log ratio of their probabilities.
- The overall ordering of types by divergence contribution for  $\alpha$ =0 is then: (1) exclusive types by descending probability and then (2) types appearing in both systems by descending log ratio.

#### Allotaxonometry 40 of 69

A plenitude of Rank-turbulence

divergence Probability-turbuler divergence

Explorations References



## Limit of $\alpha$ =0 for probability-turbulence divergence

Normalization:

$$\mathcal{N}_{1,2;\alpha}^{\mathsf{P}} \to \frac{1}{\alpha} (N_1 + N_2).$$
 (19)

& Because the normalization also diverges as  $1/\alpha$ , the divergence will be zero when there are no exclusive types and non-zero when there are exclusive types.

Rank-turbulenc

Probability-turbuler divergence

Explorations

#### Limit of $\alpha = \infty$ for probability-turbulence divergence

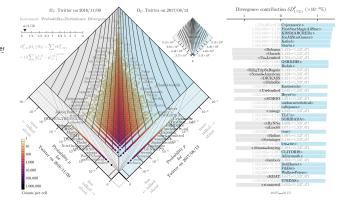
$$D_{\infty}^{\mathrm{P}}(P_1 \, \| \, P_2) = \frac{1}{2} \sum_{\tau \in R_{1,2;\infty}} \left(1 - \delta_{p_{\tau,1},p_{\tau,2}}\right) \max \left(p_{\tau,1},p_{\tau,2}\right) \tag{21}$$

$$\mathcal{N}_{1,2;\infty}^{\mathrm{P}} = \sum_{\tau \in R_{1,2;\infty}} \left( \; p_{\tau,1} + p_{\tau,2} \; \right) = 1 + 1 = 2. \tag{22} \label{eq:22}$$

# The PoCSverse

Rank-turbulence

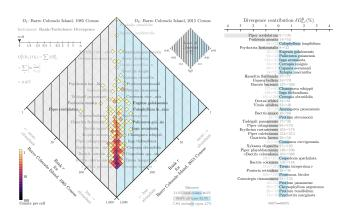
Probability-turbuler divergence Explorations

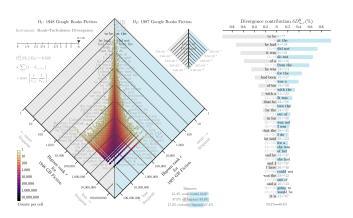


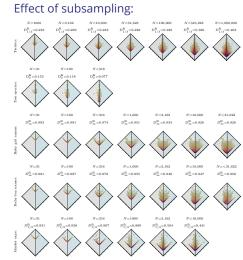
Allotaxonometry 42 of 69

Rank-turbulence

Probability-turbuler divergence Explorations

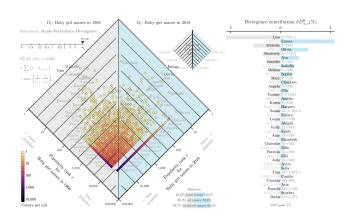


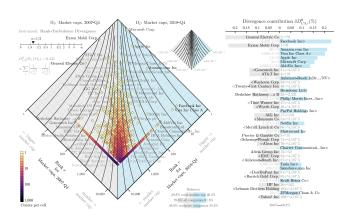


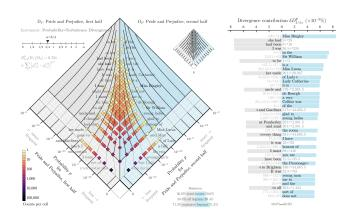


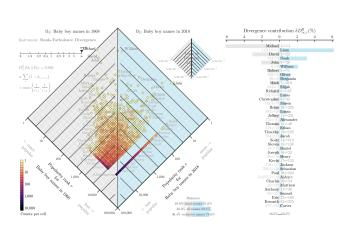
The PoCSverse Allotaxonometry 51 of 69

distances
Rank-turbulence
divergence
Probabilityturbulence
divergence
Explorations
References









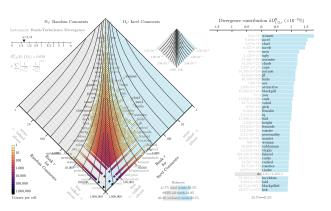
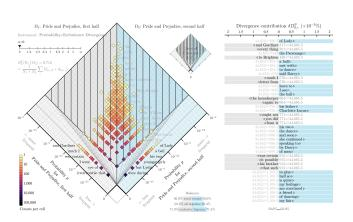
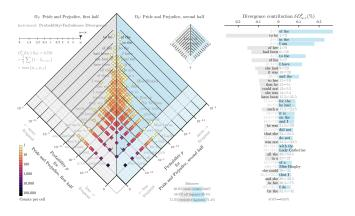
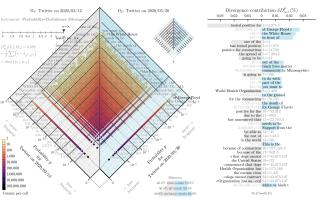


FIG. 8. Rank-tur-bulence divergence allotaxonograph [34] of word rank distributions in the incel vs random comment corpora. The rank-rank histogram on the left shows the density of words by their rank in the incel comments corpus against their rank in the random comments corpus. Words at the top of the diamond are higher frequency, or lower rank. For example, the word "the" appears at the highest observed frequency, and thus has the lowest rank; 1. This word has the lowest rank in both corpora, so its coordinates lie along the center vertical line in the plot. Words such as "women" diverge from the center line because their rank in the incel corpus is higher than in the random corpus. The top 40 words with greatest divergence contribution are shown on the right. In this comparison, nearly all of the top 40 words are more common in the incel corpus, so they point to the right. The word that has the most notable change in rank from the random to incel corpus is "women", the object of hatred







#### Flipbooks for PTD:

 Jane Austen: Pride and Prejudice, 1-grams ⊞♂

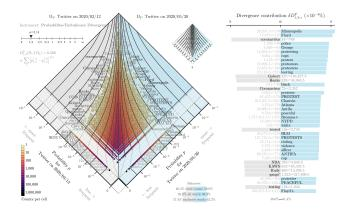
Pride and Prejudice, 2-grams ⊞ ♂ Pride and Prejudice, 3-grams ⊞ ☑


Social media:

Twitter, 1-grams ⊞ 🗗 Twitter, 2-grams ⊞ 🗗 Twitter, 3-grams⊞⊄

& Ecology:

Barro Colorado Island 🖽 🗗





## Code:

https://gitlab.com/compstorylab/allotaxonometer

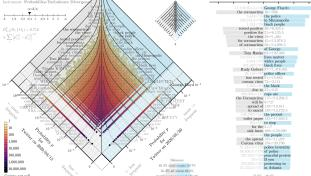
Allotaxonometry 61 of 69 A plenitude of

Rank-turbulence

turbulence divergence

Explorations

References



#### Flipbooks for RTD:

Twitter:

instrument-flipbook-1-rank-div.pdf⊞♂ instrument-flipbook-2-probability-div.pdf ☐ ♂ instrument-flipbook-3-gen-entropy-div.pdf ☐ ♂

Market caps:

instrument-flipbook-4-marketcaps-6years-rank-div.pdf ⊞ 🗗

Baby names:

instrument-flipbook-5-babynames-girls-50years-rank-div.pdf ⊞ € instrument-flipbook-6-babynames-boys-50years-rank-div.pdf 目 (

Google books:

instrument-flipbook-7-google-books-onegrams-rank-div.pdf ⊞ ☑ instrument-flipbook-8-google-books-bigrams-rank-div.pdf 🖽 🗹 instrument-flipbook-9-google-books-trigrams-rank-div.pdf

#### Claims, exaggerations, reminders:

Needed for comparing large-scale complex systems:

Comprehendible, dynamically-adjusting, differential dashboards


- Many measures seem poorly motivated and largely unexamined (e.g., JSD)
- Of value: Combining big-picture maps with ranked lists
- & Maybe one day: Online tunable version of rank-turbulence divergence (plus many other instruments)

Allotaxonometry

Rank-turbulence divergence

Probability-

Explorations



#### References I

[1] S.-H. Cha.

Comprehensive survey on distance/similarity measures between probability density functions. International Journal of Mathematical Models and Methods in Applied Sciences, 1:300-307, 2007. pdf 🖸

A. Cichocki and S.-i. Amari. Families of Alpha- Beta- and Gammadivergences: Flexible and robust measures of similarities. Entropy, 12:1532-1568, 2010. pdf

M.-M. Deza and E. Deza. Dictionary of Distances. Elsevier, 2006.

#### References II

[4] L. R. Dice. Measures of the amount of ecologic association between species. Ecology, 26:297-302, 1945.

[5] P. S. Dodds, J. R. Minot, M. V. Arnold, T. Alshaabi, J. L. Adams, D. R. Dewhurst, T. J. Gray, M. R. Frank, A. J. Reagan, and C. M. Danforth. Allotaxonometry and rank-turbulence divergence: A universal instrument for comparing complex systems, 2020. Available online at https://arxiv.org/abs/2002.09770.pdf

#### References III

[6] P. S. Dodds, J. R. Minot, M. V. Arnold, T. Alshaabi, J. L. Adams, D. R. Dewhurst, A. J. Reagan, and C. M. Danforth. Probability-turbulence divergence: A tunable allotaxonometric instrument for comparing heavy-tailed categorical distributions, 2020. Available online at https://arxiv.org/abs/2008.13078.pdf

[7] D. M. Endres and J. E. Schindelin. A new metric for probability distributions. IEEE Transactions on Information theory, 2003. pdf 🖸

#### The PoCSverse Allotaxonometry 63 of 69

A plenitude of

Rank-turbulence divergence Probability-

turbulence divergence Explorations References

Allotaxonometry

Rank-turbulence

Probability-

turbulence

Explorations

References

The PoCSverse 65 of 69 A plenitude of Rank-turbulence

Probability-

Explorations References

A plenitude of

64 of 69

References IV

[8] E. Hellinger. Neue begründung der theorie quadratischer formen von unendlichvielen veränderlichen.

Journal für die reine und angewandte Mathematik (Crelles Journal), 1909(136):210–271, 1909. pdf ✓

[9] J. Lin. Divergence measures based on the Shannon entropy. IEEE Transactions on Information theory, 37(1):145-151, 1991. pdf

[10] J. Looman and J. B. Campbell. Adaptation of Sørensen's k (1948) for estimating unit affinities in prairie vegetation. Ecology, 41(3):409-416, 1960. pdf

#### References V

[11] K. Matusita et al. Decision rules, based on the distance, for problems of fit, two samples, and estimation. The Annals of Mathematical Statistics, 26(4):631-640, 1955. pdf

[12] R. Munroe. How To: Absurd Scientific Advice for Common Real-World Problems. Penguin, 2019.

[13] F. Osterreicher and I. Vajda. A new class of metric divergences on probability spaces and its applicability in statistics. Annals of the Institute of Statistical Mathematics, 55(3):639-653, 2003.

References VI

Allotaxonometry 66 of 69

A plenitude of

Rank-turbulence

divergence

Probability-

turbulence

divergence

Explorations

References

Allotaxonometry 67 of 69

A plenitude of

divergence

Probability

turbulence

divergence

Is language evolution grinding to a halt? The scaling of lexical turbulence in English fiction suggests it is not. Journal of Computational Science, 21:24–37, 2017. pdf 🗹

[14] E. A. Pechenick, C. M. Danforth, and P. S. Dodds.

[15] Y. Sasaki. The truth of the *f*-measure, 2007.

The bandwagon. IRE Transactions on Information Theory, 2(1):3, 1956. pdf ☑

#### References VII

[17] T. Sorensen.

Rank-turbulence A method of establishing groups of equal amplitude in plant sociology based on similarity of species content and its application to analyses Explorations of the vegetation on Danish commons. References

> [18] C. J. Van Rijsbergen. Information retrieval. Butterworth-Heinemann, 2nd edition, 1979.

[19] J. R. Williams, J. P. Bagrow, C. M. Danforth, and P. S. Dodds.

rank-frequency distributions. Physical Review E, 91:052811, 2015. pdf

[16] C. E. Shannon.

Videnski Selskab Biologiske Skrifter, 5:1-34, 1948.

Text mixing shapes the anatomy of

The PoCSverse Allotaxonometry 68 of 69

Rank-turbulence divergence

Probabilityturbulence divergence Explorations References

Allotaxonometry 69 of 69 A plenitude of Rank-turbulence divergence

Probability turbulence divergence Exploration