

# Fundamentals

Last updated: 2022/08/28, 03:24:52 EDT

Principles of Complex Systems, Vols. 1, 2, & 3D  
CSYS/MATH 300, 303, & 394, 2022-2023 | @pocsvox

Prof. Peter Sheridan Dodds | @peterdodds

Computational Story Lab | Vermont Complex Systems Center  
Santa Fe Institute | University of Vermont



PoCS  
@pocsvox  
Fundamentals

Data  
Measurement  
Emergence  
Self-Organization  
Modeling  
Statistical  
Mechanics  
Nutshell  
References



These slides are brought to you by:

PoCS  
@pocsvox  
Fundamentals

Sealie & Lambie  
Productions




Data  
Measurement  
Emergence  
Self-Organization  
Modeling  
Statistical  
Mechanics  
Nutshell  
References



# These slides are also brought to you by:

PoCS  
@pocsvox  
Fundamentals

## Special Guest Executive Producer



Data  
Measurement  
Emergence  
Self-Organization  
Modeling  
Statistical  
Mechanics  
Nutshell  
References

 On Instagram at [pratchett\\_the\\_cat](https://www.instagram.com/pratchett_the_cat) 



# Outline

Data

Measurement

Emergence

Self-Organization

Modeling

Statistical Mechanics

Nutshell

References

PoCS  
@pocsvox

Fundamentals

Data

Measurement

Emergence

Self-Organization

Modeling

Statistical  
Mechanics

Nutshell

References



# The Boggoracle Speaks:

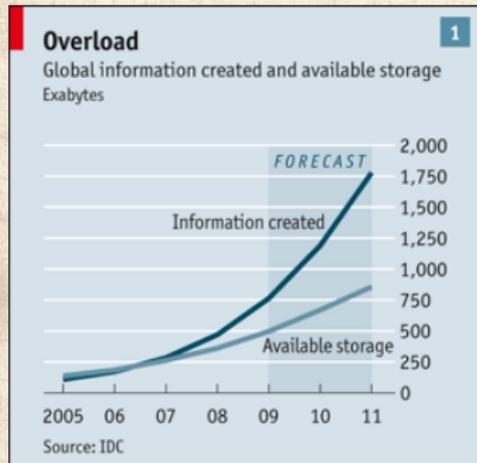
Data  
Measurement  
Emergence  
Self-Organization  
Modeling  
Statistical  
Mechanics  
Nutshell  
References











 Exponential growth:  
~ 60% per year.

## Big Data Science:

 2013: year traffic on Internet estimate to reach 2/3 Zettabytes (1ZB =  $10^3$ EB =  $10^6$ PB =  $10^9$ TB)

 Large Hadron Collider: 40 TB/second.

 2016—Large Synoptic Survey Telescope: 140 TB every 5 days.

 Facebook: ~ 250 billion photos (mid 2013)

 Twitter: ~ 500 billion tweets (mid 2013)

### Data

Measurement

Emergence

Self-Organization

Modeling

Statistical  
Mechanics

Nutshell

References



# No really, that's a lot of data

## Data inflation

2

Unit	Size	What it means
Bit (b)	1 or 0	Short for "binary digit", after the binary code (1 or 0) computers use to store and process data
Byte (B)	8 bits	Enough information to create an English letter or number in computer code. It is the basic unit of computing
Kilobyte (KB)	1,000, or $2^{10}$ , bytes	From "thousand" in Greek. One page of typed text is 2KB
Megabyte (MB)	1,000KB; $2^{20}$ bytes	From "large" in Greek. The complete works of Shakespeare total 5MB. A typical pop song is about 4MB
Gigabyte (GB)	1,000MB; $2^{30}$ bytes	From "giant" in Greek. A two-hour film can be compressed into 1-2GB
Terabyte (TB)	1,000GB; $2^{40}$ bytes	From "monster" in Greek. All the catalogued books in America's Library of Congress total 15TB
Petabyte (PB)	1,000TB; $2^{50}$ bytes	All letters delivered by America's postal service this year will amount to around 5PB. Google processes around 1PB every hour
Exabyte (EB)	1,000PB; $2^{60}$ bytes	Equivalent to 10 billion copies of <i>The Economist</i>
Zettabyte (ZB)	1,000EB; $2^{70}$ bytes	The total amount of information in existence this year is forecast to be around 1.2ZB
Yottabyte (YB)	1,000ZB; $2^{80}$ bytes	Currently too big to imagine

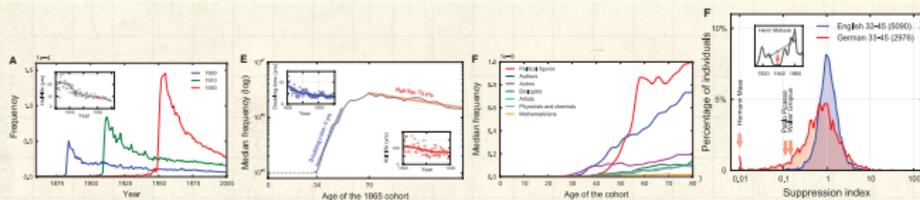
Source: *The Economist*

The prefixes are set by an intergovernmental group, the International Bureau of Weights and Measures. Yotta and Zetta were added in 1991; terms for larger amounts have yet to be established.

# Big Data—Culturomics:

PoCS  
@pocsvox  
Fundamentals

“Quantitative analysis of culture using millions of digitized books” by Michel et al., Science, 2011 <sup>[9]</sup>



<http://www.culturomics.org/> and [Google Books ngram viewer](#)

Data  
Measurement  
Emergence  
Self-Organization  
Modeling  
Statistical  
Mechanics  
Nutshell  
References

## Barney Rubble:



“Characterizing the Google Books corpus: Strong limits to inferences of socio-cultural and linguistic evolution”

Pechenick, Danforth, and Dodds,  
PLoS ONE, **10**, e0137041, 2015. <sup>[10]</sup>





## Lord Kelvin (possibly):



"To measure is to know."



"If you cannot measure it,  
you cannot improve it."

## Bonus:



"X-rays will prove to be a  
hoax."



"There is nothing new to be  
discovered in physics now,  
All that remains is more and  
more precise  
measurement."



"Beards will always be cool."

## Data

Measurement

Emergence

Self-Organization

Modeling

Statistical  
Mechanics


Nutshell

References



## A brief history of measuring time:

- ☎ Megaliths for Big Time
- ☎ Sundials, 1500 BC, Egypt (solid for over 2000 years)
- ☎ Escapements (200s), Hourglasses (1300s?),  
Pendulum clocks (Galileo, 1500s)
- ☎ Chronometers, 1700s:



“Longitude: The True Story of a Lone Genius Who Solved the Greatest Scientific Problem of His Time” [a](#)   
by Dava Sobel (2007). <sup>[16]</sup>

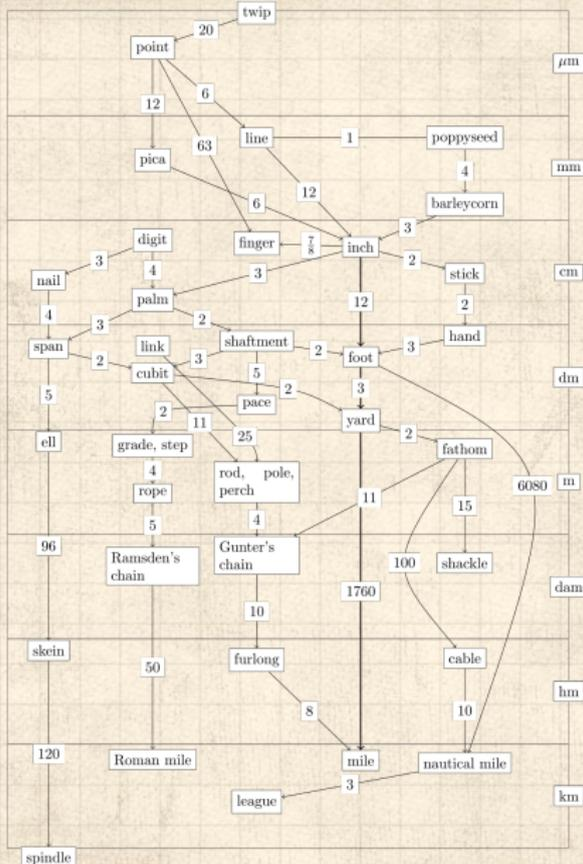
- ☎ Billionths of a second accuracy: Atomic clocks (Lord Kelvin, 1879)

Data  
Measurement  
Emergence  
Self-Organization  
Modeling  
Statistical  
Mechanics  
Nutshell  
References



# Our struggle to sensibly measure anything at all:

PoCS  
@pocsvox  
Fundamentals



Data  
Measurement  
Emergence  
Self-Organization  
Modeling  
Statistical  
Mechanics  
Nutshell  
References



By 42CrMo4, Christoph Păper – English length units graph (PNG), CC BY-SA 4.0  
<https://commons.wikimedia.org/w/index.php?curid=61338012>

From [https://en.wikipedia.org/wiki/Barleycorn\\_\(unit\)](https://en.wikipedia.org/wiki/Barleycorn_(unit))



## Measuring temperature was thought impossible:

The properties measured by our instruments usually begin as subjective judgments. Temperature is a good example. People were aware of variations in temperature long before there were any objective measurements of temperature. Judgments of temperature are imperfectly correlated among different persons, or even the same person at different times, depending on the humidity, the person's activity level and age, surrounding air currents, and so on. The idea that anything as subtle and complex as all the manifestations of changes in temperature could be measured and quantified on a single numerical scale was scoffed at as impossible, even by the leading philosophers of the sixteenth century.

The first thermometer invented by Galileo in 1592 did not go far in dispelling the notion that temperature was inherently unmeasurable, because the earliest thermometers, for about their first hundred years, were so imperfect as to make it possible for those who wished to do so to argue that no one could ever succeed in measuring temperature. Temperature was then confounded with all the subtleties of subjective judgment, which easily seem incompatible with a single numerical scale of measurement. How could the height of a column of mercury in a glass tube possibly reflect the rich varieties of temperature—damp cold, dank cold, frosty cold, crisp cold, humid heat, searing heat, scalding heat, dry heat, feverish heat, prickly heat, and so on?

From "Bias in Mental Testing", Arthur Jensen, 1980 <sup>[8]</sup>  
per [@SilverVVulpes](#) : Also: Inventing Temperature, Hasok Chang, 2004 <sup>[3]</sup>

Data

Measurement

Emergence

Self-Organization

Modeling

Statistical  
Mechanics

Nutshell

References



# Measuring temperature was thought impossible:

The early thermometers were inconsistent, both with themselves and with each other. Because they consisted of open-ended glass tubes, they were sensitive to changes in barometric pressure as well as to temperature. And there were problems of calibration, such as where to locate the zero point and how to divide the column of mercury into units. It was believed, incorrectly, that all caves had the same temperature, so thermometers were calibrated in caves. The freezing and boiling points of water were also used in calibration, but, as these vary with impurities in the water and the barometric pressure, the calibration of different thermometers at different times and places resulted in thermometers that failed to correlate perfectly with one another in any given instance. They lacked reliability, as we now would say.

All the while, no one knew what temperature is in a theoretical or scientific sense. There was no theory of thermodynamics that could explain temperature phenomena and provide a complete scientific rationale for the construction and calibration of thermometers. Yet quite adequate and accurate thermometers, hardly differing from those we use today, were eventually developed by the middle of the eighteenth century. Thus the objective measurement of temperature considerably preceded the development of an adequate theory of temperature and heat, and necessarily so, as the science of thermodynamics could not possibly have developed without first having been able to quantify or measure the temperatures of liquids, gasses, and other substances independently of

From "Bias in Mental Testing", Arthur Jensen, 1980<sup>[8]</sup>  
per [@SilverWulpes](#): Also: Inventing Temperature, Hasok Chang, 2004<sup>[3]</sup>

Data

Measurement

Emergence

Self-Organization

Modeling

Statistical  
Mechanics

Nutshell

References





PoCS  
@pocsvox  
Fundamentals

Data

Measurement

Emergence

Self-Organization

Modeling

Statistical  
Mechanics

Nutshell

References



# Data Angry. Data Smash.

## Data

Measurement

Emergence

Self-Organization

Modeling

Statistical  
Mechanics

Nutshell

References

<http://www.youtube.com/watch?v=4248OpgEAbg?rel=0>









PATHS OF  
 THINKING  
 THAT LEAD  
 TO  
 CERTAIN  
 DESPAIR  
 № 1497700  
 -1497799

---

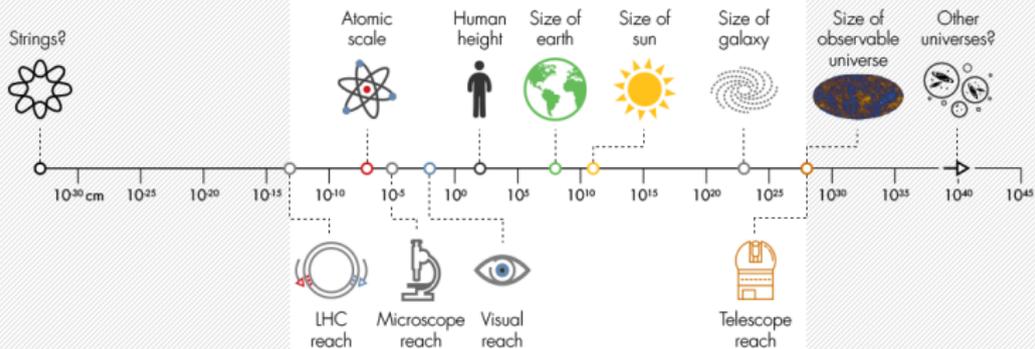
THE DOORS THAT  
 SHOULD NOT BE OPENED

## Limits of testability and happiness in Science:

From A Fight for the soul of Science ↗ in Quanta Magazine (2016/02):

### The Ends of Evidence

Humans can probe the universe over a vast range of scales (white area), but many modern physics theories involve scales outside of this range (grey).



- Data
- Measurement
- Emergence
- Self-Organization
- Modeling
- Statistical Mechanics
- Nutshell
- References



# The Newness of being a Scientist (1833 on):

PoCS  
@pocsvox  
Fundamentals

Google books Ngram Viewer

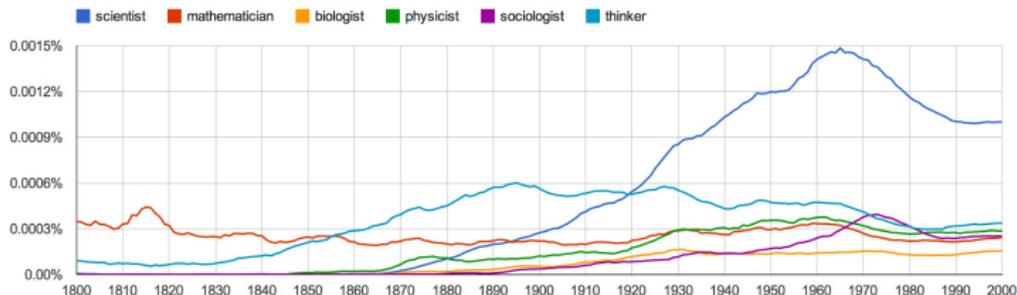
Graph these case-sensitive comma-separated phrases: scientist, mathematician, biologist, physicist, sociologist

between 1800 and 2000 from the corpus English with smoothing of 3

Search lots of books

Share 0

Tweet 0



Data

Measurement

Emergence

Self-Organization

Modeling

Statistical  
Mechanics

Nutshell

References

 Etymology [here](#) 

 “Scientists are the people who ask a question about a phenomenon and proceed to **systematically** go about answering the question themselves. They are by nature curious, creative and well organized.”



Please do not measure complex systems with one number:



- 🧱 This is real —someone having some fun.
- 🧱 Obtained from this tweet. 
- 🧱 Sadness for Buckingham (if Buckingham has no sense of humor).

Data

Measurement

Emergence

Self-Organization

Modeling

Statistical  
Mechanics

Nutshell

References



## The conceptual trapping pit of a single scale:

- ☄ Lure of simplicity: Comparisons and rankings are easy.
- ☄ A single scale measure is very appealing, very hard to resist ... .. and hard to push back against when widely adopted.
- ☄ Examples:
  - ☄ Grade point average (GPA)
  - ☄ College rankings, City rankings, Country rankings, Wine scores, Michelin Guide, Yelp scores, Amazon ratings, ...
  - ☄ Body Mass Index (BMI)
  - ☄ Intelligence Quotient (IQ)<sup>1</sup>
  - ☄ Effective temperature
  - ☄ Price for all things: One dimension of belief
  - ☄ Salary!
  - ☄ stock market valuation for corporations
  - ☄ Complexity of civilizations<sup>[17]</sup>
  - ☄ A 1-d axis for political ideologies (a spatial metaphor trap, thanks France!)



# Personality distributions:



"A Theory of the Emergence, Persistence, and Expression of Geographic Variation in Psychological Characteristics"   
Rentfrow, Gosling, and Potter,  
Perspectives on Psychological Science, **3**,  
339-369, 2008. <sup>[11]</sup>

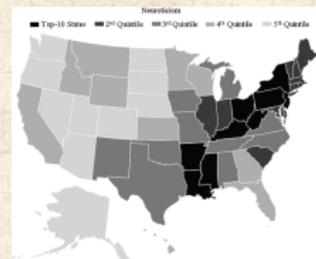
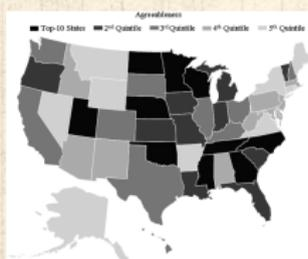
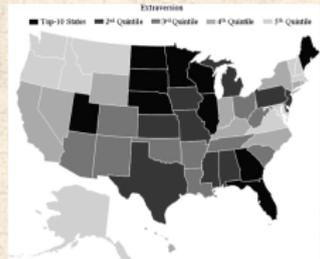
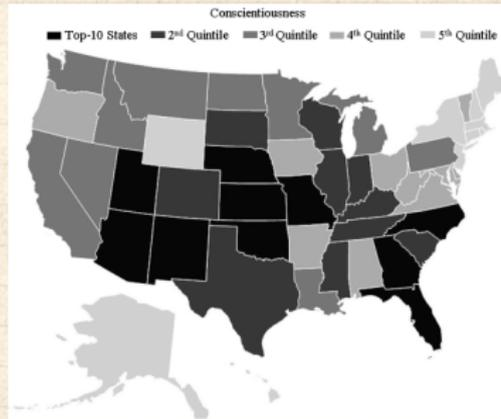
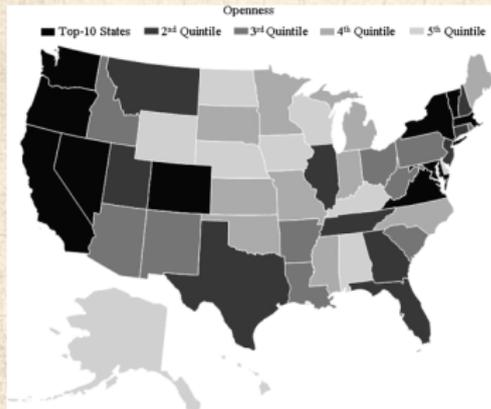
## Five Factor Model (FFM):

-  Extraversion [E]
-  Agreeableness [A]
-  Conscientiousness [C]
-  Neuroticism [N]
-  Openness [O]

"...a robust and widely accepted framework for conceptualizing the structure of personality... Although the FFM is not universally accepted in the field..." <sup>[11]</sup>  
**A concern:** self-reported data. **Bigger concern:** mass manipulation.

Data  
Measurement  
Emergence  
Self-Organization  
Modeling  
Statistical Mechanics  
Nutshell  
References



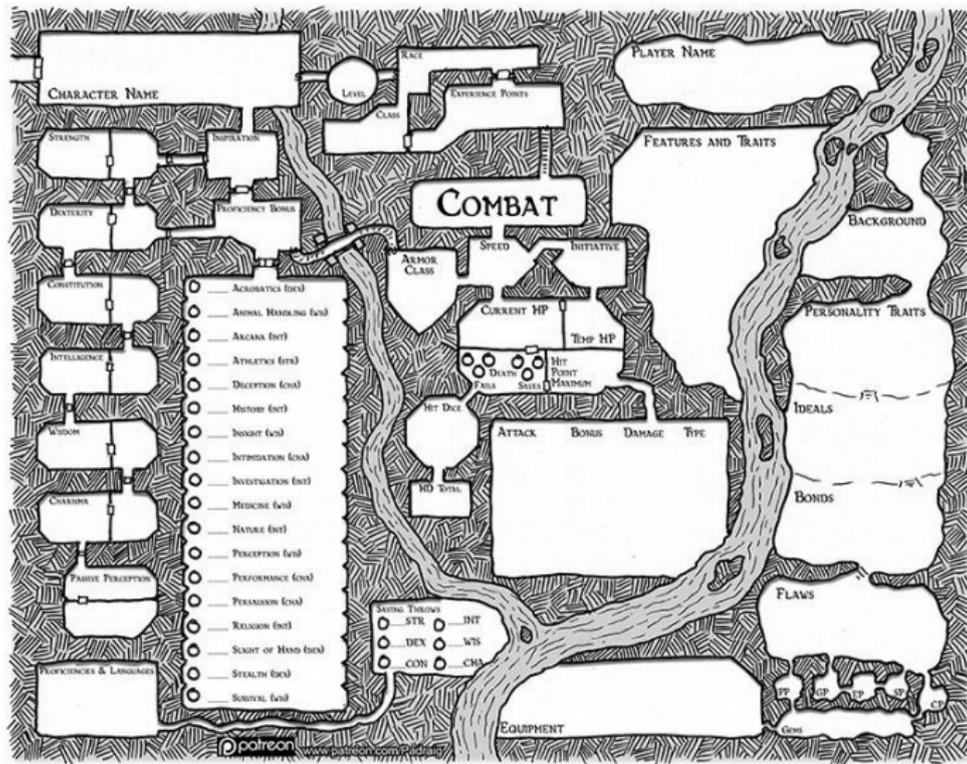


- Data
- Measurement
- Emergence
- Self-Organization
- Modeling
- Statistical Mechanics
- Nutshell
- References



# Dungeons & Dragons' full embrace of complexity:

PoCS  
@pocsvx  
Fundamentals



Data  
Measurement  
Emergence  
Self-Organization  
Modeling  
Statistical  
Mechanics  
Nutshell  
References



From here



# Dungeons & Dragons—Two alignment axes for character:



Law-Chaos  
(vertical) and  
Good-Evil  
(horizontal).



<sup>2</sup>From this [Reddit thread](#), where, naturally, the choices are enthusiastically debated.

# The Boggoracle Speaks:

Data

Measurement

Emergence

Self-Organization

Modeling

Statistical  
Mechanics

Nutshell

References











# Emergence:

PoCS  
@pocsvox  
Fundamentals

## The Wikipedia on Emergence (2006):



"In philosophy, systems theory and the sciences, emergence refers to the way complex systems and patterns arise out of a multiplicity of relatively simple interactions. ... **emergence is central to the physics of complex systems and yet very controversial.**"

## Wikipedia, 2016:

In philosophy, systems theory, science, and art, emergence is a process whereby larger entities arise through interactions among smaller or simpler entities such that the larger entities exhibit properties the smaller/simpler entities do not exhibit.

The philosopher G. H. Lewes first used the word explicitly in 1875.

Data  
Measurement  
Emergence  
Self-Organization  
Modeling  
Statistical  
Mechanics  
Nutshell  
References



# Fireflies $\Rightarrow$ Synchronized Flashes:

PoCS  
@pocsvox  
Fundamentals

Data

Measurement

Emergence

Self-Organization

Modeling

Statistical  
Mechanics

Nutshell

References

Film: Sir David Attenborough, BBC.

Voiceover: Steve Strogatz on Radiolab's Emergence, S1E3 [↗](#)



## Emergence:

Tornadoes, financial collapses, human emotion aren't found in water molecules, dollar bills, or carbon atoms.

## Examples:

-  Fundamental particles  $\Rightarrow$  Life, the Universe, and Everything
-  Genes  $\Rightarrow$  Organisms
-  Neurons etc.  $\Rightarrow$  Brain  $\Rightarrow$  Thoughts
-  People  $\Rightarrow$  Religion, Collective behaviour
-  People  $\Rightarrow$  The Web
-  People  $\Rightarrow$  Language, and rules of language
-  ?  $\Rightarrow$  time; ?  $\Rightarrow$  gravity; ?  $\Rightarrow$  reality.

“The whole is more than the sum of its parts” –Aristotle



# Emergence:

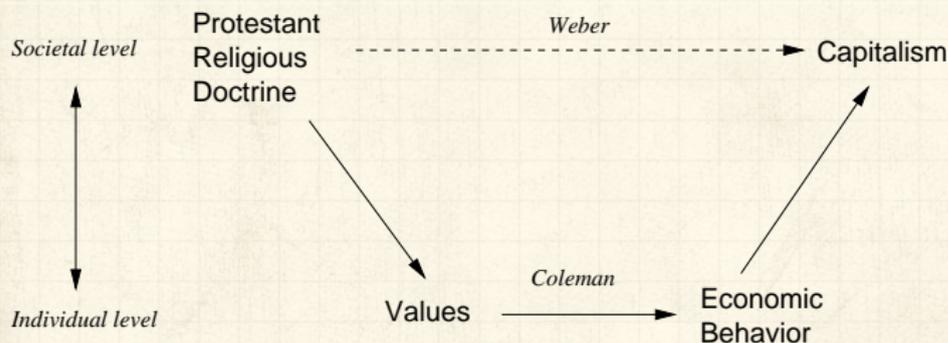
## Friedrich Hayek (Economist/Philosopher/Nobelist):

-  Markets, legal systems, political systems are emergent and not designed.
-  'Taxis' = made order (by God, Sovereign, Government, ...)
-  'Cosmos' = grown order
-  Archetypal limits of **hierarchical** and **decentralized** structures.
-  **Hierarchies** arise once problems are solved. [5]
-  **Decentralized structures** help solve problems.
-  Dewey Decimal System versus tagging.



# Emergence:

## James Coleman in *Foundations of Social Theory*:



Understand macrophenomena arises from microbehavior which in turn depends on macrophenomena. [4]



More on Coleman [here](#) .




## Thomas Schelling ↗ (Economist/Nobelist):



### "Micromotives and Macrobehavior" [14]

-  Segregation [12, 15]
-  Wearing hockey helmets [13]
-  Seating choices

## Vi Hart and Nicky Case's Polygon-themed visualization ↗:



- Data
- Measurement
- Emergence
- Self-Organization
- Modeling
- Statistical Mechanics
- Nutshell
- References

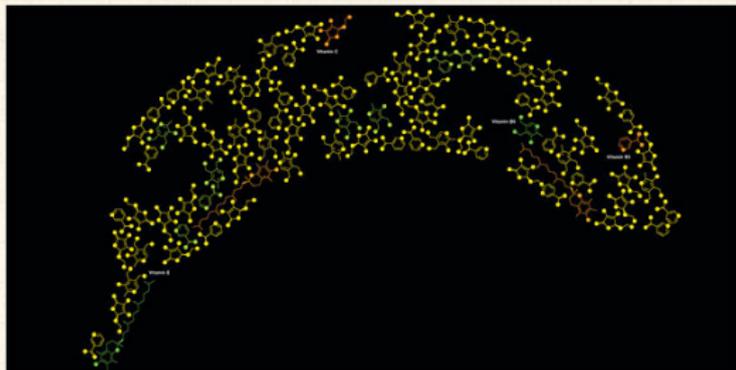


# The emergence of taste:

PoCS  
@pocsvox  
Fundamentals

 Molecules  $\Rightarrow$  Ingredients  $\Rightarrow$  Taste

 See Michael Pollan's [article on nutritionism](#) in the New York Times, January 28, 2007.



[nytimes.com](#)

Data  
Measurement  
Emergence  
Self-Organization  
Modeling  
Statistical  
Mechanics  
Nutshell  
References



## Reductionism and food:

- 🧱 Pollan: “even the simplest food is a hopelessly complex thing to study, a virtual wilderness of chemical compounds, many of which exist in complex and dynamic relation to one another...”
- 🧱 “So ... break the thing down into its component parts and study those one by one, even if that means ignoring complex interactions and contexts, as well as the fact that the whole may be more than, or just different from, the sum of its parts. This is what we mean by reductionist science.”

Data  
Measurement  
Emergence  
Self-Organization  
Modeling  
Statistical  
Mechanics  
Nutshell  
References



# Reductionism

- “people don't eat nutrients, they eat foods, and foods can behave very differently than the nutrients they contain.”
- Studies suggest diets high in fruits and vegetables help prevent cancer.
- So... find the nutrients responsible and eat more of them
- But “in the case of **beta carotene ingested as a supplement**, scientists have discovered that it actually **increases the risk of certain cancers**.  
Oops.”



# Reductionism

## Thyme's known antioxidants:

4-Terpineol, alanine, anethole, apigenin, ascorbic acid, beta carotene, caffeic acid, camphene, carvacrol, chlorogenic acid, chrysoeriol, eriodictyol, eugenol, ferulic acid, gallic acid, gamma-terpinene isochlorogenic acid, isoeugenol, isothymonin, kaempferol, labiatic acid, lauric acid, linalyl acetate, luteolin, methionine, myrcene, myristic acid, naringenin, oleanolic acid, p-coumaric acid, p-hydroxy-benzoic acid, palmitic acid, rosmarinic acid, selenium, tannin, thymol, tryptophan, ursolic acid, vanillic acid.



[cnn.com]

Data

Measurement

Emergence

Self-Organization

Modeling

Statistical  
Mechanics

Nutshell

References



# Reductionism

PoCS  
@pocsvox  
Fundamentals

“It would be great to know how this all works, but **in the meantime** we can enjoy thyme in the knowledge that it probably doesn't do any harm (since people have been eating it forever) and that it may actually do some good (since people have been eating it forever) and that even if it does nothing, we like the way it tastes.”

Gulf between theory and practice (see baseball and bumblebees).

Data  
Measurement  
Emergence  
Self-Organization  
Modeling  
Statistical  
Mechanics  
Nutshell  
References



# This is a Collateralized Debt Obligation:


PoCS  
@pocsvox  
Fundamentals



Data  
Measurement  
Emergence  
Self-Organization  
Modeling  
Statistical  
Mechanics  
Nutshell  
References



☰ "The Universe is made of stories, not of atoms."



Data  
Measurement  
Emergence  
Self-Organization  
Modeling  
Statistical  
Mechanics  
Nutshell  
References


☰ From "The Speed of Darkness" (1968) by Muriel Rukeyser ↗

☰ Quoted by Metatron in Supernatural, Meta Fiction, S9E18.



# (Sir Terry) Pratchett's Narrativium

PoCS  
@pocsvox  
Fundamentals



 "The most common element on the disc, although not included in the list of the standard five: earth, fire, air, water and surprise. It ensures that everything runs properly as a story."

 "A little narrativium goes a long way: the simpler the story, the better you understand it. Storytelling is the opposite of reductionism: 26 letters and some rules of grammar are no story at all."

Data  
Measurement  
Emergence  
Self-Organization  
Modeling  
Statistical  
Mechanics  
Nutshell  
References



## Higher complexity:

- Many system scales (or levels) that interact with each other.
- Potentially much harder to explain/understand.

## Even mathematics: [6]



Gödel's Theorem ↗:  
we can't prove every  
theorem that's true

...



"Gödel, Escher, Bach" [7]

- Suggests a **strong form of emergence**: Some phenomena cannot be analytically deduced from elementary aspects of a system.



# Emergence:

PoCS  
@pocsvox  
Fundamentals

Roughly speaking, there are **two types** of **emergence**:

## I. Weak emergence:

System-level phenomena is different from that of its constituent parts yet can be connected theoretically.

## II. Strong emergence:

System-level phenomena fundamentally cannot be deduced from how parts interact.

Data  
Measurement  
Emergence  
Self-Organization  
Modeling  
Statistical  
Mechanics  
Nutshell  
References



# Emergence:

Data

Measurement

Emergence

Self-Organization

Modeling

Statistical  
Mechanics

Nutshell

References


- ☰ Reductionist techniques can explain weak emergence.
- ☰ Magic explains strong emergence. [2]
- ☰ But: maybe magic should be interpreted as an inscrutable yet real mechanism that cannot ever be simply described.
- ☰ Gulp.







Listen to Steve Strogatz, Hod Lipson, and Michael Schmidt (Cornell) in the last piece [↗](#) (11:16) on Radiolab's show 'Limits' [↗](#) (April 5, 2010).



(El Bibliomata/flickr)

**Dr. Steve Strogatz** wonders if we've reached the limits of human scientific understanding, and should soon turn the reins of research over to robots. Cold, calculating robots. Then, **Dr. Hod Lipson** and **Michael Schmidt** walk us through the workings of a revolutionary computer program that they developed—a program that can deduce mathematical relationships in nature, through simple observation. The catch? As **Dr. Gurof Suel** explains, the program gives answers to complex biological questions that we humans have yet to ask, or even to understand.

**TAGS:** mind bending

Pair with some slow tv [↗](#)

Bonus: Mike Schmidt's talk on Eureka [↗](#) at UVM's 2011 TEDx event "Big Data, Big Stories." [↗](#)

Data  
Measurement  
Emergence  
Self-Organization  
Modeling  
Statistical Mechanics  
Nutshell  
References



“Self-organization  is a process in which the internal organization of a system, normally an open system, increases in complexity without being guided or managed by an outside source.” (also: Self-assembly)

## Examples:

-  Molecules/Atoms liking each other →  
Gases, liquids, and solids.
-  Spin alignment → Magnetization.
-  Protein folding.
-  Imitation → Herding, flocking, mobs, ...

Fundamental question: how likely is ‘complexification’?



## Tools and techniques:

- ⊞ Differential equations, difference equations, linear algebra, stochastic models.
- ⊞ Statistical techniques for comparisons and descriptions.
- ⊞ Methods from statistical mechanics and computer science.
- ⊞ Machine learning (but beware the black box).
- ⊞ Computer modeling, everything from
  - ⊞ Artisanal toy models
  - ⊞ to kitchen sink models.

## Key advance (more soon):

- ⊞ Representation of complex interaction patterns as complex networks.
- ⊞ The driver: **Massive amounts of Data**




# Rather silly but great example of real science:

"How Cats Lap: Water Uptake by *Felis catus*" ↗  
Reis et al., *Science*, 2010.

## A Study of Cat Lapping

Adult cats and dogs are unable to create suction in their mouths and must use their tongues to drink. A dog will scoop up liquid with the back of its tongue, but a cat will only touch the surface with the smooth tip of its tongue and pull a column of liquid into its mouth.



Source: Science

THE NEW YORK TIMES; IMAGES FROM VIDEO BY ROMAN STOCKER, SUNGHWAN JUNG, JEFFREY M. ARISTOFF AND PEDRO M. REIS

Amusing interview here ↗

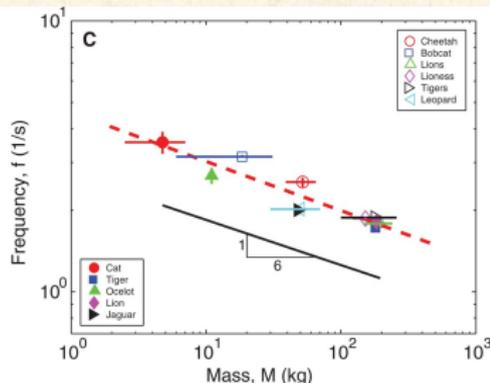





## Another great, great moment in scaling:

$$f \sim M^{-1/6}$$

The balance of inertia and gravity yields a prediction for the lapping frequency of other felines. Assuming isometry within the Felidae family (i.e., that lapping height  $H$  scales linearly with tongue width  $R$  and animal mass  $M$  scales as  $R^3$ ), the finding that  $Fr^*$  is of order one translates to the prediction  $f \sim R^{-1/2} \sim M^{-1/6}$ . Isometry or marginally positive allometry among the Felidae has been demonstrated for skull (20, 21) and limb bones (22). Although variability by function can lead to departures from isometry in interspecific scalings (23), reported variations within the Felidae (23, 24) only minimally affect the predicted scaling  $f \sim M^{-1/6}$ . We tested this  $-1/6$  power-law dependence by measuring the lapping frequency for eight species of felines, from videos acquired at the Zoo New England or available on YouTube (16). The lapping frequency was observed to decrease with animal mass as  $f = 4.6 M^{-0.181 \pm 0.024}$  ( $f$  in  $s^{-1}$ ,  $M$  in kg) (Fig. 4C), close to the predicted  $M^{-1/6}$ . This close agreement suggests that the domestic cat's inertia- and gravity-controlled lapping mechanism is conserved among felines.



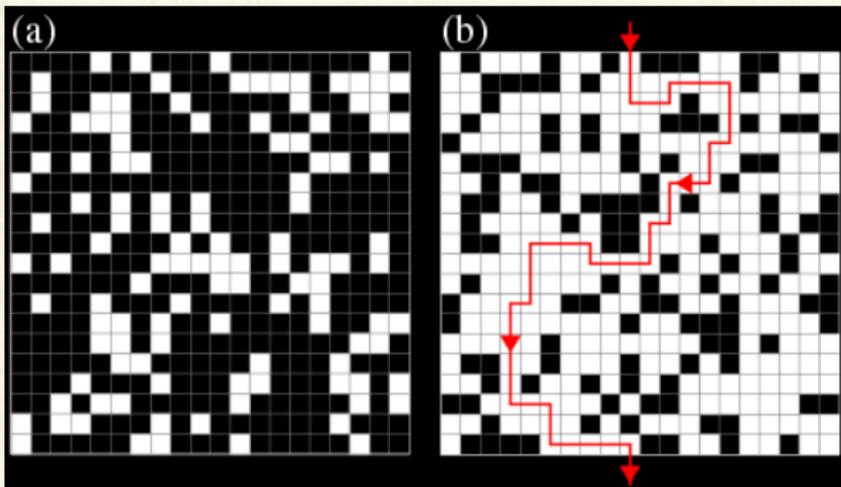




 Statistical Mechanics is “a science of collective behavior.”

 Simple rules give rise to collective phenomena.

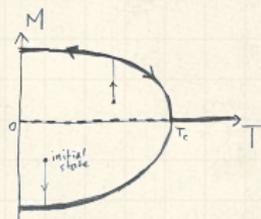
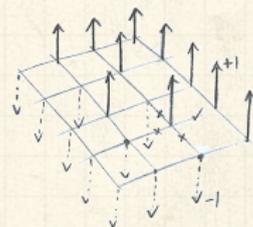
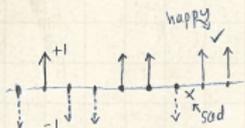
Percolation: 



Snared from Michael Gastner's page on percolation [no longer online]



# The Ising Model of a ferromagnet:



Each atom is assumed to have a local spin that can be **up** or **down**:  
 $S_i = \pm 1$ .



Spins are assumed to be arranged on a lattice.



In isolation, spins like to align with each other.



Increasing temperature breaks these alignments.



The drosophila of statistical mechanics.



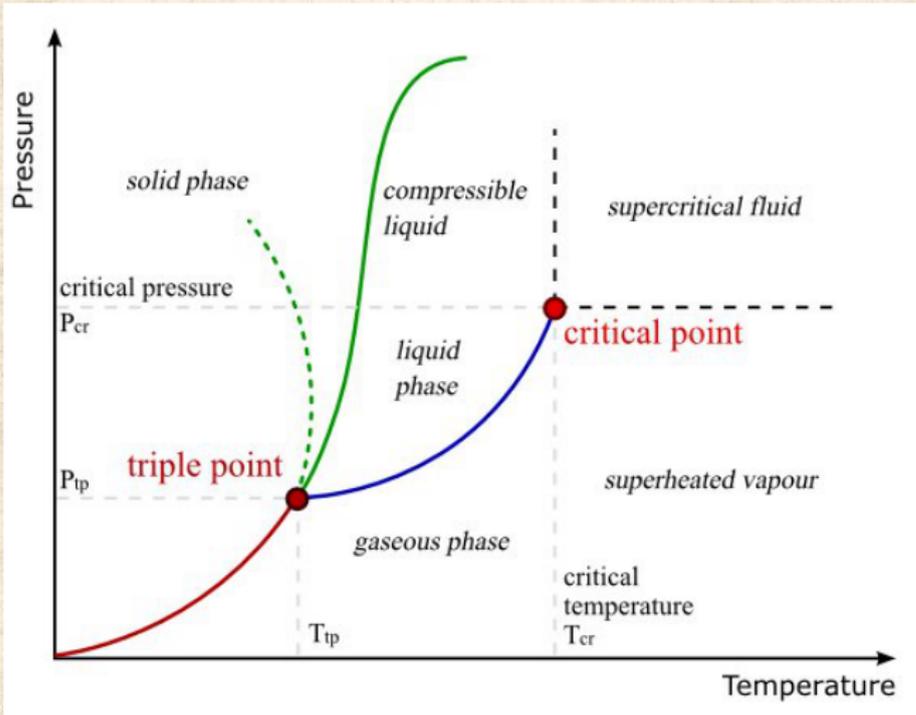
Criticality: Power-law distributions at critical points.



Example 2-d Ising model simulation:

<https://mattbierbaum.github.io/ising.js/>

# Phase diagrams



- Data
- Measurement
- Emergence
- Self-Organization
- Modeling
- Statistical Mechanics
- Nutshell
- References



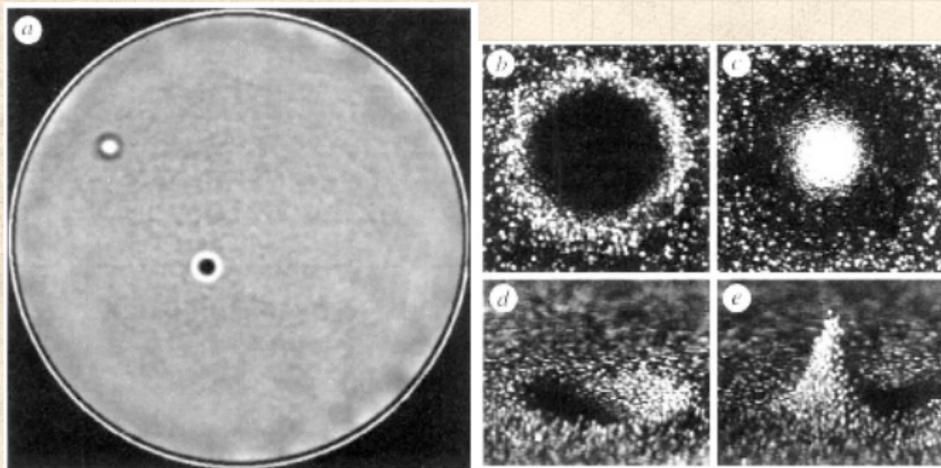
Qualitatively distinct macro states.



# Phase diagrams

PoCS  
@pocsvox  
Fundamentals

Oscillons, bacteria, traffic, snowflakes, ...

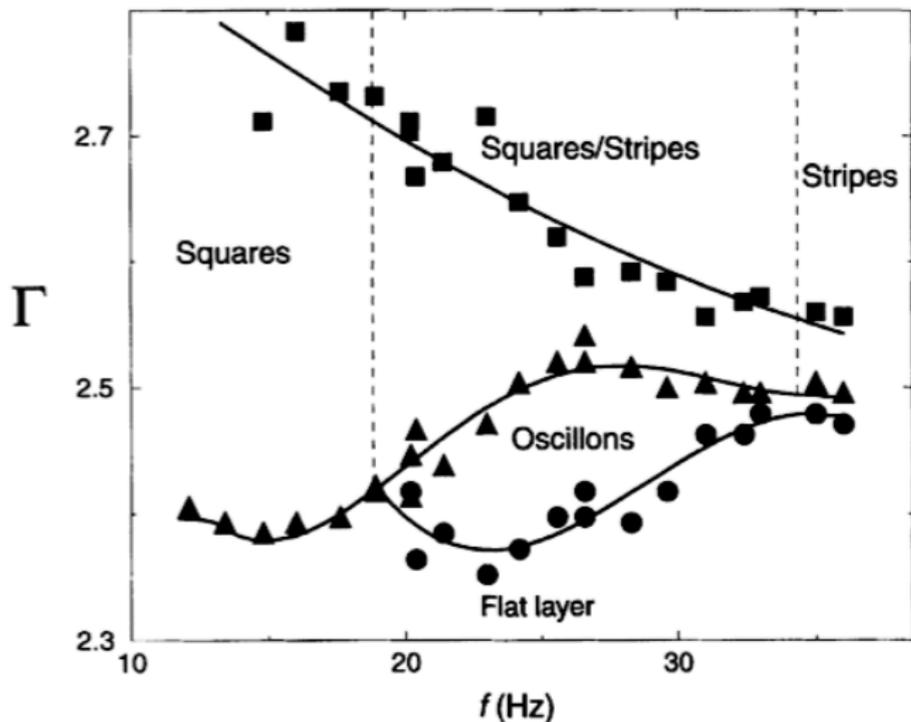


Umbanhowar et al., *Nature*, 1996<sup>[18]</sup>

Data  
Measurement  
Emergence  
Self-Organization  
Modeling  
Statistical  
Mechanics  
Nutshell  
References




# Phase diagrams



- Data
- Measurement
- Emergence
- Self-Organization
- Modeling
- Statistical Mechanics
- Nutshell
- References



# Phase diagrams



- Data
- Measurement
- Emergence
- Self-Organization
- Modeling
- Statistical Mechanics
- Nutshell
- References



$W_0$  = initial wetness,  $S_0$  = initial nutrient supply  
<http://math.arizona.edu/~lega/HydroBact.html>



## Analytic issues:

-  1-d: simple (Ising & Lenz, 1925)
-  2-d: hard (Onsager, 1944)
-  3-d: extremely hard...
-  4-d and up: simple.

 See lower and upper critical dimension  in statistical physics.

 Also: Curse and Blessing of Dimensionality 

- Data
- Measurement
- Emergence
- Self-Organization
- Modeling
- Statistical Mechanics
- Nutshell
- References



## Historical surprise:

- Origins of Statistical Mechanics are in the studies of people... (Maxwell and co.)
- Now physicists are using their techniques to study everything else including people...
- See Philip Ball's "Critical Mass" <sup>[1]</sup>

## Beyond Statistical Mechanics:

- Analytic approaches have their limits, especially in evolutionary, algorithm-rich systems.
- Algorithmic methods and simulation techniques will continue to rise in importance.



🧱 The central concepts **Complexity** and **Emergence** are reasonably well defined.

🧱 There is no general theory of Complex Systems.

🧱 But the problems exist...

Complex (Adaptive) Systems abound...

🧱 And the observation of Universality ↗ of dynamical systems, statistical mechanics, and other quantitative areas means not everything is special and different.

🧱 Framing from the Manifesto: Science's focus is moving to Complex Systems **because it finally can.**

🧱 We use whatever tools we need.

🧱 Science  $\simeq$  Describe + Explain.

Data

Measurement

Emergence

Self-Organization

Modeling

Statistical  
Mechanics

Nutshell

References



# References I

- [1] P. Ball.  
Critical Mass: How One Thing Leads to Another.  
Farra, Straus, and Giroux, New York, 2004.
- [2] M. A. Bedau.  
Weak emergence.  
In J. Tomberlin, editor, Philosophical Perspectives:  
Mind, Causation, and World, volume 11, pages  
375–399. Blackwell, Malden, MA, 1997. [pdf](#) ↗
- [3] H. Chang.  
Inventing temperature: Measurement and  
scientific progress.  
Oxford University Press, 2004.
- [4] J. S. Coleman.  
Foundations of Social Theory.  
Belknap Press, Cambridge, MA, 1994.



# References II

- [5] P. S. Dodds, D. J. Watts, and C. F. Sabel.  
Information exchange and the robustness of  
organizational networks.  
[Proc. Natl. Acad. Sci., 100\(21\):12516–12521, 2003.](#)  
[pdf](#) 
- [6] R. Foote.  
Mathematics and complex systems.  
[Science, 318:410–412, 2007.](#) [pdf](#) 
- [7] D. R. Hofstadter.  
[Gödel, Escher, Bach.](#)  
Vintage Books, New York, 1980.
- [8] A. R. Jensen.  
[Bias in mental testing.](#)  
ERIC, 1980.



- [9] J.-B. Michel, Y. K. Shen, A. P. Aiden, A. Veres, M. K. Gray, The Google Books Team, J. P. Pickett, D. Hoiberg, D. Clancy, P. Norvig, J. Orwant, S. Pinker, M. A. Nowak, and E. A. Lieberman.

Quantitative analysis of culture using millions of digitized books.

[Science Magazine](#), 331:176–182, 2011. [pdf](#) 

- [10] E. A. Pechenick, C. M. Danforth, and P. S. Dodds. Characterizing the Google Books corpus: Strong limits to inferences of socio-cultural and linguistic evolution.

[PLoS ONE](#), 10:e0137041, 2015. [pdf](#) 



# References IV

- [11] P. J. Rentfrow, S. D. Gosling, and J. Potter.  
A theory of the emergence, persistence, and  
expression of geographic variation in  
psychological characteristics.  
[Perspectives on Psychological Science, 3:339–369,  
2008. pdf](#)
- [12] T. C. Schelling.  
Dynamic models of segregation.  
[J. Math. Sociol., 1:143–186, 1971. pdf](#)
- [13] T. C. Schelling.  
Hockey helmets, concealed weapons, and  
daylight saving: A study of binary choices with  
externalities.  
[J. Conflict Resolut., 17:381–428, 1973. pdf](#)



# References V

- [14] T. C. Schelling.  
Micromotives and Macrobehavior.  
Norton, New York, 1978.
- [15] T. C. Schelling.  
Some fun, thirty-five years ago.  
In L. Tesfatsion and K. L. Judd, editors, Handbook  
of Computational Economics, volume 2, pages  
1639–1644. Elsevier, 2006. [pdf](#) 
- [16] D. Sobel.  
Longitude: The True Story of a Lone Genius Who  
Solved the Greatest Scientific Problem of His  
Time.  
Bloomsbury Publishing, US, 2007.



- [17] P. Turchin, T. E. Currie, H. Whitehouse, P. François, K. Feeney, D. Mullins, D. Hoyer, C. Collins, S. Grohmann, P. Savage, et al. Quantitative historical analysis uncovers a single dimension of complexity that structures global variation in human social organization. [Proceedings of the National Academy of Sciences](#), 115:E144–E151, 2018. [pdf](#) 
- [18] P. B. Umbanhowar, F. Melo, and H. L. Swinney. Localized excitations in a vertically vibrated granular layer. [Nature](#), 382:793–6, 1996. [pdf](#) 

