Data from our man Zipf

Principles of Complex Systems | @pocsvox CSYS/MATH 300, Fall, 2015 | #FallPoCS2015

Prof. Peter Dodds | @peterdodds

Dept. of Mathematics & Statistics | Vermont Complex Systems Center Vermont Advanced Computing Core | University of Vermont









UNIVERSITY

VERMONT













Licensed under the Creative Commons Attribution-NonCommercial-ShareAlike 3.0 License.

PoCS | @pocsvox

Data from our
man Zipf

Zipf in brief

Zipfian empirics

Yet more Zipfian Empirics







These slides are brought to you by:



PoCS | @pocsvox

Data from our
man Zipf

Zipf in brief

Zipfian empirics
Yet more Zipfian







Outline

Zipf in brief

Zipfian empirics

Yet more Zipfian Empirics

References

PoCS | @pocsvox Data from our man Zipf

Zipf in brief

Zipfian empirics

Yet more Zipfian

Empiries







In brief:

- ► Zipf (1902–1950) was a linguist at Harvard, specializing in Chinese languages.
- Unusual passion for statistical analysis of texts.
- ▶ Studied human behavior much more generally ...

Zipf's masterwork:

- "Human Behavior and the Principle of Least Effort" Addison-Wesley, 1949 Cambridge, MA^[2]
- ▶ Bonus field of study: Glottometrics. ☑
- ▶ Bonus 'word' word: Glossolalia. 🗗

PoCS | @pocsvox

Data from our
man Zipf

Zipf in brief

Zipfian empirics

Yet more Zipfian Empirics







In brief:

- ► Zipf (1902–1950) was a linguist at Harvard, specializing in Chinese languages.
- Unusual passion for statistical analysis of texts.
- ▶ Studied human behavior much more generally ...

Zipf's masterwork:

- "Human Behavior and the Principle of Least Effort" Addison-Wesley, 1949 Cambridge, MA^[2]
- ▶ Bonus field of study: Glottometrics. ☑
- ▶ Bonus 'word' word: Glossolalia. 🗗

PoCS | @pocsvox

Data from our
man Zipf

Zipf in brief

Zipfian empirics

Yet more Zipfian Empirics







In brief:

- ► Zipf (1902–1950) was a linguist at Harvard, specializing in Chinese languages.
- Unusual passion for statistical analysis of texts.
- Studied human behavior much more generally ...

Zipf's masterwork:

- "Human Behavior and the Principle of Least Effort" Addison-Wesley, 1949 Cambridge, MA^[2]
- ▶ Bonus field of study: Glottometrics. ☑
- ▶ Bonus 'word' word: Glossolalia. 🗗

PoCS | @pocsvox

Data from our
man Zipf

Zipf in brief

Zipfian empirics

Yet more Zipfian Empirics





In brief:

- ► Zipf (1902–1950) was a linguist at Harvard, specializing in Chinese languages.
- Unusual passion for statistical analysis of texts.
- Studied human behavior much more generally ...

Zipf's masterwork:

- "Human Behavior and the Principle of Least Effort" Addison-Wesley, 1949 Cambridge, MA^[2]
- ▶ Bonus field of study: Glottometrics. ☑
- ▶ Bonus 'word' word: Glossolalia. 🗗

PoCS | @pocsvox

Data from our
man Zipf

Zipf in brief

Zipfian empirics

Yet more Zipfian Empirics







In brief:

- ► Zipf (1902–1950) was a linguist at Harvard, specializing in Chinese languages.
- Unusual passion for statistical analysis of texts.
- Studied human behavior much more generally ...

Zipf's masterwork:

- "Human Behavior and the Principle of Least Effort" Addison-Wesley, 1949 Cambridge, MA^[2]
- ▶ Bonus field of study: Glottometrics. ☑
- ▶ Bonus 'word' word: Glossolalia. 🗗

PoCS | @pocsvox
Data from our
man Zipf

Zipf in brief

Zipfian empirics

Yet more Zipfian Empirics





In brief:

- ► Zipf (1902–1950) was a linguist at Harvard, specializing in Chinese languages.
- Unusual passion for statistical analysis of texts.
- Studied human behavior much more generally ...

Zipf's masterwork:

- "Human Behavior and the Principle of Least Effort" Addison-Wesley, 1949 Cambridge, MA^[2]
- ▶ Bonus field of study: Glottometrics. ☑
- ▶ Bonus 'word' word: Glossolalia. 🗹

PoCS | @pocsvox
Data from our
man Zipf

Zipf in brief

Zipfian empirics

Yet more Zipfian Empirics





Human Behavior/Principle of Least Effort:

PoCS | @pocsvox

Data from our
man Zipf

Zipf in brief

Zipfian empirics

Yet more Zipfian Empirics

References

From the Preface—

Nearly twenty-five years ago it occurred to me that we might gain considerable insight into the mainsprings of human behavior if we viewed it purely as a natural phenomenon like everything else in the universe, ...

And-

... the expressed purpose of this book is to establish The Principle of Least Effort as the primary principle that governs our entire individual and collective behavior ...





Human Behavior/Principle of Least Effort:

PoCS | @pocsvox
Data from our
man Zipf

From the Preface—

Nearly twenty-five years ago it occurred to me that we might gain considerable insight into the mainsprings of human behavior if we viewed it purely as a natural phenomenon like everything else in the universe, ...

Zipf in brief

Zipfian empirics

Yet more Zipfian Empirics

References

And—

... the expressed purpose of this book is to establish The Principle of Least Effort as the primary principle that governs our entire individual and collective behavior ...





The Principle of Least Effort:

PoCS | @pocsvox Data from our man Zipf

Zipf's framing (p. 1):

"... a person in solving his immediate problems will view these against the background of his probable future problems as estimated by himself."

Zipf in brief

Zipfian empirics

Yet more Zipfian







The Principle of Least Effort:

PoCS | @pocsvox

Data from our
man Zipf

Zipf's framing (p. 1):

"... a person in solving his immediate problems will view these against the background of his probable future problems as estimated by himself."

"... he will strive ... to minimize the *total work* that he must expend in solving *both* his immediate problems *and* his probable future problems."

"[he will strive to] minimize the *probable average rate of his work-expenditure...*"

Zipf in brief

Zipfian empirics

Yet more Zipfian Empirics







The Principle of Least Effort:

Data from our man Zipf

Zipf's framing (p. 1):

"... a person in solving his immediate problems will view these against the background of his probable future problems as estimated by himself."

"... he will strive ... to minimize the total work that he must expend in solving both his immediate problems and his probable future problems."

"[he will strive to] minimize the probable average rate of his work-expenditure..."

Zipf in brief

Zipfian empirics

Yet more Zipfian







Rampaging research

Within Human Behavior and the Principle of Least Effort:

- ▶ City sizes
- # retail stores in cities
- # services (barber shops, beauty parlors, cleaning, ...)
- # people in occupations
- # one-way trips in cars and trucks vs. distance

- # new items by dateline
- weight moved between cities by rail
- # telephone messages between cities
- # people moving vs. distance
- # marriages vs. distance

▶ Observed general dependency of 'interactions' between cities A and B on $P_A P_B / D_{AB}$ where P_A and P_B are population size and D_{AB} is distance between A and B

PoCS | @pocsvox Data from our man Zipf

Zipf in brief

Zipfian empirics

Yet more Zipfian Empirics







Rampaging research

Within Human Behavior and the Principle of Least Effort:

- City sizes
- # retail stores in cities
- # services (barber shops, beauty parlors, cleaning, ...)
- # people in occupations
- # one-way trips in cars and trucks vs. distance

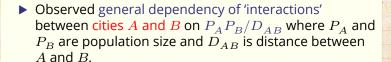
- # new items by dateline
- weight moved between cities by rail
- # telephone messages between cities
- # people moving vs. distance
- # marriages vs. distance

PoCS | @pocsvox Data from our man Zipf

Zipf in brief

Zipfian empirics
Yet more Zipfian

impirics







Rampaging research

Within Human Behavior and the Principle of Least Effort:

- ▶ City sizes
- # retail stores in cities
- # services (barber shops, beauty parlors, cleaning, ...)
- # people in occupations
- # one-way trips in cars and trucks vs. distance

- # new items by dateline
- weight moved between cities by rail
- # telephone messages between cities
- # people moving vs. distance
- # marriages vs. distance

PoCS | @pocsvox Data from our man Zipf

Zipf in brief

Zipfian empirics
Yet more Zipfian

References





▶ Observed general dependency of 'interactions' between cities A and B on $P_A P_B / D_{AB}$ where P_A and P_B are population size and D_{AB} is distance between A and B. \Rightarrow 'Gravity Law.'

▶ vocabulary balance: $f \sim r^{-1} \rightarrow r \cdot f \sim \text{constant}$ (f = frequency, r = rank).

TABLE 2-1

Arbitrary Ranks with Frequencies	s
in James Joyce's Ulysses	
(Hanley Index)	

(Hanley Index)				
I Rank (r)	II Frequency (f)	Product of I and II (r × f = C)	IV Theoretical Length of Ulysses (C × 10)	
10	2,653	26,530	265,500	
20	1,311	26,220	262,200	
30	926	27,780	277,800	
40	717	28,680	286,800	
50	556	27,800	278,800	
100	265	26,500	265,000	
200	133	26,600	266,000	
300	84	25,200	252,000	
400	62	24,800	248,000	
500	50	25,000	250,000	
 1,000	26	26,000	260,000	
2,000	12	24,000	240,000	
3,000	8	24,000	240,000	
4,000	6	24,000	240,000	
5,000	5	25,000	250,000	
10,000	2	20,000	200,000	
20,000	1	20,000	200,000	
29,899	1	29,899	298,990	

PoCS | @pocsvox Data from our man Zipf

Zipf in brief

Zipfian empirics Yet more Zipfian







• $f \sim r^{-1}$ for word frequency:

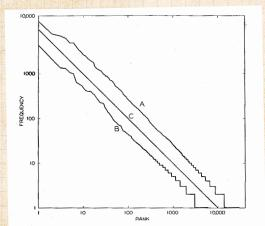


Fig. 2-1. The rank-frequency distribution of words. (A) The James Joyce data; (B) the Eldridge data; (C) ideal curve with slope of negative unity.

PoCS | @pocsvox

Data from our
man Zipf

Zipf in brief

Zipfian empirics
Yet more Zipfian







Forces of Unification and Diversification:

- ▶ Easiest for the speaker to use just one word.
- ➤ Zipf uses the analogy of tools: one tool for all tasks.
- Optimal for listener if all pieces of information correspond to different words (or morphemes)
- ► Analogy: a specialized tool for every task.

- ➤ Zipf thereby argues for a tension that should lead to an uneven distribution of word usage.
- ▶ No formal theory beyond this... (more later [1])

PoCS | @pocsvox

Data from our
man Zipf

Zipf in brief

Zipfian empirics
Yet more Zipfian

Empirics





Forces of Unification and Diversification:

- ▶ Easiest for the speaker to use just one word.
- Zipf uses the analogy of tools: one tool for all tasks.
- Optimal for listener if all pieces of information correspond to different words (or morphemes)
- ► Analogy: a specialized tool for every task.

- ➤ Zipf thereby argues for a tension that should lead to an uneven distribution of word usage.
- ▶ No formal theory beyond this... (more later [1])

PoCS | @pocsvox

Data from our
man Zipf

Zipf in brief

Zipfian empirics
Yet more Zipfian

Empirics







Forces of Unification and Diversification:

- ► Easiest for the speaker to use just one word.
- Zipf uses the analogy of tools: one tool for all tasks.
- Optimal for listener if all pieces of information correspond to different words (or morphemes).
- ► Analogy: a specialized tool for every task.

- ➤ Zipf thereby argues for a tension that should lead to an uneven distribution of word usage.
- ▶ No formal theory beyond this... (more later [1])

PoCS | @pocsvox

Data from our
man Zipf

Zipf in brief

Zipfian empirics

Yet more Zipfian







Forces of Unification and Diversification:

- ▶ Easiest for the speaker to use just one word.
 - ► Encoding is simple but decoding is hard
- Zipf uses the analogy of tools: one tool for all tasks.
- Optimal for listener if all pieces of information correspond to different words (or morphemes).
- ► Analogy: a specialized tool for every task.

- ➤ Zipf thereby argues for a tension that should lead to an uneven distribution of word usage.
- ▶ No formal theory beyond this... (more later [1])

PoCS | @pocsvox

Data from our
man Zipf

Zipf in brief

Zipfian empirics
Yet more Zipfian







Forces of Unification and Diversification:

- ▶ Easiest for the speaker to use just one word.
 - ► Encoding is simple but decoding is hard
- Zipf uses the analogy of tools: one tool for all tasks.
- Optimal for listener if all pieces of information correspond to different words (or morphemes).
- Analogy: a specialized tool for every task.
 - Decoding is simple but encoding is hard
- ➤ Zipf thereby argues for a tension that should lead to an uneven distribution of word usage.
- ▶ No formal theory beyond this... (more later [1])

PoCS | @pocsvox

Data from our
man Zipf

Zipf in brief

Zipfian empirics
Yet more Zipfian

D-6----







Forces of Unification and Diversification:

- ▶ Easiest for the speaker to use just one word.
 - ► Encoding is simple but decoding is hard
- Zipf uses the analogy of tools: one tool for all tasks.
- Optimal for listener if all pieces of information correspond to different words (or morphemes).
- Analogy: a specialized tool for every task.
 - ▶ Decoding is simple but encoding is hard
- ➤ Zipf thereby argues for a tension that should lead to an uneven distribution of word usage.
- ▶ No formal theory beyond this... (more later [1])

PoCS | @pocsvox
Data from our
man Zipf

Zipf in brief

Zipfian empirics
Yet more Zipfian







Forces of Unification and Diversification:

- ▶ Easiest for the speaker to use just one word.
 - Encoding is simple but decoding is hard
- Zipf uses the analogy of tools: one tool for all tasks.
- Optimal for listener if all pieces of information correspond to different words (or morphemes).
- Analogy: a specialized tool for every task.
 - ► Decoding is simple but encoding is hard
- ➤ Zipf thereby argues for a tension that should lead to an uneven distribution of word usage.
- ▶ No formal theory beyond this... (more later [1])

PoCS | @pocsvox

Data from our
man Zipf

Zipf in brief

Zipfian empirics
Yet more Zipfian







Forces of Unification and Diversification:

- ▶ Easiest for the speaker to use just one word.
 - Encoding is simple but decoding is hard
- Zipf uses the analogy of tools: one tool for all tasks.
- Optimal for listener if all pieces of information correspond to different words (or morphemes).
- Analogy: a specialized tool for every task.
 - ► Decoding is simple but encoding is hard
- ➤ Zipf thereby argues for a tension that should lead to an uneven distribution of word usage.
- ▶ No formal theory beyond this... (more later [1])

PoCS | @pocsvox

Data from our
man Zipf

Zipf in brief

Zipfian empirics

Yet more Zipfian
Empirics







Number of meanings $m_r \propto f_r^{1/2}$ where r is rank and f_r is frequency.

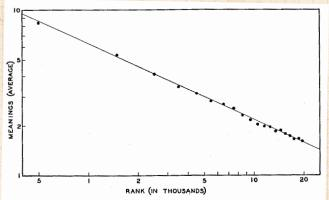


Fig. 2-2. The meaning-frequency distribution of words.

PoCS | @pocsvox

Data from our
man Zipf

Zipf in brief

Zipfian empirics
Yet more Zipfian





Article length in the Encyclopedia Britannica:

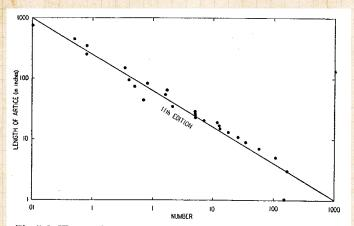


Fig. 5-3. The number of different articles of like length in samples of the 11th edition of the Encyclopaedia Britannica. Lengths in inches.

• (?) slope of -3/5 corresponds to $\gamma = 5/3$.

PoCS | @pocsvox

Data from our
man Zipf

Zipf in brief

Zipfian empirics

Yet more Zipfian
Empirics







Population size of districts:

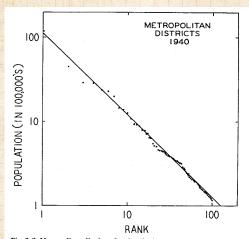


Fig. 9-2. Metropolitan districts. One hundred largest in the U. S. A. in 1940, ranked in the order of decreasing population size.

 $ightharpoonup \alpha = 1$ corresponds to $\gamma = 1 + 1/\alpha = 2$.

PoCS | @pocsvox

Data from our
man Zipf

Zipf in brief

Zipfian empirics
Yet more Zipfian





Number of employees in organizations

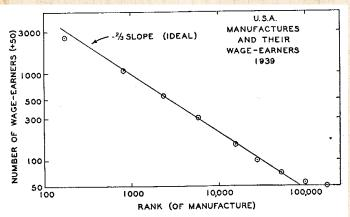


Fig. 9-8. Manufactures and their wage earners in the U. S. A. in 1939, with the manufactures ranked in the order of their decreasing number of wage earners.

 $ightharpoonup \alpha = 2/3$ corresponds to $\gamma = 1 + 1/\alpha = 5/2$.

PoCS | @pocsvox

Data from our
man Zipf

Zipf in brief

Zipfian empirics
Yet more Zipfian
Empirics





- \blacktriangleright # news items as a function of population P_2 of location in the Chicago Tribune
- \blacktriangleright D = distance, P_1 = Chicago's population
- ► Solid line = +1 exponent.

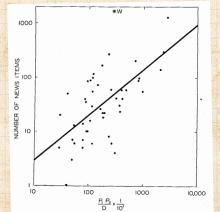


Fig. 9-10. Number of different news items in *The Chicago Tribune* (W is the dateline of Washington, D. C.).

PoCS | @pocsvox

Data from our
man Zipf

Zipf in brief

Zipfian empirics
Yet more Zipfian







- \blacktriangleright # obituaries in the New York Times for locations with population P_2 .
- \blacktriangleright D = distance, P_1 = New York's population
- ► Solid line = +1 exponent.

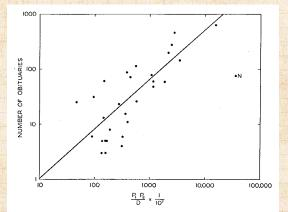


Fig. 9-11. Number of obituaries in *The New York Times* (N represents Newark, New Jersey).

PoCS | @pocsvox

Data from our
man Zipf

Zipf in brief

Zipfian empirics
Yet more Zipfian







- Movement of stuff between cities
- ▶ D = distance, P_1 and P_2 = city populations.
- ► Solid line = +1 exponent.

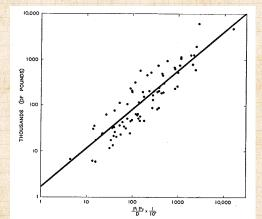


Fig. 9-14. Railway express. The movement by weight (less carload lots) between 13 arbitrary cities in the U. S. A., May 1939.

PoCS | @pocsvox

Data from our
man Zipf

Zipf in brief

Zipfian empirics
Yet more Zipfian







- Length of trip versus frequency of trip.
- ▶ Solid line = -1/2 exponent corresponds to $\gamma = 2$.

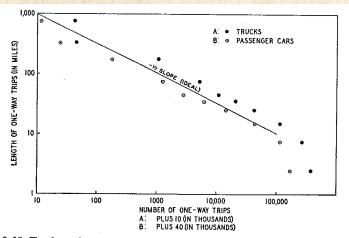


Fig. 9-19. Trucks and passenger cars: the number of one-way trips of like length.

PoCS | @pocsvox

Data from our
man Zipf

Zipf in brief

Zipfian empirics
Yet more Zipfian







- The probability of marriage?
- $ightharpoonup \gamma = 1?$

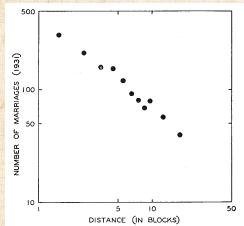


Fig. 9-22. Number of marriage licenses issued to 5,000 pairs of applicants living within Philadelphia in 1931 and separated by varying distances (the data of J. H. S. Bossard).

PoCS | @pocsvox

Data from our man Zipf

Zipf in brief

Zipfian empirics
Yet more Zipfian







Comment #60 in Math and the City by Strogatz, NYT:

60. May 20, 2009 9:26 am

Link

George Kingsley Zipf was my teacher at Harvard...He had given a class project where we were to see if Chemical Companies when ranked by the number of different chemicles they produced, followed his Law of Least Effort. I missed turning in my assignment due to the accidental death of my father....When I returned from the funeral I was given a message to call Dr. Zipf immediately. I did and when I explained why I was late turning in the data. He said, "Well, your father's gone and I (Zipf) have no pipeline to God. I expect the data will be on my desk tomorrow morning!".....My mother, sister and extended family spread huge books of trade magazines on the kitchen and dining room tables and furiously went to work....We worked until late in the night and finished the project..... I drove to Harvard the next morning and angrily gave the hundreds of 'three by five cards' to Zipf. All he said was, "Thank you." Years later, I wondered whether his'meaness' had really been his way of helping me and my family to take our minds of our grief that day and concentrate on finishing my assignment. In my youth I thought not, but now as I approach 80, I like to think his seemingly hurtful attitude was really an act of kindness,,,,,

- Jim Terry

TABLE 2-2

The Number-Frequency Relationship, $N\left(f^2-\frac{1}{4}\right)=C$, of (I) some Arbitrary Lower Frequencies of (II) Joyce's Ulysses and (III) four Latin plays of Plautus.

1	Calculated N(f ² - 1/4)					
Frequency (f)	II Ulysses	III Plautus				
1	12,324	4,075				
2	15,410	4,490				
3	19,193	4,280				
4	20,239	4,750				
5	22,424	3,985				
6	22,773	4,504				
7	23,546	4,241				
8	23,651	4,399				
9	24,063	4,366				
10	22,145	4,289				
15	21,576	2,922				
20	27,844	5,996				
30	18,000	3,600				
40	25,600	4,800				
50	22,500	5,000				

PoCS | @pocsvox

Data from our man Zipf

Zipf in brief

Zipfian empirics

Yet more Zipfian **Empirics**







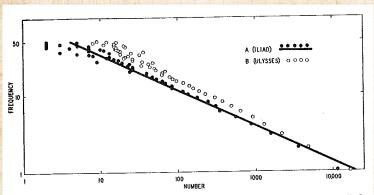


Fig. 2-3. The number-frequency relationship of words. (A) Homer's *Iliad;* (B) James Joyce's *Ulysses*.

PoCS | @pocsvox

Data from our
man Zipf

Zipf in brief

Zipfian empirics
Yet more Zipfian

Empirics
References





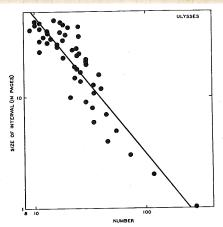


Fig. 2-4. The interval-frequency relationship. The number of different intervals of like size (in pages) between the repetitions of words occurring five times in Joyce's *Ulysses*.

PoCS | @pocsvox

Data from our man Zipf

Zipf in brief
Zipfian empirics

Yet more Zipfian Empirics







TABLE 2-3

Calculated values of negative slopes, errors, and Y-intercepts of the number, N, of interval sizes, I_{ρ} between the repetition of words in 14 frequencyclasses, f, as fitted to the equation aX + Y = C where $X = \log N$ and Y = $\log I_p$, and where I_f has integral values from 1 through 21 inclusive.

I No. of Analysis	II Frequency of Occur. (f)	III No. of Different Words of like f	Slope of Best Line of Y's (negative) (Y = log I _f)	V Error (root-mean- square)	VI Y-intercept (antilog thereof)
1	5	906	1.21	.151	716
2	6	637	1.20	.169	666
3	10	222	1.27	.106	677
4	12	155	1.24	.111	491
5	15	96	1.15	.096	328
6	16	86	.96	.124	153
7	17	79	1.22	.174	422
8	18	62	1.20	.120	264
9	19	63	1.21	.148	350
10	20	69	1.29	.124	944
11	21	52	1.05	.138	212
12	22	50	1.10	.117	264
13	23	44	1.24	.113	352
14F	24	34	1.01	.158	136
15Z	24	34	1.05	.147	153

PoCS | @pocsvox

Data from our man Zipf

Zipf in brief Zipfian empirics

Yet more Zipfian **Empirics**







TABLE 2-4

The dispersion of single-page intervals between the f-1 repetitions of all words that occur with ten arbitrarily selected frequencies of occurrence, f, in Joyce's Ulysses (Hanley's Index).

The First 12 Intervals between Repetitions

No. of	,	f - 1	1	Inter	vals b	etwee	n Re	petiti	ons is	Orc	ler of	Арре	aran	De .
Sample		·	1	2	3	4	5	6	7	8	9	10	11	12
1	6	5	62	55	62	58	52							1
2	12	11	7	19	15	16	9	12	18	16	1 12	15	14	
3	16	15	6	10	10	13	18	11	16	111	11	9	11	9
4	17	16	4	3	5	6	4	8	5	10	11	9	14	5
5	18	17	9	11	6	5	6	1 7	1 7	6	9	6	2	1 6
6	19	18	3	8	5	11	5	6	13	9	6	5	6	8
7	21	20	3	4	10	5	8	9	3	10	8	11	1 7	7
8	22	21	7	5	8	12	Š.	ó	5	9	6	7	5	ĺá
9	23	22	3	5	6	4	8	4	3	2	7	3	4	l å
10	24	23	3	5	2	1	3	3	3	3	4	5	2	3

The Intervals from 13 through 23

No. of	,	f-1	1	nterv	ds bei	ween	Repe	itions	in O	der o	f Арр	earan	ce
Sample	Ľ		13	14	15	16	17	18	19	20	21	22	23
3 4 5 6 7 8 9	16 17 18 19 21 22 23 24	15 16 17 18 20 21 22 23	6 8 5 2 6 6 5 7	8 6 7 6 6 7 3	12 7 6 10 2 7 3	8 5 5 1 10 6 2	4 7 7 7 2 0	4 8 10 7	4 9 2 2	2 5 3 2	2 1 2	3 8	2

PoCS | @pocsvox

Data from our man Zipf

Zipf in brief

Zipfian empirics

Yet more Zipfian Empirics







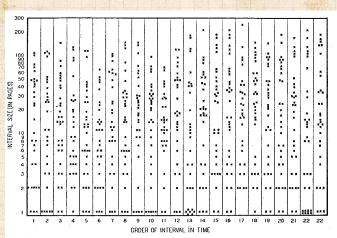


Fig. 2-5. The distribution of intervals between repetitions among the words occurring twenty-four times in James Joyce's *Ulysses*.

PoCS | @pocsvox

Data from our
man Zipf

Zipf in brief
Zipfian empirics

Yet more Zipfian Empirics





TABLE 3-1

The Frequencies and Average Lengths of Words (A) in terms of the number of phonemes, and (B) in terms of the number of syllables in (A) American newspaper English and in (B) the Latin of Plautus.

(A) AMERICAN NEWSPAPER ENGLISH

(B) LATIN OF PLAUTUS

		` (According to R	. C. Eldridge)								
	Number of Occur- rences	Number of Words	Average Number of Phonemes	Number of Occur- rences	Number of Words	Average Number of Phonemes	Number of Occur- rences	Number of Words	Average Number of Syllables	Number of Occur- rences	Number of Words	Average Number of Syllables
64	1 2 3 4 4 5 6 7 8 9 10 11 12 12 13 14 15 16 17 18 19 20 21 22 23 24 25 26 27 28 29 30	2976 1079 516 204 212 151 105 84 45 45 40 27 25 28 26 17 11 11 16 13 11 11 16 18 16 17 18 18 18 18 18 18 18 18 18 18 18 18 18	(6.655) (6.155) (6.015) (6.081) (5.589) (5.766) (5.766) (5.766) (5.766) (6.374) (5.377) (4.825) (6.450) (6.500) (6.500) (6.500) (6.500) (6.100	31 32 33 34 35 36 97 99 40 41 42 43 44 44 45 46 47 48 49 50 51 51 55 55 56 58 60 61 61 61 61 61 61 61 61 61 61 61 61 61	64625322417114122513331311122171	(3.903)	1 2 3 4 4 5 5 6 6 7 8 9 10 0 111 12 13 14 14 15 16 17 17 18 19 19 20 21 22 3 22 42 5 2 2 5 2 2 7 2 8 2 9 3 0 0	5429 1198 492 299 299 161 126 69 54 43 44 36 33 31 13 25 21 21 21 21 21 21 21 21 21 24 4 3	(3.23) (2.22) (2.77) (2.65) (2.63) (2.63) (2.34) (2.35) (2.32) (2.35) (2.32) (2.35) (2.32) (2.35) (2.32) (2.30) (2	31 32 33 34 35 37 37 37 37 39 40 41 44 44 44 46 47 48 49 50 51 55 56 56 56 56 56 57 57 57 57 57 57 57 57 57 57 57 57 57	8 3 4 6 6 3 5 7 2 2 4 3 3 3 4 1 1 1 1 1 2 2 2 4 1 1 1 2 2 1 1 3 3 1 7 1 8,437	(1.70)

PoCS | @pocsvox

Data from our man Zipf

Zipf in brief

Zipfian empirics

Yet more Zipfian **Empirics**







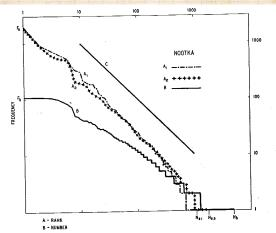


Fig. 3-1. Nootka. The rank-frequency distribution of (A1) "varimorphs," (A2) morphemes, and (B) holophrases.

PoCS | @pocsvox

Data from our man Zipf

Zipf in brief Zipfian empirics

Yet more Zipfian **Empirics**







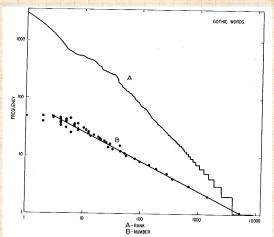


Fig. 3-7. Gothic words. (A) Rank-frequency distribution; (B) number-frequency distribution.

PoCS | @pocsvox

Data from our man Zipf

Zipf in brief Zipfian empirics

Yet more Zipfian **Empirics**







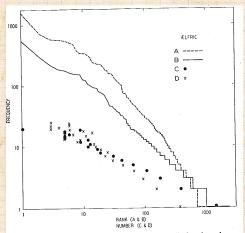


Fig. 3-8. Aelfric's Old English. (A) Rank-frequency distribution of morphemes; (B) rank-frequency distribution of words; (C) number-frequency distribution of morphemes; (D) number-frequency distribution of words.

PoCS | @pocsvox

Data from our man Zipf

Zipf in brief Zipfian empirics

Yet more Zipfian Empirics







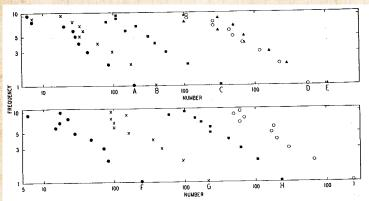


Fig. 3-9. English and German morphemes. The number-frequency distributions of nine different authors.

PoCS | @pocsvox

Data from our
man Zipf

Zipf in brief Zipfian empirics

Yet more Zipfian Empirics







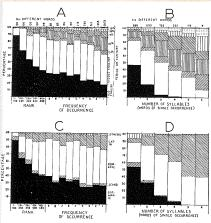


Fig. 3-10. Cultural-chronological strata in English (Eldridge analysis), (A) Chronological strata in words of all occurrences; (B) chronological strata in all words occurring once, according to size in syllables; (C) cultural strata in words of all occurrences; (D) cultural strata in all words occurring once, according to syllables.

PoCS | @pocsvox

Data from our man Zipf

Zipf in brief

Zipfian empirics

Yet more Zipfian Empirics







Zipfian empirics (p. 176):

Article length in the Encylopedia Brittanica

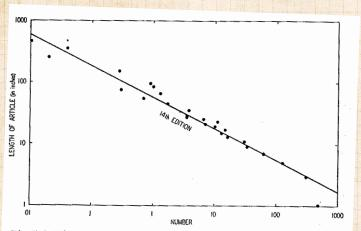


Fig. 5-2. The number of different articles of like length in samples of the 14th edition of the Encyclopaedia Britannica. Lengths in inches.

PoCS | @pocsvox

Data from our
man Zipf

Zipf in brief Zipfian empirics

Yet more Zipfian Empirics







TABLE 6-1

The X Number of Different Genera of Like Y Number of Different Species of the Flora of Ceylon (After J. C. Willis).

573	1
176	2
85	3
49	4
36	5
20	6
etc.	

PoCS | @pocsvox

Data from our
man Zipf

Zipf in brief

Zipfian empirics

Yet more Zipfian Empirics







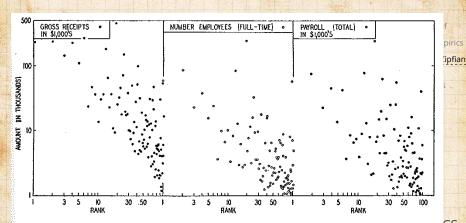


Fig. 9-9. Gross receipts, number of full-time employees, and total payroll of service establishments in the U. S. A. in 1939 when the service establishments are ranked in the order of their decreasing number of members as in Fig. 9-4 supra.



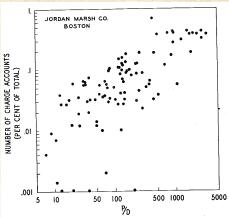


Fig. 9-13. Charge accounts of Jordan Marsh Co., Boston, in 96 cities and towns in Massachusetts, New Hampshire, and Maine, with their percentages of total charge accounts plotted against the communities values of P/D.

PoCS | @pocsvox

Data from our
man Zipf

Zipf in brief
Zipfian empirics

Yet more Zipfian Empirics







species per genera:

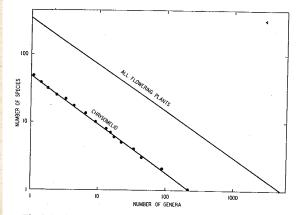


Fig. 6-1. The number of different genera of like number of different species for all flowering plants and for Chrysomelid beetles (from the J. C. Willis data, after reversing the co-ordinates).

 $ightharpoonup \alpha = 1$ corresponds to $\gamma = 1 + 1/\alpha = 2$.

PoCS | @pocsvox

Data from our man Zipf

Zipf in brief

Zipfian empirics Yet more Zipfian

Empirics References





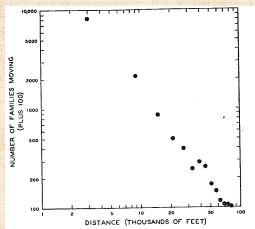


Fig. 9-23. Number of families (plus 100) moving varying distances within or between separated areas in Cleveland during 1933-1935 (adapted from the data of S. A. Stouffer).

PoCS | @pocsvox

Data from our
man Zipf

Zipf in brief
Zipfian empirics

Yet more Zipfian Empirics







References I

PoCS | @pocsvox

Data from our
man Zipf

[1] R. Ferrer-i Cancho and R. V. Solé. Least effort and the origins of scaling in human language. Proc. Natl. Acad. Sci, 100:788–791, 2003. pdf Zipf in brief
Zipfian empirics
Yet more Zipfian

References

[2] G. K. Zipf.

Human Behaviour and the Principle of Least-Effort.

Addison-Wesley, Cambridge, MA, 1949.





